ROWLAND WATER DISTRICT

3021 Fullerton Road Rowland Heights, CA 91748 (562) 697-1726

RWD BOARD VISION









Our Mission:

"Bound by our core values -- Accountability, Communication and Teamwork -- we are committed to providing the highest level of service to our customers – DEDICATED-RELIABLE-OUTSTANDING-PROFESSIONAL SERVICE"

> **Board of Directors Regular Meeting September 11, 2018** 6:00 p.m.



AGENDA

Regular Meeting of the Board of Directors September 11, 2018 6:00 PM

CALL TO ORDER

PLEDGE OF ALLEGIANCE

ROLL CALL OF DIRECTORS

Szu Pei Lu-Yang, President Robert W. Lewis, Vice President Anthony J. Lima John Bellah Teresa P. Rios

ADDITION(S) TO THE AGENDA

PUBLIC COMMENT ON NON-AGENDA ITEMS

Any member of the public wishing to address the Board of Directors regarding items not on the Agenda within the subject matter jurisdiction of the Board should do so at this time. With respect to items on the agenda, the Board will receive public comments at the time the item is opened for discussion, prior to any vote or other Board action. A three-minute time limit on remarks is requested.

Any person may make a request for a disability-related modification or accommodation needed for that person to be able to participate in the public meeting by telephoning Rose Perea, Secretary to the Board at (562) 697-1726, or writing to Rowland Water District, at 3021 Fullerton Road, Rowland Heights, CA 91748. Requests must specify the nature of the disability and the type of accommodation requested. A telephone number or other contact information should be included, so that District staff may discuss appropriate arrangements. Anyone requesting a disability-related accommodation should make the request with adequate time prior to the meeting in order for the District to provide the requested accommodation.

Any member of the public wishing to participate in the meeting, who requires a translator to understand or communicate in English, should arrange to bring a translator with them to the meeting.

Materials related to an item on this Agenda submitted after distribution of the Agenda packet are available for public review at the District office, located at 3021 Fullerton Road, Rowland Heights, CA 91748.

Tab 1 CONSENT CALENDAR

All items under the Consent Calendar are considered to be routine matters, status reports, or documents covering previous Board instruction. The items listed on the Consent Calendar will be enacted by one motion, unless separate discussion is requested.

- 1.1 Approval of the Minutes of Regular Board Meeting held on August 14, 2018
 Recommendation: The Board of Directors approve the Minutes as presented.
- 1.2 Approval of the Minutes of Special Board Meeting held on August 28, 2018
 Recommendation: The Board of Directors approve the Minutes as presented.
- 1.3 Demands on General Fund Account for July 2018

 Recommendation: The Board of Directors approve the demands on the general fund account as presented.
- **1.4 Investment Report for July 2018**Recommendation: The Board of Directors approve the Investment Report as presented.
- 1.5 Water Purchases for July 2018 For information purposes only.

Next Regular Board Meeting:

October 9, 2018, 6:00 p.m.

Tab 2 ACTION ITEMS

This portion of the Agenda is for items where staff presentations and Board discussions are needed prior to formal Board action.

2.1 Review and Approve Directors' Meeting Reimbursements for August 2018

Recommendation: The Board of Directors approve the Meeting Reimbursements as presented.

2.2 Review and Approve Hours of Work, Overtime and Compensatory Time Policy

Recommendation: The Board of Directors approve the Policy as presented.

2.3 Consider Sponsorship of the Youth Science Center at Wedgeworth Elementary in the amount of \$2,600.00

Recommendation: The Board of Directors approve the sponsorship in the amount of \$2,600.00

- 2.4 Public Relations (Rose Perea)
 - Communications Outreach (CV Strategies)
 - Education Update

For information purposes only.

- 2.5 Discussion of Upcoming Conferences, Workshops, or Events (Including Items that May Have Arisen after the Posting of the Agenda)
 - None

Intentionally left blank.

Tab 3 LEGISLATIVE INFORMATION

3.1 Updates on Legislative Issues *Intentionally left blank.*

Tab 4 REVIEW OF CORRESPONDENCE

 Thank You Letter from Superintendent, Rowland Unified School District, for the EduBucks received by Blandford Elementary in the amount of \$700.00.

For information purposes only.

There are no tabs for the remainder of the meeting.

Tab 5 COMMITTEE REPORTS

- 5.1 Three Valleys Municipal Water District (Directors Lu-Yang/Lima
- 5.2 Joint Powers Insurance Authority (Director Lewis/Mr. Coleman)
- 5.3 Association of California Water Agencies (Directors Lewis/Bellah)
- 5.4 Puente Basin Water Agency (Directors Lima/Lewis)
- 5.5 Project Ad-Hoc Committee (Directors Lima/Lu-Yang)
- 5.6 Regional Chamber of Commerce-Government Affairs Committee (Directors Lewis/Bellah)
- 5.7 PWR Joint Water Line Commission (Directors Lima/Rios)
- 5.8 Sheriff's Community Advisory Council (Directors Lu-Yang/Rios)
- **5.9 Rowland Heights Community Coordinating Council** (Directors Lu-Yang/Bellah)

Tab 6 OTHER REPORTS, INFORMATION ITEMS AND COMMENTS

- **6.1** Finance Report (Mr. Henry)
- **6.2** Operations Report (Mr. Warren)
- **6.3** Personnel Report (Mr. Coleman)

Tab 7 ATTORNEY'S REPORT (Mr. Joseph Byrne)

Tab 8 CLOSED SESSION

- a. CONFERENCE WITH LEGAL COUNSEL—
 Existing Litigation Paragraph (1) of subdivision (d) of Section 54956.9
 Name of Case: Rowland Water District vs. La Habra Heights County Water District Case No. KC070088
- b. Personnel; Public Employee Performance Evaluation; Cross Connection Control Specialist, Pursuant to Government Code Section 54957

Directors' and General Manager's Comments

Future Agenda Items

Late Business

No action shall be taken on any items not appearing on the posted agenda, except upon a determination by a majority of the Board that an emergency situation exists, or that the need to take action arose after the posting of the agenda.

ADJOURNMENT

President SZU PEI LU-YANG, Presiding



Minutes of the Regular Meeting of the Board of Directors of the Rowland Water District August 14, 2018 - 6:00 p.m. Location: District Office

PLEDGE OF ALLEGIANCE

ROLL CALL OF DIRECTORS

President Szu Pei Lu-Yang Vice President Robert W. Lewis Director Anthony J. Lima Director John Bellah Director Teresa P. Rios

ABSENT:

None

OTHERS PRESENT:

Joseph P. Byrne, Legal Counsel, Best Best & Krieger Erin La Combe Gilhuly, CV Strategies Tara Bravo, CV Strategies Matt Litchfield, Three Valleys Municipal Water District Joe Ruzicka, Three Valleys Municipal Water District Kirk Howie, Three Valleys Municipal Water District David and Teri Malkin, Residents

ROWLAND WATER DISTRICT STAFF

Tom Coleman, General Manager Rose Perea, Director of Administrative Services Dave Warren, Director of Operations Sean Henry, Finance Officer

ADDITION(S) TO THE AGENDA

None.

PUBLIC COMMENT ON NON-AGENDA ITEMS

Mr. David Malkin, resident, thanked General Manager, Tom Coleman, for making the presentation at the Rowland Heights Community Coordinating Council on August 13, 2018. He commended him on the information provided and advised that it was very well received by those in attendance.

Tab 1 - CONSENT CALENDAR

Upon motion by Director Bellah, seconded by Director Lima, the Consent Calendar was unanimously approved.

Ayes:

Directors Lu-Yang, Lewis, Lima, Bellah and Rios

Noes:

None None

Abstain: Absent:

None

The approval of the Consent Calendar included:

1.1

Approval of the Minutes of Regular Board Meeting Held on July 10, 2018

1.2

Approval of the Minutes of Special Board Meeting Held on July 24, 2018

1.3

Demands on General Fund Account for June 2018

1.4

Investment Report for June 2018

1.5

Water Purchases for June 2018

Next Special Board Meeting Next Regular Board Meeting August 28, 2018, 6:00 p.m. September 11, 2018, 6:00 p.m.

Tab 2 - ACTION ITEMS

2.1

Review and Approve Directors' Meeting Reimbursements for July 2018

Upon motion by Director Lima, seconded by Director Lewis, the Directors' Meeting Reimbursement Report was unanimously approved.

Ayes:

Directors Lu-Yang, Lewis, Lima, Bellah and Rios

Noes:

None None

Absent:

Abstain:

None

2.2

Discuss RCS Building Dedication in Honor of Marcos Aspeitia

After discussion by the Board, a motion was made by Director Lima, seconded by Director Rios, to approve the dedication of the RCS Building as recommended. The motion was unanimously approved.

Ayes:

Directors Lu-Yang, Lewis, Lima, Bellah and Rios

Noes: Abstain:

None

Absent:

None None

2.3

White Nelson Diehl Evans LLP - Audit Information

- Planning Letter
- Engagement Letter
- Engagement Letter, State Controller

This item was provided for informational purposes only.

2.4

Public Relations (Rose Perea)

Mrs. Perea reported that CV Strategies is working with Brittnie to update the Classroom Activities and Presentations handout. Brittnie has contacted the Girl Scouts and Boy Scouts to create a "Water Conservation" patch that they can earn. She is working with them on what will be required of them in order to earn the patch. The organization came up with a colorful rendering of the patch and they have been ordered. This is the first time the District has had the opportunity to work with the organization. CV Strategies is working on the slider for the website. CV Strategies also completed the Customer Survey questions and it is on the website with copies in the District lobby for customers who come in to the office to pay their bills. There is also a message included on the customer bills encouraging them to complete the survey in order to be entered in a raffle to win an irrigation controller. We have received approximately 68 completed surveys – 24 on line and approximately 42 in person since starting on August 1. Brittnie created "survey monkey" which includes the answers completed on line which can then be imported on to a matrix of the survey answers completed both on line and in person. We are planning to provide a summary to the Board for review. The District attended the "National Night Out" event on Tuesday, August 7, 2018. The event was held at Carolyn Rosas Park and was very well attended. Approximately 200 attended the event and all of the conservation materials were given away.

Communications Outreach (CV Strategies)

Erin La Combe Gilhuly, CV Strategies, advised that all items for the Buckboard Days Parade have been completed and delivered. CV Strategies is working on an in depth customer survey which will consist of one-on-one interviews with customers, as well as telephone surveys. Ms. Gilhuly advised the Board that the August 28, 2018 Special Board meeting will be a strategic planning workshop. Press Releases will be prepared in connection with the Conservation Ordinance, the RCS Building dedication and the Girl Scout/Boy Scout Water Patch program.

Education Update

No comments.

2.5

Discussion of Upcoming Conferences, Workshops, or Events (Including Items that May Have Arisen after the Posting of the Agenda)

• CSDA Annual Conference, September 24-27, 2018, Indian Wells, CA
After discussion and upon motion by Director Lima, seconded by Director Rios, the
Board approved Director Lewis' and Director Bellah's attendance at the CSDA Annual
Conference and authorized the payment of *per diem compensation*. Staff was asked to
make reservations for Directors Lewis and Bellah.

Tab 3 LEGISLATIVE INFORMATION

3.1

Updates on Legislative Issues

General Manager, Tom Coleman, advised the Board that the Water Tax is once again being proposed as a "voluntary remittance". A simple majority in both houses is required in order for the Bill to pass and the Governor will sign the Bill.

Tab 4 REVIEW OF CORRESPONDENCE

None.

Tab 5 COMMITTEE REPORTS

5.1

Three Valleys Municipal Water District

There were no meetings held during the months of July and August. The next regular meeting is scheduled for September 5, 2018.

5.2

Joint Powers Insurance Authority

Nothing to report.

5.3

Association of California Water Agencies

Nothing to report.

5.4

Puente Basin Water Agency

Director Lima reported on the meeting held on August 9, 2018. He advised that the audit communications letter was discussed and the Commissioners approved the modifications made to the Agency's Conflict of Interest Code to be submitted to the Board of Supervisors on October 1, 2018. The Budget was ratified by both Walnut Valley Water District and Rowland Water District. The Agency adopted Resolution No. 08-18-012 Authorizing the Application for Funding from WRD's Well Construction and Rehabilitation Loan Program. The Agreement with Woodard & Curran for engineering services during construction of the Six Basins Groundwater Project-Phase 1B was approved. The Pathfinder Road 20-inch water main installation is moving forward and the Cal Domestic project has continued to provide water during the summer months.

5.5

Project Ad-Hoc Committee

Nothing to report.

5.6

Regional Chamber of Commerce-Government Affairs Committee

The next meeting of the Government Affairs Committee will be held on August 20, 2018.

5.7

PWR Joint Water Line Commission

Director Lima advised that there were no scheduled meetings during the months of July and August.

5.8

Sheriff's Community Advisory Council

Nothing to report.

5.9

Rowland Heights Community Coordinating Council

Mr. Coleman gave a presentation on the water tax, the Delta Fix and other water-related legislation. Director Lu-Yang reported on her attendance at the August 13, 2018 meeting and commended General Manager, Tom Coleman, on a very informative presentation. Director Bellah advised that the California Highway Patrol reported that over 2,000 citations were issued for texting while driving and that many more warnings than citations for miscellaneous infractions were issued during the previous month.

Tab 6 OTHER REPORTS, INFORMATION ITEMS AND COMMENTS

6.1

Finance Report

Finance officer, Sean Henry, made a power point presentation displaying the monthly revenue comparisons and advised that potable sales during the month of June were less than last year during the same period. Reserves at the end of June increased this year compared to last year.

6.2

Operations Report

Director of Operations, Dave Warren, provided an update on the Native Pipeline Project (Native Avenue to Pathfinder Road) and advised that it has been completed. The Sentous vault which brings Joint Line water in to our system is two-thirds complete. Phase 1 of the mainline project replacement on Valley Boulevard between Azusa and Hambledon is starting. The engineering has been completed, the contract has been awarded to W. A. Rasic Construction and the permit has been applied for.

6.3

Personnel Report

Mr. Coleman advised that a General Services Worker has been hired and he is doing a good job. Jonathan Vasquez, Maintenance I worker, has taken a position with Irvine Ranch Water District; his last day was August 10, 2018. The District is currently recruiting for a Maintenance II position.

Tab 7 ATTORNEY'S REPORT

Nothing to report.

Tab 8 CLOSED SESSION

Legal Counsel, Joe Byrne, adjourned the meeting to closed session at 6:44 p.m. and announced that the purpose of the closed session, and the provisions of the Brown Act authorizing the closed session were listed in the agenda.

a. CONFERENCE WITH LEGAL COUNSEL—EXISTING LITIGATION
Paragraph (1) of subdivision (d) of Section 54956.9: Name of Case: Rowland Water
District vs. La Habra Heights County Water District, Case No. KC070088

b. Personnel; Public Employee Performance Evaluation; Cross Connection Control Specialist, Pursuant to Government Code Section 54957

The closed session was adjourned and the Board resumed the meeting in open session at 7:10 p.m.

Upon returning to open session, Legal Counsel reported that the Board took no reportable action in connection with these matters.

Directors' and General Manager's Comments

General Manager, Tom Coleman, discussed compensatory time conversion and payout at retirement or resignation. This matter will be brought back to the Board at a later date. Director Bellah discussed the election process.

Future Agenda Items

• Discuss changing the date of the September 25, 2018 Special Board meeting.

Late Business

None.

A motion was made by Director Lima seconded by Director Rios, and unanimously carried to adjourn the meeting. The meeting was adjourned at 7:31 p.m.

	Attest:
SZU PEI LU-YANG	TOM COLEMAN
Board President	Board Secretary



Minutes of the Special Meeting of the Board of Directors of the Rowland Water District

August 28, 2018 – 6:00 p.m. Location: District Office

PLEDGE OF ALLEGIANCE

ROLL CALL OF DIRECTORS

President Szu Pei Lu-Yang Vice President Robert W. Lewis Director Anthony J. Lima Director John Bellah Director Teresa P. Rios

ABSENT:

None.

OTHERS PRESENT:

Erin La Combe Gilhuly, CV Strategies Denise Jackman, Resident

ROWLAND WATER DISTRICT STAFF:

Tom Coleman, General Manager Dave Warren, Director of Operations Rose Perea, Director of Administrative Services Sean Henry, Finance Officer

ADDITION(S) TO THE AGENDA

None.

PUBLIC COMMENT ON NON-AGENDA ITEMS

COMMENTS:

None.

Tab 1 ACTION ITEMS

1.1

Strategic Planning Workshop

Overview and comments were provided by Erin LaCombe Gilhuly, CV Strategies.

Members of the Board of Directors discussed, at length, the working draft of the District Strategic Plan. Included in the discussion were the District's accomplishments since the adoption of the Strategic Plan in 2015 and it was noted that the goals set forth in that Plan were successfully implemented and achieved.

The Board was advised that a second draft of the Strategic Plan incorporating the items discussed would be brought back to the Board for further discussion at a future workshop.

1.2

Discuss Compensatory Time Conversion and Payout at time of Retirement or Resignation General Manager, Tom Coleman, reviewed the District's current "Compensatory Time Policy". He provided information on the compensatory time policy for neighboring districts and requested that the Board consider increasing the hours that an employee may accrue in lieu of overtime and authorize a cash payout at the time of retirement or resignation. He also provided information contained in the Fair Labor Standards Act (FLSA). After an extensive discussion, it was the consensus of the Board that a District policy be drafted incorporating the provisions discussed and be brought back to the Board for approval at a future meeting.

1.3 CLOSED SESSION

- a. CONFERENCE WITH LEGAL COUNSEL—EXISTING LITIGATION
 Paragraph (1) of subdivision (d) of Section 54956.9: Name of Case: Rowland Water
 District vs. La Habra Heights County Water District, Case No. KC070088
- b. Personnel; Public Employee Performance Evaluation; Cross Connection Control Specialist, Pursuant to Government Code Section 54957

Closed Session was not required.

Directors' and General Manager's Comments None.

Future Agenda Items

• Prepare Compensatory Time Off Policy for Board Approval

Next Regular Board Meeting	September 11, 2018, 6:00 p.m.
A motion was made by Director Lima, seconded adjourn the meeting. The meeting was adjourned	· ·
	Attest:
SZU PEI LU-YANG	TOM COLEMAN
Board President	Board Secretary

Late Business

None.

ROWLAND WATER DISTRICT

Check Register - GL DETAILW/DESCRIPTION Check Issue Dates: 7/1/2018 - 7/31/2018

Page: 1 Aug 01, 2018 03:54PM

Report Criteria:

Rep	oort type: GL	detail				
GL Period	Check Issue Date	Check Number	Vendor Number	Payee	Description	Check Amount
24495 07/18	07/10/2018	24495	403	CASELLE INC	CONTRACT SUPPORT CHARGES	1,884.00-
Te	otal 24495:					1,884.00-
24674 07/18	07/02/2018	24674	1050	ACWA JOINT POWERS INSURANCE A	UNDERGROUND STORAGE LIABILITY	1,387.00
Te	otal 24674:					1,387.00
24675 07/18 07/18 07/18	07/02/2018 07/02/2018 07/02/2018	24675 24675 24675	62622	AKM CONSULTING ENGINEERS AKM CONSULTING ENGINEERS AKM CONSULTING ENGINEERS	DESIGN OF RETAINING WALL ULTIMATE FUTURE 3 SYSTEM ENGINEERING SUPPORT SERVICES	8,100.00 2,565.00 3,025.00
To	otal 24675:					13,690.00
24676 07/18	07/02/2018	24676	62704	ALEXANDRO ZARAGOZA	TOTAL EXPENSES-BOOT ALLOWANCE	241.86
To	otal 24676:					241.86
24677 07/18	07/02/2018	24677	62121	ANDREW J ANTUNEZ	TOTAL EXPENSES-ACE CONFERENCE	260.37
Te	otal 24677:					260.37
24678 07/18	07/02/2018	24678	62539	BRKICH CONSTRUCTION	VALVE REPLACEMENTS	46,606.20
Te	otal 24678:					46,606.20
24679 07/18	07/02/2018	24679	15	DAVE SHUBIN	TOTAL EXPENSES-ACE CONFERENCE	201.86
Te	otal 24679:					201.86
24680 07/18	07/02/2018	24680	62702	DIRECT CONNECTION MAILING	MAILING SERVICE	540.87
To	otal 24680:					540.87
24681 07/18	07/02/2018	24681	24	ERIC S HALL	TOTAL EXPENSES-ACE CONFERENCE	120.61
To	otal 24681:					120.61
24682 07/18	07/02/2018	24682	62526	HARRINGTON INDUSTRIAL PLASTICS	SUPPLIES FOR RES	1,570.83
To	otal 24682:					1,570.83
24683 07/18	07/02/2018	24683	27211	HILL BROS CHEMICAL CO	CHEMICAL FOR PBWA	794.00

				-	ETAILW/DESCRIPTION 7/1/2018 - 7/31/2018	Aug 01, 2018 03:54F
GL Period	Check Issue Date	Check Number	Vendor Number	Payee	Description	Check Amount
T	otal 24683:					794.00
2 4684 07/18	07/02/2018	24684	244	INFOSEND INC	BILLING SERVICE	1,635.95
T	otal 24684:					1,635.95
2 4685 07/18	07/02/2018	24685	3300	LAGERLOF SENECAL ET AL	PWAG EMERGENCY PREPAREDNESS	1,655.25
T	otal 24685:					1,655.25
4 686 07/18	07/02/2018	24686	62691	LYONS CONSTRUCTION	CANOPY ADDITION	19,000.00
T	otal 24686;					19,000.00
2 4687 07/18	07/02/2018	24687	62653	OMAR REAL	TOTAL EXPENSES-BOOT ALLOWANCE	377.83
	otal 24687:	24007	02000	OWARTEL	TOTAL EM EMOLO BOOT MAROTINATOL	377.83
24688						
07/18	07/02/2018	24688	62649	OPARC	PAINTING FIRE HYDRANTS	289.33
To	otal 24688:					289.33
2 4689 07/18	07/02/2018	24689	62448	PARS	GASBY 45 MANAGEMENT FEE	728.60
To	otal 24689:					728.60
4690						
07/18	07/02/2018	24690		PUENTE BASIN WATER AGENCY	ECOTECH JAN-MAY	1,187.50
07/18	07/02/2018	24690		PUENTE BASIN WATER AGENCY	LEGAL LASER MAY 2018	812.50 3,624.84
07/18	07/02/2018 07/02/2018	24690 24690		PUENTE BASIN WATER AGENCY PUENTE BASIN WATER AGENCY	CHECK STK 1818182	54.72
07/18 07/18	07/02/2018	24690		PUENTE BASIN WATER AGENCY	DOTY-LABOR	116,763.28
07/18	07/02/2018	24690		PUENTE BASIN WATER AGENCY	RMC INVOICE	2,937.10
	07/02/2018	24690	5000	PUENTE BASIN WATER AGENCY	UNITED-MATERIAL	164.25
07/18	07/02/2018	24690	5000	PUENTE BASIN WATER AGENCY	WWW-MATERIAL	3,691.19
	07/02/2018	24690	5000	PUENTE BASIN WATER AGENCY	INLAND WW-MATERIALS	117.71
To	otal 24690:					129,353.09
2 4691 07/18	07/02/2018	24691	5100	PUENTE READY MIX INC	CRUSH BASE	764.86
To	otal 24691:					764.86

Total 24692:

2,000.00

DOM	AND	WATED	DISTRICT
KOVYL	AND	VVAIER	DISTRICT

Check Register - GL DETAILW/DESCRIPTION

Page: 3 Aug 01, 2018 03:54PM

Check Issue Dates: 7/1/2018 - 7/31/2018 Description Check GL. Check Vendor Check Amount Number Number Payee Period Issue Date 24693 62062 ROBERT LEAMY MILEAGE REIMBURSEMENT 160.78 07/18 07/02/2018 24693 07/18 07/02/2018 24693 62062 ROBERT LEAMY TOTAL EXPENSES-BOOT ALLOWANCE 316.80 07/18 07/02/2018 24693 62062 ROBERT LEAMY TOTAL EXPENSES-ACE CONFERENCE 89,22 Total 24693: 566.80 24694 MILEAGE REIMBURSEMENT 27.25 07/18 07/02/2018 24694 62460 RYAN WHITE 24694 62460 RYAN WHITE TOTAL EXPENSES-BOOT ALLOWANCE 186,13 07/18 07/02/2018 NON REIMBURSABLE EXPENSE-BOOT ALLOWANC 24694 62460 RYAN WHITE 87.22-07/18 07/02/2018 126.16 Total 24694: 24695 **OFFICE SUPPLIES** 603.77 07/18 07/02/2018 24695 62481 STAPLES ADVANTAGE Total 24695: 603.77 24696 07/02/2018 **POSTAGE** 59.35 07/18 323 UPS 24696 59.35 Total 24696: 24697 62353 VERIZON CONFERENCE CALLS 51.74 07/18 07/02/2018 24697 51.74 Total 24697: 24698 07/18 07/10/2018 24698 1000 ACWA JPIA **EMPLOYEE HEALTH BENEFITS** 42,230.64 **EMPLOYEE VISION BENEFITS** 487.14 07/18 07/10/2018 24698 1000 ACWA JPIA **EMPLOYEE ASSISTANCE PROGRAM** 47.00 24698 1000 ACWA JPIA 07/18 07/10/2018 2,788.03 **EMPLOYEE DENTAL BENEFITS** 07/18 07/10/2018 24698 1000 ACWA JPIA 12,222.13 1000 ACWA JPIA RETIREES HEALTH BENEFITS 07/18 07/10/2018 24698 10,230.55 1000 ACWA JPIA **DIRECTORS HEALTH BENEFITS** 07/18 07/10/2018 24698 68,005.49 Total 24698: 24699 MILEAGE REIMBURSEMENT 57.77 24699 3375 ANTHONY J. LIMA 07/18 07/10/2018 57.77 Total 24699: 24700 62493 CADWAY INC (CAL DOMESTIC WATE 62,120.23 24700 07/18 07/10/2018 619.66 62493 CADWAY INC (CAL DOMESTIC WATE 24700 07/18 07/10/2018 62,739.89 Total 24700: 24701 CONTRACT SUPPORT CHARGES 1,884.00 07/18 07/10/2018 24701 403 CASELLE INC 1.884.00 Total 24701: 24702 715.84 62700 CITIZENS TRUST C/O CITIZEN BUSIN TRUSTEES FEES 24702 07/18 07/10/2018

DOM#		14/AT		NOT	DIOT
ROWI	ANI	WAI	EKI	JIST	RIC:

Page: 4 Aug 01, 2018 03:54PM

Description Check GI. Check Check Vendor Payee Amount Period Issue Date Number Number Total 24702: 715.84 24703 07/18 07/10/2018 24703 62705 COMP PHYSICAL EXAM-C HAYES 65.00 07/18 07/10/2018 24703 62705 COMP BH TEST-C HAYES 35.00 07/10/2018 24703 62705 COMP QUICK TEST-C HAYES 40.00 07/18 62705 COMP **PULMONARY FUNTION TEST-C HAYES** 35.00 07/18 07/10/2018 24703 LIFT TESTING-C HAYES 45.00 07/18 07/10/2018 24703 62705 COMP 220.00 Total 24703: 24704 LEADERSHIP SUMMIT-DAVE WARREN 475.00 62441 CUEMA 07/18 07/10/2018 24704 LEADERSHIP SUMMIT-SEAN HENRY 475.00 07/18 07/10/2018 24704 62441 CUEMA 475.00 LEADERSHIP SUMMIT-DUSTY MOISIO 07/18 07/10/2018 24704 62441 CUEMA Total 24704: 1,425.00 24705 CHEMICALS FOR RCS 236.71 07/10/2018 24705 62624 HASA INC 07/18 CHEMICALS FOR RCS 226.85 24705 62624 HASA INC 07/18 07/10/2018 246.57 CHEMICALS FOR WHITTIER BOOSTER 24705 62624 HASA INC 07/18 07/10/2018 CHEMICALS FOR RCS 352.25 07/10/2018 24705 62624 HASA INC 07/18 CHEMICALS FOR WHITTIER BOOSTER 380.42 62624 HASA INC 07/18 07/10/2018 24705 CHEMICALS FOR RCS 140.90 07/18 07/10/2018 24705 62624 HASA INC 1,583.70 Total 24705: 24706 07/18 07/10/2018 24706 379 HIGHROAD INFORMATION TECHNOL MONITOR & KEYBOARD-EXTRA OFFICE 492.75 379 HIGHROAD INFORMATION TECHNOL RWD MAILBAGGING SERVICE 200.00 07/18 07/10/2018 24706 379 HIGHROAD INFORMATION TECHNOL RWD STANDARD UCC LLS 280.00 07/18 07/10/2018 24706 972.75 Total 24706: 24707 CHEMICAL FOR RES 794.00 27211 HILL BROS CHEMICAL CO 07/18 07/10/2018 24707 794.00 Total 24707: 24708 MONTHLY JANITORIAL SERVICES 07/18 07/10/2018 24708 62066 JANITORIAL SYSTEMS 600,00 600.00 Total 24708: 24709 257 MCMASTER-CARR SUPPLY CO SUPPLIES FOR PUMPS 49.07 07/18 07/10/2018 24709 49.07 Total 24709: 24710 GASB 45 ACTURIAL AND CONSULTING SERVICE 12,450.00 62533 NICOLAY CONSULTING GROUP 24710 07/18 07/10/2018 12.450.00 Total 24710:

				Check Issue Dates:	Page: 5 Aug 01, 2018 03:54PM	
GL Period	Check Issue Date	Check Number	Vendor Number	Payee	Description	Check Amount
	07/10/2018 07/10/2018	24711 24711		PEP BOYS PEP BOYS	AUTO SUPPLIES STORE RETUNE-C14041083418	68.33 45.00-
То	otal 24711:					23.33
24712 07/18	07/10/2018	24712	62692	PONTON INDUSTRIES	CO2 GAS FLOW METER - SEE ATTACHED	6,001.31
То	otal 24712:					6,001.31
24713 07/18	07/10/2018	24713	5900	SOCALGAS	GAS UTILITY BILL	39.95
То	otal 24713:					39.95
24714 07/18	07/10/2018	24714	2180	SWRCB-DWOCP	D5 RENEWAL-ERIC HAL	105.00
To	otal 24714:					105.00
24715 07/18	07/10/2018	24715	62045	SZU-PEI LU-YANG	MILEAGE REIMBURSEMENT	50.14
To	otal 24715:					50.14
24716 07/18	07/10/2018	24716	323	UPS	POSTAGE	42.61
To	otal 24716:					42.61
24717 07/18	07/10/2018	24717	62665	VERIZON	SCADA ALARM MODEM	21.39
To	otal 24717:					21.39
24718 07/18	07/10/2018	24718	2900	VULCAN MATERIAL COMPANY	COLD MIX	1,537.72
To	otal 24718:					1,537.72
24719 07/18	07/10/2018	24719	7700	WALNUT VALLEY WATER DISTRICT	MATERIALS USED FOR PB18-0005 PHASE 1B	3,509.89
Tot	tal 24719:					3,509.89
24720 07/18	07/10/2018	24720	62202	WIN-911 SOFTWARE	ANNUAL RENEWAL OF SOFTWARE MAINT & SUPP	595.00
Tol	tal 24720:					595.00
24721 07/18	07/18/2018	24721	4600	AIRGAS USA LLC	TANK RENTAL	79.65
Tot	tal 24721:					79.65

ROWLAND WATER DISTRICT				Check Register - GL D Check Issue Dates	Page: 6 Aug 01, 2018 03:54PM	
GL Period	Check Issue Date	Check Number	Vendor Number	Payee	Description	Check Amount
24722 07/18	07/18/2018	24722	3850	ATHENS SERVICES (MODERN SVC)	TRASH SERVICE	312.06
Т	otal 24722:					312.06
24723 07/18 07/18	07/18/2018 07/18/2018	24723 24723		BRITTNIE VAN DE CAR BRITTNIE VAN DE CAR	MILEAGE REIMBURSEMENT TOTAL EXPENSES-DWR MEETING	6.00 201.09
T	otal 24723:					207.09
24724 07/18	07/18/2018	24724	62682	CAPIO	MEMBERSHIP RENEWAL	225.00
Т	otal 24724:					225.00
24725 07/18	07/18/2018	24725	403	CASELLE INC	CONTRACT SUPPORT CHARGES	1,884.00
T	otal 24725:					1,884.00
24726 07/18	07/18/2018	24726	6966	CINTAS CORPORATION LOC 693	UNIFORM RENTAL	3,322.32
Т	otal 24726:					3,322.32
24727 07/18	07/18/2018	24727	62309	CITY OF INDUSTRY CITY HALL	RECYCLED WATER SYSTEM	17,437.00
Te	otal 24727:					17,437.00
	07/18/2018 07/18/2018 07/18/2018 07/18/2018 07/18/2018	24728 24728 24728 24728 24728	62705 62705 62705	COMP COMP COMP COMP	PULMONARY FUNCTION TEST- P BACA LIFT TEST-P BACA BH TEST-P BACA QUICK TEST-P BACA PHYSICAL EXAM-P BACA	35.00 45.00 35.00 40.00 65.00
Te	otal 24728:					220.00
	07/18/2018	24729	1270	CORELOGIC SOLUTIONS LLC	PROPERTY DATA INFO	124.50
	otal 24729:					124.50
24730 07/18	07/18/2018	24730	16	DAVE WARREN	TOTAL EXPENSES-GAS	256.88
To	otal 24730:					256.88
24731 07/18	07/18/2018	24731	22541	DOTY BROS CONSTRUCTION CO	VAVE REPLACEMENT-COLIMA/JELLICK	17,476.00
To	otal 24731:					17,476.00
24732 07/18	07/18/2018	24732	2253	DUKE'S LANDSCAPING INC	GARDENING SERVICE	2,100.00

ROWLAND WATER DISTRICT				-	ETAILW/DESCRIPTION 7/1/2018 - 7/31/2018	Page:
GL Period	Check Issue Date	Check Number	Vendor Number	Payee	Description	Check Amount
To	otal 24732:					2,100.00
24733						
07/18	07/18/2018	24733	62433	EMPLOYEE RELATIONS INC	BACKGROUND VERIFICATION	251.35
To	otal 24733:					251.35
24734						
07/18	07/18/2018	24734	2550	FRONTIER	INTERNET ACCESS	803.00
Т	otal 24734:					803.00
24735						
07/18	07/18/2018	24735		HASA INC	CHEMICALS FOR WHITTIER BOOSTER	239.53
07/18	07/18/2018	24735		HASA INC	CHEMICALS FOR RCS	198.67
07/18	07/18/2018	24735		HASA INC	CHEMICALS FOR RCS	209.94 211.35
07/18	07/18/2018	24735	62624	HASA INC	CHEMICALS FOR RCS	
To	otal 24735:					859.49
24736						
07/18	07/18/2018	24736		HIGHROAD INFORMATION TECHNOL	MANAGED SERVICES	4,416.67
07/18	07/18/2018	24736	379	HIGHROAD INFORMATION TECHNOL	DATA CENTER	2,557.00
To	otal 24736:					6,973.67
24737						
07/18	07/18/2018	24737		HOME DEPOT CREDIT SERVICES	TOOLS & SUPPLIES	354.35
07/18	07/18/2018	24737		HOME DEPOT CREDIT SERVICES	SUPPLIES FOR COI	91.39
07/18	07/18/2018	24737	2724	HOME DEPOT CREDIT SERVICES	MATERIAL & SUPPLIES	479.21
To	otal 24737:					924.95
24738						
07/18	07/18/2018	24738	244	INFOSEND INC	BILLING SERVICE	2,335.99
To	otal 24738:					2,335.99
24739						
07/18	07/18/2018	24739	3080	J COLON COATINGS INC	RES 6 REHABILITATION	26,704.19
To	otal 24739:					26,704.19
24740						
07/18	07/18/2018	24740	62066	JANITORIAL SYSTEMS	WINDOW CLEANING INSIDE & OUT	300.00
To	otal 24740:					300.00
24741				IOUNDS/AIA7450FF	TOTAL EVDENCES BOOT ALLOWANCE	400.00
07/18	07/18/2018	24741	62680	JOHNNY NAZAROFF	TOTAL EXPENSES-BOOT ALLOWANCE	400.00
To	otal 24741:					400.00
24742 07/18	07/18/2018	24742	62684	KDC SYSTEMS	INTRUSION SWITCH INSTALL-RES 6	22,931.61

Check Che	ROWL	AND WATER I	WATER DISTRICT Check Register - GL DETAILW/DESCRIPTION Check Issue Dates: 7/1/2018 - 7/31/2018				Aug 01, 2018	Page: 8 03:54PM
24743					Payee	Description		
C7/18 C7/18/2018 24743 24745 24744 2573 MANAGED MOBILE INC MAINTENANCE-FREIGHTUNER 314.18 3	Т	otal 24742:					22,931.61	
### Total 24748: ### 27718 07718		07/40/0040	04740	60664	M 0 LTDEE CEDVICE	DEC CLEAN LID & HALL AMAY	700.00	
24744 07/18 07/18/2018 24744 62573 MANAGED MOBILE INC MAINTENANCE-FREIGHTLINER 314.18 314.18 24746 24745 257 MCMASTER-CARR SUPPLY CO SUPPLIES FOR RES 47.49 67/18 07/18/2018 24745 257 MCMASTER-CARR SUPPLY CO SUPPLIES FOR RES 47.49 67/18 07/18/2018 24745 257 MCMASTER-CARR SUPPLY CO CREDIT MEMO 80.25 777.88 24746 24745 257 MCMASTER-CARR SUPPLY CO CREDIT MEMO 80.25 777.88 24746 24745 257 MCMASTER-CARR SUPPLY CO CREDIT MEMO 374.25 777.88 24746 24746 24746 24746 24746 24746 24746 24746 24747 2680 PEP BOYS AUTO SUPPLIES FOR PUMPS 310.68 374.25			24743	02004	W & J TREE SERVICE	RES CLEAN OF & HAUL AWAT		
1		otal 24/43:					700.00	
24745		07/18/2018	24744	62573	MANAGED MOBILE INC	MAINTENANCE-FREIGHTLINER	314.18	
07/18 07/	т	otal 24744:					314.18	
07118 07118/2018 24745 257 MCMASTER-CARR SUPPLY CO CREDIT MEMO 80.25- Total 24745: 277 MCMASTER-CARR SUPPLY CO CREDIT MEMO 80.25- Total 24745: 777.86 24746 07118 07118/2018 24746 82476 NETWORKFLEET INC MONTHLY SERVICE 374.25 Total 24749: 374.25 Total 24747: 374.25 Total 24748: 374.25 Total 24747: 374.25 Total 24748: 374.25 Total 24748: 374.25 Total 24748: 374.26 Total 24749: 374.26 Total 24750: 374.26 Total 24751: 374.26 Total 24751: 374.26 Total 24751: 374.26 Total 24751: 374.26 Total 24752: 38602 SO CALIFORNIA EDISON VIBRATION, INFRARED, PANEL & EFFICIENCY PU 8,150.00 Total 24751: 374.26 Total 24752: 38602 SO CALIFORNIA EDISON VIBRATION, INFRARED, PANEL & EFFICIENCY PU 8,150.00 Total 24751: 374.26 Total 24752: 38602 SO CALIFORNIA EDISON VIBRATION, INFRARED, PANEL & EFFICIENCY PU 8,150.00 Total 24752: 38602 SO CALIFORNIA EDISON VIBRATION, INFRARED, PANEL & EFFICIENCY PU 8,150.00 Total 24752: 38602 SO CALIFORNIA EDISON VIBRATION, INFRARED, PANEL & EFFICIENCY PU 8,150.00 Total 24752: 38602 SO CALIFORNIA EDISON VIBRATION, INFRARED, PANEL & EFFICIENCY PU 8,150.00 Total 24752 SO CALIFORNIA EDISON VIBRATION, INFRARED, PANEL & EFFICIENCY PU 8,150.00 Total 24752 SO CALIFORNIA EDISON VIBRATION, INFRARED, PANEL & EFFICIENCY PU 8,150.00 Total 24752 SO CALIFORNIA EDISON VIBRATION, INFRARED, PANEL & EFFICIENCY PU 8,150.00 Total 24752 SO CALIFORNIA EDISON VIBRATION, INFRARED, PANEL & EFFICIENCY PU 8,150.00 Total 24752 SO CALIFORNIA EDISON VIBRATION, INFRARED, PANEL & EFFICIENCY PU 8,150.00 Total 24751 SO CALIFORNIA EDISON VIBRATION, INFRARED, PANEL & EFFICIENCY PU 8,150.00 Total 24751 SO CALIFORNIA EDISON VIBRATION, INFRAR	24745							
07/18 07/18/2018 24745 257 MCMASTER-CARR SUPPLY CO CREDIT MEMO 88.25 Total 24745:	07/18	07/18/2018	24745	257	MCMASTER-CARR SUPPLY CO	SUPPLIES FOR RES		
Total 24745:								
24748	07/18	07/18/2018	24745	257	MCMASTER-CARR SUPPLY CO	CREDIT MEMO	80.25-	
1	Т	otal 24745:					777.86	
Total 24746:	24746							
24747 07/18 07/18/2018 24747 62630 PEP BOYS AUTO SUPPLIES 10.83 24748 07/18 07/18/2018 24748 5000 PUENTE BASIN WATER AGENCY 10.022.76 07/18 07/18/2018 24748 5000 PUENTE BASIN WATER AGENCY 10.022.76 07/18 07/18/2018 24748 5000 PUENTE BASIN WATER AGENCY 10.022.76 07/18 07/18/2018 24748 5000 PUENTE BASIN WATER AGENCY 10.022.76 07/18 07/18/2018 24748 5000 PUENTE BASIN WATER AGENCY 10.022.76 07/18 07/18/2018 24749 62708 SAN GABRIEL VALLEY MUNICIPAL W 2018 SGV WATER FORUM CORP. SPONSORSHIP 1.000.00 24750 07/18 07/18/2018 24750 62534 SHRED IT USA SHREDDING SERVICE 98.74 24751 07/18 07/18/2018 24751 62168 SO CAL GAS CO GAS UTILITY BILL-2505 ARTIGAS 52.25 10-12 24751: 52.25 24752 07/18 07/18/2018 24752 58002 SO CALIFORNIA EDISON VIBRATION, INFRARED, PANEL & EFFICIENCY PU 6.150.00	07/18	07/18/2018	24746	62476	NETWORKFLEET INC	MONTHLY SERVICE	374.25	
10.83 10.	Т	otal 24746:					374.25	
24748 10.83 27748 27718 07/18/2018 24748 5000 PUENTE BASIN WATER AGENCY OT/18 07/18/2018 24748 5000 PUENTE BASIN WATER AGENCY DRP ENG 01 10,022.76 10,022.76 27/18/2018 24748 5000 PUENTE BASIN WATER AGENCY DRP ENG 01 10,022.76 25,000.00 PUENTE BASIN WATER AGENCY DRP ENG 01 10,022.76 25,000.00 PUENTE BASIN WATER AGENCY DRP ENG 01 10,002.76 25,000.00 PUENTE BASIN WATER AGENCY DRP ENG 01 10,002.76 25,000.00 PUENTE BASIN WATER AGENCY DRP ENG 01 10,000.00 PUENTE BASIN WATER AGENCY DRP ENG 01 10,002.76 PUENTE BASIN WATER AGENCY DRP ENG 01 10,0		07/40/0040	04747	62620	DED DOVE	ALITO CURRILES	10.83	
24748 07/18 07/18/2018 24748 5000 PUENTE BASIN WATER AGENCY DRP ENG 01 10,022.76 07/18 07/18/2018 24748 5000 PUENTE BASIN WATER AGENCY DRP ENG 01 10,022.76 07/18 07/18/2018 24748 5000 PUENTE BASIN WATER AGENCY DRP ENG 01 10,022.76 07/18 07/18/2018 24748 5000 PUENTE BASIN WATER AGENCY BI ANNUAL LEASE JUNE 2018 25,000.00 Total 24748: 35,142.76 24749 07/18 07/18/2018 24749 62706 SAN GABRIEL VALLEY MUNICIPAL W 2018 SGV WATER FORUM CORP. SPONSORSHIP 1,000.00 24750 07/18/2018 24750: SHRED IT USA SHREDDING SERVICE 98.74 Total 24750: 98.74 24751 07/18 07/18/2018 24751 62166 SO CAL GAS CO GAS UTILITY BILL-2505 ARTIGAS 52.25 Total 24751: 52.25			24141	02030	PEP BUTS	AUTO SULT LIES		
07/18 07/18/2018 24748 5000 PUENTE BASIN WATER AGENCY LEGAL-MAY 2018 120.00 10.022.76	ı	otal 24/4/:						
07/18 07/18/2018 24748 5000 PUENTE BASIN WATER AGENCY DRP ENG 01 10,022.76 07/18 07/18/2018 24748 5000 PUENTE BASIN WATER AGENCY DRP ENG 01 10,022.76 10 7/18/2018 24748 5000 PUENTE BASIN WATER AGENCY DRP ENG 01 10,022.76 24749 10 7/18/2018 24749 62706 SAN GABRIEL VALLEY MUNICIPAL W 2018 SGV WATER FORUM CORP. SPONSORSHIP 1,000.00 24750 1,000.00 1,000.00 1,000.00 1,000.00 24751 24750: 24750 62534 SHRED IT USA SHREDDING SERVICE 98.74 24751 07/18/2018 24751 62166 SO CAL GAS CO GAS UTILITY BILL-2505 ARTIGAS 52.25 24752 07/18/2018 24752 58002 SO CALIFORNIA EDISON VIBRATION, INFRARED, PANEL & EFFICIENCY PU 6,150.00								
07/18 07/18/2018 24748 5000 PUENTE BASIN WATER AGENCY BI ANNUAL LEASE JUNE 2018 25,000.00 24748: 24749: 24749 62708 SAN GABRIEL VALLEY MUNICIPAL W 2018 SGV WATER FORUM CORP. SPONSORSHIP 1,000.00 24750 70 tal 24750: 24750: 24751 24751 24751 24751 24751 24751 24751 24752 5802 SO CAL GAS CO GAS UTILITY BILL-2505 ARTIGAS 52.25 24752 24752 58002 SO CALIFORNIA EDISON VIBRATION, INFRARED, PANEL & EFFICIENCY PU 6,150.00								
Total 24748: 35,142.76 24749								
24749 07/18 07/18/2018 24749 62706 SAN GABRIEL VALLEY MUNICIPAL W 2018 SGV WATER FORUM CORP. SPONSORSHIP 1,000.00 Total 24749: 1,000.00 24750 07/18 07/18/2018 24750 62534 SHRED IT USA SHREDDING SERVICE 98.74 Total 24750: 98.74 24751 07/18 07/18/2018 24751 62166 SO CAL GAS CO GAS UTILITY BILL-2505 ARTIGAS 52.25 Total 24751: 52.25 24752 07/18 07/18/2018 24752 58002 SO CALIFORNIA EDISON VIBRATION, INFRARED, PANEL & EFFICIENCY PU 6,150.00	0//18	0//16/2016	24740	5000	POENTE BASIN WATER AGENCT	BIANNOAL LEAGE JONE 2010	20,000.00	
07/18 07/18/2018 24749 62706 SAN GABRIEL VALLEY MUNICIPAL W 2018 SGV WATER FORUM CORP. SPONSORSHIP 1,000.00 Total 24749: 1,000.00 24750 Total 24750: SHREDDING SERVICE 98.74 24751 07/18 07/18/2018 24751 62166 SO CAL GAS CO GAS UTILITY BILL-2505 ARTIGAS 52.25 Total 24751: 52.25 24752 58002 SO CALIFORNIA EDISON VIBRATION, INFRARED, PANEL & EFFICIENCY PU 6,150.00	Т	otal 24748:					35,142.76	
Total 24749: 1,000.00 24750 07/18 07/18/2018 24750 62534 SHRED IT USA SHREDDING SERVICE 98.74 Total 24750: 98.74 24751 07/18 07/18/2018 24751 62166 SO CAL GAS CO GAS UTILITY BILL-2505 ARTIGAS 52.25 Total 24751: 52.25 24752 07/18 07/18/2018 24752 58002 SO CALIFORNIA EDISON VIBRATION, INFRARED, PANEL & EFFICIENCY PU 6,150.00		07/18/2018	24749	62706	SAN GABRIEL VALLEY MUNICIPAL W	2018 SGV WATER FORUM CORP. SPONSORSHIP	1,000.00	
24750 07/18 07/18/2018 24750 62534 SHRED IT USA SHREDDING SERVICE 98.74 Total 24750: 98.74 24751 07/18 07/18/2018 24751 62166 SO CAL GAS CO GAS UTILITY BILL-2505 ARTIGAS 52.25 Total 24751: 52.25 24752 07/18 07/18/2018 24752 58002 SO CALIFORNIA EDISON VIBRATION, INFRARED, PANEL & EFFICIENCY PU 6,150.00								
07/18	'	Olai 24/45.						
24751 07/18 07/18/2018 24751 62166 SO CAL GAS CO GAS UTILITY BILL-2505 ARTIGAS 52.25 Total 24751: 24752 07/18 07/18/2018 24752 58002 SO CALIFORNIA EDISON VIBRATION, INFRARED, PANEL & EFFICIENCY PU 6,150.00		07/18/2018	24750	62534	SHRED IT USA	SHREDDING SERVICE	98.74	
07/18 07/18/2018 24751 62166 SO CAL GAS CO GAS UTILITY BILL-2505 ARTIGAS 52.25 Total 24751: 52.25 24752 07/18 07/18/2018 24752 58002 SO CALIFORNIA EDISON VIBRATION, INFRARED, PANEL & EFFICIENCY PU 6,150.00	T	otal 24750:					98.74	
07/18 07/18/2018 24751 62166 SO CAL GAS CO GAS UTILITY BILL-2505 ARTIGAS 52.25 Total 24751: 52.25 24752 07/18 07/18/2018 24752 58002 SO CALIFORNIA EDISON VIBRATION, INFRARED, PANEL & EFFICIENCY PU 6,150.00								
24752 07/18 07/18/2018 24752 58002 SO CALIFORNIA EDISON VIBRATION, INFRARED, PANEL & EFFICIENCY PU 6,150.00		07/18/2018	24751	62166	SO CAL GAS CO	GAS UTILITY BILL-2505 ARTIGAS	52.25	
07/18 07/18/2018 24752 58002 SO CALIFORNIA EDISON VIBRATION, INFRARED, PANEL & EFFICIENCY PU 6,150.00	T	otal 24751:					52.25	
0.450.00	24752							
Total 24752: 6,150.00	07/18	07/18/2018	24752	58002	SO CALIFORNIA EDISON	VIBRATION, INFRARED, PANEL & EFFICIENCY PU	6,150.00	
	T	otal 24752:					6,150.00	

ROWLAND WATER DISTRICT				Check Register - GL DE Check Issue Dates:		Page: 9 Aug 01, 2018 03:54PM
GL Period	Check Issue Date	Check Number	Vendor Number	Payee	Description	Check Amount
24753 07/18 07/18	07/18/2018 07/18/2018	24753 24753		SO CALIFORNIA EDISON SO CALIFORNIA EDISON	OFFICE & PUMPING POWER OFFICE & PUMPING POWER	35,189.60 3,909.96
Т	otal 24753:					39,099.56
24754 07/18	07/18/2018	24754	3550	SOUTHERN COUNTIES FUELS	DIESEL CLEAR	1,185.23
Т	otal 24754:					1,185.23
24755 07/18	07/18/2018	24755	62030	STUMP FENCE CO	REPAIR IRON GATE	500.00
Т	otal 24755:					500.00
24756 07/18	07/18/2018	24756	6950	UNDERGROUND SERVICE ALERT	SERVICE ALERT	178.30
Т	otal 24756:					178.30
24757 07/18	07/18/2018	24757	323	UPS	POSTAGE	10.46
Т	otal 24757:					10.46
24758 07/18	07/18/2018	24758	7700	WALNUT VALLEY WATER DISTRICT	RECYCLED WATER	725.93
T	otal 24758:					725.93
24759 07/18	07/18/2018	24759	205	WARREN GRAPHICS	LETTERHEAD, METER FORMS, RULES & REGS	739.68
T	otal 24759:					739.68
	07/19/2018 07/19/2018 07/19/2018 07/19/2018	24760 24760 24760 24760	4750 4750	PWR JT WATER LINE COMMISSION PWR JT WATER LINE COMMISSION PWR JT WATER LINE COMMISSION PWR JT WATER LINE COMMISSION	514.8 AC FT-MAY 2018 MWD CAPACITY RESERVATION CHARGE TVMWD CONNECTED CAPACITY CHARGE TVMWD WATER USE CHARGE	519,948.00 7,356.17 1,073.05 1,736.18
T	otal 24760:					530,113.40
24761 07/18	07/24/2018	24761	1050	ACWA JOINT POWERS INSURANCE A	WORKERS' COMP QUARTERLY PREMIUM	12,122.40
T	otal 24761:					12,122.40
24762 07/18	07/24/2018	24762	4600	AIRGAS USA LLC	OXY/ACETYLENE FOR TANK	137.65
T	otal 24762:					137.65
24763 07/18	07/24/2018	24763	62622	AKM CONSULTING ENGINEERS	DESIGN OF NATIVE AVE AND DUSK ST	7,480.00

	Check ssue Date	Check	Vendor			
Total			Number	Payee	Description	Check Amount
	al 24763:					7,480.00
24764 07/18 0	07/24/2018	24764	1625	ANTHEM BLUE CROSS	RETIREE HEALTH BENEFITS	989.67
Total	al 24764:					989.67
24765						
07/18 0	07/24/2018	24765	62597	BEST BEST & KRIEGER	LEGAL FEES-GENERAL COUNSEL	1,856.25
07/18 0	07/24/2018	24765	62597	BEST BEST & KRIEGER	LEGAL FEES-LHHCWD	31.20
Total	al 24765:					1,887.45
24766	77/04/0040	04766	1 476	BUSINESS CARD (VISA)	VEHICLE EXPENSE	3,924.95
	07/24/2018 07/24/2018	24766 24766		BUSINESS CARD (VISA)	CONFERENCE EXPENSE	31.50
	07/24/2018	24766		BUSINESS CARD (VISA)	MISC EXPENSES	326.98
Total	al 24766:					4,283.43
24767 07/18 07	07/24/2018	24767	62071	CALIFORNIA LIVING INC	INTERIOR PLANT MAINTENANCE	430.00
	al 24767:					430.00
	.,					
24768 07/18 07	07/24/2018	24768	1900	CLINICAL LAB OF S B	WATER SAMPLES	2,910.00
Total	al 24768:					2,910.00
24769						
	7/24/2018	24769	62705	COMP	MASK FIT TEST-A ZARAGOZA	35.00
	7/24/2018	24769		COMP	MASK FIT TEST-R WHITE	35.00 35.00
	07/24/2018	24769	62705	COMP	MASK FIT TEST-R LEAMY	
Total	al 24769:					105.00
24770 07/18 07	07/24/2018	24770	2075	CROCKER SIGNS & PRINTING	BLACK VINYL REVERSED	79.94
Total	al 24770:					79.94
24771						
07/18 07	7/24/2018	24771	62439	CVSTRATEGIES	COMMUNICATION SERVICES	8,630.15
Total	al 24771:					8,630.15
24772 07/18 07	7/24/2018	24772	2690	HARPER & ASSOCIATES ENG.	Engineering and inspection services for Res 6	656.00
Total	al 24772:					656.00
94779						
24773 07/18 07	7/24/2018	24773	62624	HASA INC	CHEMICALS FOR RCS	112.72
	7/24/2018	24773		HASA INC	CHEMICALS FOR RCS	183.17

ROWLA	ND WATER I	DISTRICT			L DETAILW/DESCRIPTION tes: 7/1/2018 - 7/31/2018	Pa Aug 01, 2018	age: 1 ⁻ 03:54PM
GL Period	Check Issue Date	Check Number	Vendor Number	Payee	Description	Check Amount	
Ţ	otal 24773:					295.89	
24774							
07/18	07/24/2018	24774	27211	HILL BROS CHEMICAL CO	CHEMICAL FOR RES	894.62	
07/18	07/24/2018	24774	27211	HILL BROS CHEMICAL CO	CHEMICAL FOR PBWA	794.00	
T	otal 24774:					1,688.62	
24775							
07/18	07/24/2018	24775	62226	INLAND DESERT SECURITY &	ANSWERING SERVICE	217.20	
T	otal 24775:					217.20	
24776							
07/18	07/24/2018	24776	3105	JACK'S LOCK & KEY	INSTALL DOOR VIEWERS	377.72	
T	otal 24776:					377.72	
24777							
07/18	07/24/2018	24777	62583	LINCOLN FINANCIAL GROUP	LIFE INSURANCE	300.70	
07/18	07/24/2018	24777	62583	LINCOLN FINANCIAL GROUP	SHORT/LONG TERM DISABILITY	905.35	
07/18	07/24/2018	24777	62583	LINCOLN FINANCIAL GROUP	DIRECTORS LIFE INSURANCE	43.65	
To	otal 24777:					1,249.70	
24778							
07/18	07/24/2018	24778	257	MCMASTER-CARR SUPPLY CO	SUPPLIES FOR RES	47.63	
07/18	07/24/2018	24778	257	MCMASTER-CARR SUPPLY CO	SUPPLIES FOR RES	30.63	
07/18	07/24/2018	24778	257	MCMASTER-CARR SUPPLY CO	SUPPLIES FOR RES	231.79	
07/18	07/24/2018	24778	257	MCMASTER-CARR SUPPLY CO	SUPPLIES FOR RES	27.66	
To	otal 24778:					337.71	
24779		_ ,		HODEL OVOTEMS	OLO DATA LIDDATEC TO WATER FACILITY	4.050.00	
07/18	07/24/2018	24779	189	NOBEL SYSTEMS	GIS DATA UPDATES TO WATER FACILITY	1,950.00	
Te	otal 24779:					1,950.00	

LASER-JUNE 18

DOTY LABOR-6 BASIN

RESERVATION (5)

MAINTENANCE TRUCKS 5, 7, 8, 14

AUDIT 17-18

2,474.84

34,648.25

37,623.09

199.55

199.55

150.00

150.00

500.00

24780

24781

24782

07/18 07/24/2018

07/18 07/24/2018

07/18 07/24/2018

07/18 07/24/2018

07/18 07/24/2018

Total 24782:

24782

Total 24781:

Total 24780:

24780 5000 PUENTE BASIN WATER AGENCY

24780 5000 PUENTE BASIN WATER AGENCY

24780 5000 PUENTE BASIN WATER AGENCY

24781 62660 PUENTE HILLS FORD

339 S C W U A

ROWLA	ND WATER	DISTRICT		Check Register - GL DETAILW/DESCRIPTION Check Issue Dates: 7/1/2018 - 7/31/2018			
GL Period	Check Issue Date	Check Number	Vendor Number	Payee	Description	Check Amount	
24783 07/18	07/24/2018	24783	62249	SECURE SITE SOLUTIONS INC	SYSTEM MONITORING, MAINTENANCE-JULY-SEP	1,842.00	
т	otal 24783:					1,842.00	
24784 07/18	07/24/2018	24784	6075	STAPLES CREDIT PLAN	OFFICE SUPPLIES	198.09	
Т	otal 24784:					198.09	
24785 07/18	07/24/2018	24785	62030	STUMP FENCE CO	GREEN BOTTOM LOCK PRIVACY SLATS	1,093.79	
Т	otal 24785:					1,093.79	
24786 07/18	07/24/2018	24786	205	WARREN GRAPHICS	CCR BOOKLETS	1,703.16	
Т	otal 24786:					1,703.16	
24798 07/18 07/18 07/18	07/30/2018 07/30/2018 07/30/2018	24798 24798 24798	62622	AKM CONSULTING ENGINEERS AKM CONSULTING ENGINEERS AKM CONSULTING ENGINEERS	ENGINEERING-WAREHOUSE BUILDING NORTH ENGINEERING-ANTENNA TOWERS DESIGN OF RETAINING WALL	1,600.00 1,600.00 7,220.00	
T	otal 24798:					10,420.00	
2 4799 07/18	07/30/2018	24799	62121	ANDREW J ANTUNEZ	TOTAL EXPENSES-D3 EXAM	70.00	
T	otal 24799:					70.00	
24800 07/18	07/30/2018	24800	400	AT&T MOBILITY	MOBILE PHONES, IPADS	2,629.72	
T	otal 24800:					2,629.72	
24801 07/18	07/30/2018	24801	62047	COUNTY OF LOS ANGELES	LAFCO OPERATING EXPENSES	7,584.34	
T	otal 24801:					7,584.34	
24802 07/18	07/30/2018	24802	2550	FRONTIER	PHONE SERVICE	319.17	
T	otal 24802:					319.17	
2 4803 07/18	07/30/2018	24803	2600	HACH COMPANY	WATER QUALITY TESTING SUPPLIES	2,336.99	
T	otal 24803:					2,336.99	
24804 07/18 07/18 07/18 07/18	07/30/2018 07/30/2018 07/30/2018 07/30/2018	24804 24804 24804 24804	62624 62624	HASA INC HASA INC HASA INC HASA INC	CHEMICALS FOR RCS CHEMICALS FOR RCS CHEMICALS FOR RCS CHEMICALS FOR RCS	352.25 150.76 95.81 142.31	

ROWLA	ND WATER I	DISTRICT		Check Register - GL DE Check Issue Dates:	ETAILW/DESCRIPTION 7/1/2018 - 7/31/2018	Page: 1: Aug 01, 2018 03:54PM
GL Period	Check Issue Date	Check Number	Vendor Number	Payee	Description	Check Amount
07/18	07/30/2018	24804	62624	HASA INC	CHEMICALS FOR RCS	704.49
т	otal 24804:					1,445.62
24805						
07/18	07/30/2018	24805	379	HIGHROAD INFORMATION TECHNOL	RWD BACKUP FOR VIRTUAL PC-COI	250.00
07/18	07/30/2018	24805	379	HIGHROAD INFORMATION TECHNOL	RWD DATA CENTER ANNUAL HOSTING FEE-COI	600.00
07/18	07/30/2018	24805	379	HIGHROAD INFORMATION TECHNOL	RWD HP CARE PACKS	6,900.00
07/18	07/30/2018	24805	379	HIGHROAD INFORMATION TECHNOL	BACKUP ADVANCED FOR WINDOWS SERVER	7,000.00
07/18	07/30/2018	24805	379	HIGHROAD INFORMATION TECHNOL	CRYSTAL REPORTS (5 LICENSE BUNDLE)	750.00
Т	otal 24805:					15,500.00
24806					THE THE POWER BUNDOTATION OF	0.740.00
07/18	07/30/2018	24806	62435	INDUSTRY PUBLIC UTILITY COMMISS	PUMPING POWER-PUMPSTATION 2A	6,740.98
Т	otal 24806:					6,740.98
24807						
07/18	07/30/2018	24807	244	INFOSEND INC	BILLING SERVICE	3,034.45
07/18	07/30/2018	24807	244	INFOSEND INC	INSERTS-WATER TAX	244.64
07/18	07/30/2018	24807	244	INFOSEND INC	BILLING SERVICE	1,737.79
т	otal 24807:					5,016.88
24808 07/18	07/30/2018	24808	62691	LYONS CONSTRUCTION	RETENTION-RCS STRUCTURE	7,209.70
Т	otal 24808:					7,209.70
24809 07/18	07/30/2018	24809	62448	PARS	GASBY 45 MANAGEMENT FEE	742.85
т	otal 24809:					742.85
24810						
07/18	07/30/2018	24810	4500	PETTY CASH	MISC EXPENSES	162.54
т	otal 24810:					162.54
24811						
07/18	07/30/2018	24811	62447	REEB GOVERNMENT RELATIONS LLC	LOBBYIST	2,000.00
Т	otal 24811:					2,000.00
24812						
07/18	07/30/2018	24812	62562	RMC WATER AND ENVIRONMENT	AS NEEDED RW SRVS	2,367.50
07/18	07/30/2018	24812		RMC WATER AND ENVIRONMENT	PHASE 3 CONSTRUCTION-FULLERTON RD	5,522.75
т	otal 24812:					7,890.25
24813						
07/18	07/30/2018	24813	62502	S & J SUPPLY COMPANY, INC	3/4: CTS SG 110 KEY AMS H14258-1N	580.35
07/18	07/30/2018	24813		S & J SUPPLY COMPANY, INC	2" CTS SG 110 KEY AMS H14277N	470.00
07/18	07/30/2018	24813	62502	S & J SUPPLY COMPANY, INC	2" BRS MTR FLG SLOTTED NO LEAD	168.00
07/18	07/30/2018	24813		S & J SUPPLY COMPANY, INC	1" ARI AV/AR VLV	856.00
07/18	07/30/2018	24813	62502	S & J SUPPLY COMPANY, INC	5/8" X 2-1/2" T316 SS MTR BOLT	108.00

ROWI	AND	WATER	DISTE	COL

Page: 14 Aug 01, 2018 03:54PM

				Clieck issue Date	68. 11112010 - 110112010	7 tag 01, 2010
GL Period	Check Issue Date	Check Number	Vendor Number	Payee	Description	Check Amount
07/40	07/00/0040	04040	62502	S & J SUPPLY COMPANY, INC	6" - 8" T316 SS 150 # B&N SET	237,36
07/18	07/30/2018	24813		·	3/4" X 1/8" LTHR MTR GSKT	150.00
07/18	07/30/2018	24813		S & J SUPPLY COMPANY, INC	1-1/2" X 1/8" FF SOLID RBR MTR GSKT	25.00
07/18	07/30/2018	24813		S & J SUPPLY COMPANY, INC		30.00
07/18	07/30/2018	24813		S & J SUPPLY COMPANY, INC	2" X 1/8" F/F SOLID RBR MTR GSKT	35.90
07/18	07/30/2018	24813		S & J SUPPLY COMPANY, INC	1" X 3/4" BRS HEX BUSH NO LEAD IMP	
07/18	07/30/2018	24813	62502	S & J SUPPLY COMPANY, INC	6" X 6" CI HYD EXT CL BO 8H	584.41
Т	otal 24813;					3,245.02
24814						222.22
07/18	07/30/2018	24814	62521	TRIPEPI SMITH & ASSOCIATES	MONTHLY WEBSITE MAINTENANCE	300.00
Т	otal 24814:					300.00
24815						
07/18	07/30/2018	24815		UNION BANK NA	CUSTODY FEES	1,337.00
07/18	07/30/2018	24815	62434	UNION BANK NA	CUSTODY FEES	754.00
Т	otal 24815:					2,091.00
24816 07/18	07/30/2018	24816	323	UPS	POSTAGE	10.44
т	otal 24946:					10.44
ı	otal 24816:					
24817 07/18	07/30/2018	24817	62353	VERIZON	CONFERENCE CALLS	81.42
т	otal 24817:					81.42
·						
71618	07/46/0049	74640	62550	PUENTE BASIN WATER AGENCY	PM 22/PM 9 CONNECTION	253,914.00
07/18	07/16/2018	71618			TVMWD CONNECTION CAPACITY	1,330.23
07/18	07/16/2018	71618		PUENTE BASIN WATER AGENCY		1,794.36
07/18	07/16/2018	71618		PUENTE BASIN WATER AGENCY	TVMWD EQUIVALENT SMALL METER	
07/18	07/16/2018	71618		PUENTE BASIN WATER AGENCY	TVMWD WATER USE CHARGE	1,509.14
07/18	07/16/2018	71618		PUENTE BASIN WATER AGENCY	MWD CAPACITY CHARGE	8,122.36
07/18	07/16/2018	71618	62558	PUENTE BASIN WATER AGENCY	ADJUSTMENT FOR CAL DOMESTIC PRODUCTION	63,114.90
Т	otal 71618:					329,784.99
72018		70040	2000	OTATE OF OALIEODANA EDD	UNEMPLOYMENT INSURANCE	1,272.02
07/18	07/20/2018	72018	6300	STATE OF CALIFORNIA-EDD	UNEWIFEO TWENT INSURANCE	1,272.02
T	otal 72018:					1,272.02
72318					ONE PERSON EXPENSE	4 E 14 77
07/18	07/23/2018	72318		AMERICAN EXPRESS	CONFERENCE EXPENSE	1,541.77
07/18	07/23/2018	72318		AMERICAN EXPRESS	MISC EXPENSES	283.46
07/18	07/23/2018	72318		AMERICAN EXPRESS	SEMINAR & TRAINING EXPENSE	180.64
07/18	07/23/2018	72318		AMERICAN EXPRESS	MAINTENANCE & OPERATION EXPENSE	311.21
07/18	07/23/2018	72318		AMERICAN EXPRESS	TOOLS & SUPPLIES	320.09
07/18	07/23/2018	72318		AMERICAN EXPRESS	EQUIPMENT EXPENSE	15.80
07/18	07/23/2018	72318		AMERICAN EXPRESS	COMPLIANCE EQUIP EXPENSE	31.70
07/18	07/23/2018	72318		AMERICAN EXPRESS	CONSERVATION EXPENSE	99.09
07/18	07/23/2018	72318	1070	AMERICAN EXPRESS	VEHICLE EXPENSE	463.81
07/18	07/23/2018	72318	1070	AMERICAN EXPRESS	SPECTRUM	762.00
07710					FREEDOM VOICE	1,546.75

DOM	ANID	MATER	DISTRICT
RUVVL	AIVU	VVAIER	UISTRICT

Page: 15 Aug 01, 2018 03:54PM

GL Period	Check Issue Date	Check Number	Vendor Number	Payee	Description	Check Amount
07/18	07/23/2018	72318	1070	AMERICAN EXPRESS	DIRECTV	78.66
To	otal 72318:					5,634.98
G	rand Totals:					1,608,595.48

Summary by General Ledger Account Number

GL Account		Debit	Credit	Proof
	11505-0	174,671.45	.00	174,671.45
	222100	2,096.47	1,610,691.95-	1,608,595.48-
	51110-0	62,120.23	.00	62,120.23
	51310-0	836,976.90	.00	836,976.90
	51410-1	3,245.32	.00	3,245.32
	51410-2	2,403.28	.00	2,403.28
	51410-3	1,794.36	.00	1,794.36
	51410-5	15,478.53	.00	15,478.53
	51510-0	18,162.93	.00	18,162.93
	51610-0	619.66	.00	619.66
	51910-0	16,677.16	.00	16,677.16
	52210-0	7,009.72	80.25-	6,929.47
	52310-0	41,930.58	.00	41,930.58
	54209-0	31,001.31	.00	31,001.31
	54210-0	2,302.58	.00	2,302.58
	54211-0	1,942.25	.00	1,942.25
	54212-0	718.36	.00	718.36
	54213-0	4,249.79	.00	4,249.79
	54215-0	873.74	.00	873.74
	54217-0	7,461.32	.00	7,461.32
	54218-0	91.39	.00	91.39
	54219-0	163,019.17	.00	163,019.17
	56210-0	6,423.76	45.00-	6,378.76
	56211-0	4,278.29	.00	4,278.29
	56214-0	801.86	.00	801.86
	56215-0	225.00	.00	225.00
	56216-0	1,403.41	.00	1,403.41
	56217-0	301.94	.00	301.94
	56218-0	5,887.45	.00	5,887.45
	56218-1	932.50	.00	932.50
	56218-2	1,655.25	.00	1,655.25
	56219-0	9,846.07	.00	9,846.07
	56220-0	16,758.42	.00	16,758.42
	56221-0	11,577.95	.00	11,577.95
	56223-0	3,611.05	.00	3,611.05
	56226-0	8,345.00	.00	8,345.00
	56310-0	1,387.00	.00	1,387.00
	56311-0	12,122.40	.00	12,122.40
	56312-0	22,099.49	1,884.00-	20,215.49
	56320-0	591.01	.00	591.01
	56411-0	42,230.64	.00	42,230.64
	56413-0	2,788.03	.00	2,788.03
	56414-0	1,272.02	.00	1,272.02
	56415-0	487.14	.00	487.14
	56416-0	300.70	.00	300.70

ROWL	AND	WATER	DISTRICT

Page: 16 Aug 01, 2018 03:54PM

GL Account		Debit	Credit	Proof
	56417-0	13,211.80	.00	13,211.80
	56418-0	905.35	.00	905.35
	56419-0	47.00	.00	47.00
	56421-0	10,274.20	.00	10,274.20
	56510-0	7,584.34	.00	7,584.34
	56710-0	233.10	.00	233.10
	56811-0	12,450.00	.00	12,450.00
	56812-0	2,546.95	87.22-	2,459.73
	57310-0	4,975.00	.00	4,975.00
	57312-0	674.44	.00	674.44
	57314-0	1,248.08	.00	1,248.08
	57315-0	2,910.00	.00	2,910.00
	57316-0	2,367.50	.00	2,367.50
	57319-0	99.09	.00	99.09
	57320-0	175.00	.00	175.00
	57321-0	2,881.99	.00	2,881.99
	57323-0	31.70	.00	31.70
Grand Totals:		1,612,788.42	1,612,788.42-	.00

Report Criteria:

Report type: GL detail

and Water	District			Check Register Report Dates: 7/1/201			Page: Aug 01, 2018 03:55
ort Criteria: Detail Rep	ort						
k Number	Date		Payee				
24787	07/25/2018	CASCADE	DRILLING				
	Sequence	Source		Description	GL Account	Amount	Check Amount
	1	87-02	DEPOSIT REFUND		22810-0	2,321.09	2,321.09
24788	07/25/2018	DEBIN HUA	ANG				
	Sequence	Source		Description	GL Account	Amount	Check Amount
	1	121662-73	DEPOSIT REFUND		22810-0	103.49	103.49
24789	07/25/2018	KIN FUNG					
	Sequence	Source		Description	GL Account	Amount	Check Amount
	1	207997-42	DEPOSIT REFUND		22810-0	952.51	952.51
24790	07/25/2018	YANHONG	JIAO				
	Sequence	Source		Description	GL Account	Amount	Check Amount
	1	664680-56	DEPOSIT REFUND		22810-0	612.40	612.40
24791	07/25/2018	YI LIN					
	Sequence	Source		Description	GL Account	Amount	Check Amount
	1	113967-41	DEPOSIT REFUND		22810-0	29.40	29.40
24792	07/25/2018	JOSEPH FA	AN LIU				
	Sequence	Source		Description	GL Account	Amount	Check Amount
	1	228397-12	CREDIT REFUND		15210-0	68.74	68.74
24793	07/25/2018	SONYA SO	ON LEE				
	Sequence	Source		Description	GL Account	Amount	Check Amount
	1	588545-75	CREDIT REFUND		15210-0	38.68	38.68
24794	07/25/2018	ҮИРО ВОВ	HUNG				
	Sequence	Source		Description	GL Account	Amount	Check Amount

125.50

15210-0

988743-33 CREDIT REFUND

125.50

District					Į.	Page: Aug 01, 2018 03:55Pf
Date		Payee				
07/25/2018	SHAN YAN	G				
Sequence	Source		Description	GL Account	Amount	Check Amount
1	441073-46	CREDIT REFUND		15210-0	50.99	50.99
07/25/2018	BAOHUA P	Έl				
Sequence	Source		Description	GL Account	Amount	Check Amount
1	333669-41	CREDIT REFUND		15210-0	24.49	24.49
07/25/2018	DAVID WO	NG				
Sequence	Source		Description	GL Account	Amount	Check Amount
1	557201-13	CREDIT REFUND		15210-0	61.82	61.82
		Grand Totals:				4,389.11
	07/25/2018 Sequence 1 07/25/2018 Sequence 1 07/25/2018 Sequence	Date 07/25/2018 SHAN YAN Sequence Source 1 441073-46 07/25/2018 BAOHUA P Sequence Source 1 333669-41 07/25/2018 DAVID WO Sequence Source	Date Payee 07/25/2018 SHAN YANG Sequence Source 1 441073-46 CREDIT REFUND 07/25/2018 BAOHUA PEI Sequence Source 1 333669-41 CREDIT REFUND 07/25/2018 DAVID WONG Sequence Source 1 557201-13 CREDIT REFUND	Date	Date	Date

Detail Report

wland Water District				Check Register - Detail Report Dates: 7/1/2018-7/31/2018		F	Page: Aug 01, 2018 03:55P	
ort Criteria: Detail Rep	ort							
ck Number	Date		Payee					
24787	07/25/2018	CASCADE	DRILLING					
	Sequence	Source		Description	GL Account	Amount	Check Amount	
	1	87-02	DEPOSIT REFUND		22810-0	2,321.09	2,321.09	
24788	07/25/2018	DEBIN HUANG						
	Sequence	Source		Description	GL Account	Amount	Check Amount	
	1	121662-73	DEPOSIT REFUND		22810-0	103.49	103.49	
24789	07/25/2018	KIN FUNG						
	Sequence	Source		Description	GL Account	Amount	Check Amount	
	1	207997-42	DEPOSIT REFUND		22810-0	952.51	952,51	
24790	07/25/2018	YANHONG	JIAO					
	Sequence	Source		Description	GL Account	Amount	Check Amount	
	1	664680-56	DEPOSIT REFUND		22810-0	612.40	612.40	
24791	07/25/2018	YI LIN		·				
	Sequence	Source		Description	GL Account	Amount	Check Amount	
	1	113967-41	DEPOSIT REFUND		22810-0	29.40	29.40	
	07/25/2018	JOSEPH FAN LIU						
	Sequence	Source		Description	GL Account	Amount	Check Amount	
	1	228397-12	CREDIT REFUND		15210-0	68.74	68.74	
	07/25/2018	SONYA SO	ON LEE					
	Sequence	Source		Description	GL Account	Amount	Check Amount	
	1	588545-75	CREDIT REFUND		15210-0	38.68	38.68	

Description

GL Account

15210-0

Amount

125.50

Check Amount

125.50

24794 07/25/2018 YUPO BOB HUNG

Sequence

Source

988743-33 CREDIT REFUND

Rowland Water District				Page: Aug 01, 2018 03:55Pt			
Check Number	Date		Payee				
24795	07/25/2018	SHAN YAN	G				
	Sequence	Source		Description	GL Account	Amount	Check Amount
	1	441073-46	CREDIT REFUND		15210-0	50.99	50.99
24796	07/25/2018	BAOHUA P	El				
<u>.</u>	Sequence	Source		Description	GL Account	Amount	Check Amount
	1	333669-41	CREDIT REFUND		15210-0	24.49	24.49
24797	07/25/2018	DAVID WO	NG				
;	Sequence	Source		Description	GL Account	Amount	Check Amount
	1	557201-13	CREDIT REFUND		15210-0	61.82	61.82
			Grand Totals:				4,389.11

Report Criteria: Detail Report

Rowland Water District Memorandum

To:

Thomas Coleman, General Manager

From: Sean S. Henry, Finance Officer

CC:

Date: August 1, 2018

Subject: Investment Update – July 2018

Economic Review: The next meeting of the Federal Reserve is scheduled for September 25th. The last meeting was held on July 31st. The Fed Funds rate remained at a target range of 1-3/4 to 2 percent. At the meeting, the Federal Reserve stated "the labor market has continued to strengthen and that economic activity has been rising at a strong rate. Job gains have been strong, on average, in recent months, and the unemployment rate has stayed low. Household spending and business fixed investment have grown strongly. On a 12-month basis, both overall inflation and inflation for items other than food and energy remain near 2 percent. Indicators of longer-term inflation expectations are little changed, on balance." The latest reading of the Consumer Price Index (CPI) for Los Angeles, Riverside and Orange Counties was 4.0 for the month of June. The previous reading was 4.1 in the month of May.

LAIF Update: LAIF ended the month of June with a yield of 1.85%. This represents a .09 basis point increase from the month of May. A comparison with last year shows a 0.87 basis point increase from June 2017 when the yield stood at 0.98%.

RWD Investments: Rowland Water District's bond portfolio carries an average yield of 1.88%. This is no change from the month of June and a 0.03 basis point premium to LAIF. The District CD Placement program carries an effective yield of 1.88% and an average maturity of 640 days. The District had no bond purchases or maturities in the month of July.

> Rowland Water District 3021 South Fullerton Road Rowland Heights, CA 91748 Tel (562) 697-1726

ROWLAND WATER DISTRICT SUMMARY OF CASH AND INVESTMENTS FOR MONTH ENDED JULY 31, 2018

CASH

Citizens Business Bank 1,646,425.56

COMERICA SECURITIES CD PLACEMENT NA	Comerica Bank MMIA	19,064.27								
COMERICA SECURITIES CD PLACEMENT NA									STEIG	
COCAL AGENCY INVESTMENT FUND (LAIF) NA NA NA NA NA 1.90% NA 3,479,486,48 21,40%		1,000,100.00								
COCAL AGENCY INVESTMENT FUND (LAIF) NA NA NA NA NA 1.90% NA 3,479,466.46 21,40%	COMERICA SECURITIES CD PLACEMENT	NA	1mth - 2 Years	NA	NA	NA	1 88%	640	1 227 000 00	7 55%
CITIZENS TRUST INVESTMENTS				20202			1.0070	0.10	1,221,000.00	7.0070
CITIZENS TRUST INVESTMENTS	LOCAL AGENCY INVESTMENT FUND (LAIF)	NA	NA	NA	NA	NA	1.90%	NA	3,479,466,46	21.40%
Current Value	0 0 × 53 55 0 0 0 0 0 0 0 0 0 0 0 0 0 0 0 0 0								,	
Current Value		V								
STREAMY Note	CITIZENS TRUST INVESTMENTS	Term	Quantity	Purchase	Current Drice	Moturity Data	Current	Next Cell	Current Value	% of
US Treasury Note 5 Year 250,000.00 93.59 98.213 013119 1.51% NA 249,102.50 1.53% US Treasury Note 5 Year 250,000.00 99.047 97.551 03/31/20 1.16% NA 245,557.50 1.51% US Treasury Note 5 Year 250,000.00 99.047 97.551 03/31/20 1.16% NA 243,557.50 1.50% US Treasury Note 5 Year 250,000.00 99.047 97.551 03/31/20 1.16% NA 243,557.50 1.50% US Treasury Note 5 Year 250,000.00 99.633 95.884 02/28/21 1.17% NA 239,690.00 1.48% US Treasury Note 5 Year 250,000.00 100.184 95.277 07/31/21 1.18% NA 238,192.50 1.46% US Treasury Note 5 Year 250,000.00 100.378 96.435 95.284 02/28/21 1.17% NA 239,690.00 1.48% US Treasury Note 5 Year 250,000.00 100.378 96.445 95.277 07/31/21 1.18% NA 237,822.50 1.46% US Treasury Note 5 Year 250,000.00 100.378 96.435 07/31/22 1.38% NA 241,112.50 1.46% NA 241,112.50 1	(UNION BANK CUSTODIAN)	Term	Quantity	Price	Current Price	Maturity Date	Yield	Next Call	Current Value	Portfolio
US Treasury Note			250,000.00	99.868	99.758	11/30/18	1.38%	NA	249,395.00	1.53%
US Treasury Note 5 Year 250,000.00 99.014 97.551 03/31/20 1.15% NA 243,877.50 1.50% US Treasury Note 5 Year 250,000.00 99.016 97.836 02/88/21 1.17% NA 239,960.00 1.50% US Treasury Note 5 Year 250,000.00 100.184 95.277 1.18% NA 238,192.50 1.46% US Treasury Note 5 Year 250,000.00 100.184 95.277 1.77% NA 239,960.00 1.48% US Treasury Note 5 Year 250,000.00 100.375 96.445 NA 243,112.50 1.46% US Treasury Note 5 Year 250,000.00 100.375 96.445 NA 243,112.50 1.46% NA 243					99.641	01/31/19	1.51%	NA	249,102.50	1.53%
US Treasury Note 5 Year 250,000,00 99.016 97.836 04/30/20 1.40% NA 244,590.00 1.50% US Treasury Note 5 Year 250,000,00 99.033 95.984 02/28/21 1.17% NA 238,980.00 1.48% US Treasury Note 5 Year 250,000,00 99.09 95.120 98.31/21 1.18% NA 238,192.50 1.46% US Treasury Note 5 Year 250,000,00 99.09 95.120 98.31/21 1.18% NA 238,192.50 1.46% US Treasury Note 5 Year 250,000,00 99.09 95.120 98.31/21 1.18% NA 238,192.50 1.46% US Treasury Note 5 Year 250,000,00 100,375 96.445 07/31/22 1.94% NA 241,112.50 1.48% Fed Home Loan Bank 4 Year 100,000,00 99.529 98.146 07/31/22 1.94% NA 241,112.50 0.61% Fed Home Loan Bank 5 Year 250,000.00 100,375 96.447 04/05/22 1.93% NA 241,167.50 1.48% Fed Home Loan Bank 5 Year 300,000.00 100,000 99.400 05/24/23 3.25% NA 497,000.00 18.2% Old Note Proceed Proceeding Office Proceed			250,000.00	99.359	98.223	01/31/20	1.40%	NA	245,557.50	1.51%
US Treasury Note 5 Year 25,000,00 99,633 95,984 02,222/21 1,17% NA 239,960,00 1,48% US Treasury Note 5 Year 25,000,00 100,184 95,277 07,31/21 1,18% NA 238,192,50 1,46% US Treasury Note 5 Year 25,000,00 100,375 96,445 07,31/22 1,18% NA 237,822.50 1,46% US Treasury Note 5 Year 25,000,00 100,375 96,445 07,31/22 1,94% NA 241,112.50 1,48% Fedl Home Loan Bank 4 Year 100,000,00 99,529 98,816 03/11/22 2,53% NA 98,816.00 0,61% Fed Nath Mig Assn 5 Year 25,000,00 100,535 96,467 40/05/22 1,93% NA 241,167.50 1,48% NA 241,167.50 1,58%				99.047	97.551	03/31/20	1.15%	NA	243,877.50	1.50%
US Treasury Note 5 Year 250,000.00 100.184 95.277 07/31/21 1.18% NA 238,192.50 1.46% US Treasury Note 5 Year 250,000.00 90.59 85.29 86/31/21 1.18% NA 237,822.50 1.46% US Treasury Note 5 Year 250,000.00 100.375 96.445 07/31/22 1.94% NA 241,112.50 1.48% Fed Home Loan Bank 4 Year 100,000.00 99.529 98.816 03/11/22 2.55% NA 98.816.00 0.61% Fed Home Loan Bank 5 Year 250,000.00 100.535 96.467 04/05/22 1.93% NA 241,167.50 1.48% Fed Home Loan Bank 5 Year 250,000.00 100.000 98.761 03/28/32 3.10% NA 266,253.00 1.82% Fed Home Loan Bank 6 Year 300,000.00 100.000 98.761 03/28/32 3.10% NA 296,253.00 1.82% Fed Home Loan Bank 6 Year 300,000.00 100.000 99.400 0516/24/33 3.25% NA 497,000.00 3.06% Object of the Company of					97.836	04/30/20	1.40%	NA	244,590.00	1.50%
US Treasury Note 5 Year 250,000.00 99.059 95.129 08.3121 11.85% NA 237.822.50 14.89% FedI Home Loan Bank 4 Year 100,000.00 99.529 88.816 03.41122 1.94% NA 241,112.50 14.89% FedI Home Loan Bank 5 Year 250,000.00 100.535 98.647 04.05/22 1.83% NA 98.816.00 0.613% FedI Home Loan Bank 5 Year 300,000.00 100.000 98.751 03.041122 2.53% NA 98.816.00 16.13% FedI Home Loan Bank 5 Year 300,000.00 100.000 98.751 03.04122 2.53% NA 98.816.00 16.13% FedI Home Loan Bank 5 Year 300,000.00 100.000 98.751 03.0282/23 3.10% NA 2241,675.50 14.89% FedI Home Loan Bank 5 Year 300,000.00 100.000 99.00 65/24/23 3.25% NA 497.000.00 3.069% John Deere Capital Corp. 1 Year 350,000.00 100.059 99.665 04/17/19 2.26% NA 497.000.00 3.069% John Deere Capital Corp. 2 Year 196,000.00 99.816 84.00 29/15/20 2.43% NA 192.867.92 3.71% Paccar Financial Corp. 2 Year 200,000.00 190.324 99.565 04/17/19 2.26% NA 195.098.00 1.20% San Diego Gas & Elec. Co. 3 Year 200,000.00 190.324 99.7549 11/13/20 2.10% NA 195.098.00 1.20% Cash Reserve Account 5 Year 250,000.00 99.806 97.749 01/29/23 3.02% NA 244,372.50 1.56% Cash Reserve Account 5 Year 250,000.00 99.806 97.749 01/29/23 3.02% NA 244,592.30 0.66% FedI Mitty Assn 4 Year 250,000.00 99.590 99.877 09/12/13 3.02% NA 244,593.30 0.56% FedI Home Loan Mig Corp 5 Year 250,000.00 99.590 99.877 09/12/18 1.25% NA 249,692.50 1.54% FedI Home Loan Mig Corp 5 Year 275,000.00 99.591 99.877 09/12/18 1.25% NA 249,692.50 1.54% FedI Home Loan Mig Corp 5 Year 275,000.00 99.344 98.520 10/02/19 1.27% NA 244,593.30 1.50% FedI Home Loan Mig Corp 5 Year 275,000.00 99.344 98.520 10/02/19 1.27% NA 244,593.30 1.50% FedI Home Loan Mig Corp 5 Year 275,000.00 99.344 98.520 10/02/19 1.27% NA 244,593.30 1.50% FedI Home Loan Mig Corp 5 Year 275,000.00 99.344 98.520 10/02/19 1.27% NA 244,593.30 1.50% FedI Home Loan Mig Corp 5 Year 275,000.00 99.344 98.520 10/02/19 1.27% NA 244,593.30 1.50% FedI Home Loan Mig Corp 2 Year 250,000.00 99.344 98.520 10/02/19 1.27% NA 244,593.30 1.50% FedI Home Loan Bank 9 Year 250,000.00 99.444 96.948 11/17/10 1.00% NA	US Treasury Note	5 Year	250,000.00	99.633	95.984	02/28/21	1.17%	NA		1.48%
US Treasury Note	US Treasury Note	5 Year	250,000.00	100.184	95.277	07/31/21	1.18%	NA	238,192.50	1.46%
Fed Home Loan Bank	US Treasury Note	5 Year	250,000.00	99.059	95.129	08/31/21	1.18%	NA	237,822.50	1.46%
Fed Natl Mtg Assn 5 Year 250,000.00 100,535 96,467 04/05/22 19.39% NA 241,167.50 1.48% Fedl Home Loan Bank 5 Year 500,000.00 100,000 93,400 05/24/23 3.19% NA 292,623.00 1.82% Fedl Natl Mtg Assn 5 Year 500,000.00 100,000 99,400 05/24/23 3.25% NA 497,000.00 3.06% John Deere Capital Corp. 1 Year 350,000.00 100,059 99,685 04/17/19 2.26% NA 348,827.50 3.06% John Deere Capital Corp. 2 Year 196,000.00 99,481 98,402 09/15/20 2.43% NA 192,867.92 3.71% Paccar Financial Corp. 2 Year 200,000.00 99,896 97,749 09/15/20 2.43% NA 192,867.92 3.71% Paccar Financial Corp. 3 Year 200,000.00 100,324 99,273 08/15/21 3.02% NA 193,546.00 1.22% Valided Parcel Service 4 Year 100,000.00 99,806 97,749 01/29/23 3.02% NA 193,546.00 1.22% Valided Parcel Service 4 Year 250,000.00 99,806 97,749 01/29/23 3.02% NA 244,372.50 1.50% Cash Reserve Account 7 total Citizens Trust Investments	US Treasury Note	5 Year	250,000.00	100.375	96.445	07/31/22	1.94%	NA	241,112.50	1.48%
Fedl Home Loan Bank	Fedl Home Loan Bank	4 Year	100,000.00	99.529	98.816	03/11/22	2.53%	NA	98,816.00	0.61%
Fed Nath Mig Assn 5 Year 50,000.00 100.000 99.400 05/24/23 3.25% NA 497,000.00 3.06% John Deere Capital Corp. 1 Year 350,000.00 100.059 99.665 041/71/9 2.26% NA 348,827.50 2.15% NA 319,686.00 1.20% NA 319,698.00 1.50% NA	Fed Natl Mtg Assn	5 Year	250,000.00	100.535	96.467	04/05/22	1.93%	NA	241,167.50	1.48%
John Deere Capital Corp. 1 Year 350,000.00 100.059 99,665 04/17/19 2.26% NA 348,827.50 2.15% Danaher Corp. 2 Year 196,000.00 99,481 98,402 09/15/20 2.43% NA 192,867.92 3.71% Paccar Financial Corp. 2 Year 200,000.00 99,896 97,549 11/13/20 2.10% NA 192,867.92 3.71% Paccar Financial Corp. 3 Year 200,000.00 99,896 97,549 11/13/20 2.10% NA 198,964.00 1.22% Dinited Parcel Service 4 Year 100,000.00 97,777 96,940 05/16/22 2.42% NA 96,940.00 0.60% Bank of New York Melion Corp 5 Year 250,000.00 99,806 97,749 01/29/23 3.02% NA 244,372.50 1.50% Cash Reserve Account 7	Fedl Home Loan Bank	5 Year		100.000	98.751	03/28/23	3.10%	NA	296,253.00	1.82%
Danaher Corp. 2 Year 196,000.00 99.481 99.402 09/15/20 2.43% NA 192,867.02 3.77%	Fedl Natl Mtg Assn	5 Year	500,000.00	100.000	99.400	05/24/23	3.25%	NA	497,000.00	3.06%
Danaher Corp. 2 Year 196,000.00 99.481 98.402 09/15/20 2.43% NA 192,867.92 3.71% Paccar Financial Corp. 2 Year 200,000.00 89.99 97.549 11/13/20 2.10% NA 195,098.00 1.20% NA 195,098.00 1.50% NA 195,0098.00 1.50% NA 195,0098	John Deere Capital Corp.	1 Year	350,000.00	100.059	99.665	04/17/19	2.26%	NA	348,827,50	2.15%
Paccar Financial Corp. 2 Year 200,000.00 88,996 97,549 11/13/20 2,10% NA 195,098.00 1,22% San Diego Gas & Elec. Co. 3 Year 200,000.00 100,34 99,273 08/15/21 3,02% NA 198,546.00 1,22% United Parcel Service 4 Year 100,000.00 97,077 96,940 05/16/22 2,42% NA 96,940.00 0,60% Bank of New York Mellon Corp 5 Year 250,000.00 99,806 97,749 01/29/23 3,02% NA 244,372.50 1,50% Cash Reserve Account 1,56% NA 244,372.50 1,50% Cash Reserve Account 1,56% NA 244,372.50 1,50% Cash Reserve Account 1,56% NA 244,372.50 1,50% Cash Reserve Account New York Mellon Corp Natural Price Natu	Danaher Corp.	2 Year	196,000.00	99.481	98.402	09/15/20	2.43%	NA		
United Parcel Service	Paccar Financial Corp.	2 Year	200,000.00	98.996	97.549	11/13/20	2.10%	NA		
United Parcel Service Bank of New York Mellon Corp 5 Year 250,000.00 99.806 97.779 96.940 05/16/22 2.42% NA 96.940.00 0.60% Cash Reserve Account 1.50% NA 244,372.50 1.50% 1.50% NA 244,372.50 1.50% NA 244,572.50 1.50% NA 244,689,547.15 28.84% NA 244,583.30 1.50% NA 244,689.547.15 28.84% NA 244,689.540 NA 244,689.547.15 28.84% NA 244,689.540 NA 244,689.340 NA 2	San Diego Gas & Elec. Co.	3 Year	200,000.00	100.324	99.273	08/15/21	3.02%	NA	198,546.00	1.22%
Bank of New York Mellon Corp 5 Year 250,000.00 99,806 97,749 01/29/23 3,02% NA 244,372.50 1,50% Cash Reserve Account Total Citizens Trust Investments	United Parcel Service	4 Year	100,000.00	97.077	96.940	05/16/22				
Cash Reserve Account Total Citizens Trust Investments	Bank of New York Mellon Corp	5 Year	250,000.00	99.806	97.749	01/29/23		NA		
WELLS FARGO ADVISORS (UNION BANK CUSTODIAN) Term Quantity Purchase Price Current Price Maturity Date Current Yield Next Call Current Value % of Portfolio FedI Natl Mtg Assn 4 Year 250,000.00 99,590 99.877 09/27/18 1.25% NA 249,692.50 1.54% FedI Natl Mtg Assn 5 Year 245,000.00 100.061 99.834 11/27/18 1.65% NA 244,593.30 1.50% FedI Home Loan Mtg Corp 5 Year 275,000.00 99,581 98.813 08/01/19 1.27% NA 271,735.75 1.67% FedI Home Loan Mtg Corp 5 Year 275,000.00 99,344 98.520 10/02/19 1.27% NA 270,930.00 1.67% FedI Home Loan Mtg Corp 5 Year 275,000.00 98.249 98.450 10/02/19 1.27% NA 270,930.00 1.67% FedI Home Loan Bank 2 Year 250,000.00 98.910 98.477 11/15/19 1.40% NA 246,192.50 1.51% FedI Home Loa	Cash Reserve Account						1.56%			
CUNION BANK CUSTODIAN Fire Quantity Price Current Price Maturity Date Yield Next Call Current Value Portfolio Portf	Total Citizens Trust Investments								4,689,547.15	28.84%
CUNION BANK CUSTODIAN Fire Quantity Price Current Price Maturity Date Yield Next Call Current Value Portfolio Portf	Additional is all considerations and an additional and a second and a									
Force Field Nati Mtg Assn		Term	Quantity		Current Price	Maturity Date	Current	Next Call	Current Value	% of
Fedl Natl Mtg Assn 5 Year 245,000.00 100.061 99.834 11/27/18 1.63% NA 244,593.30 1.50% Fedl Home Loan Mtg Corp 5 Year 275,000.00 99.581 98.813 08/01/19 1.27% NA 271,735.75 1.67% Fedl Home Loan Mtg Corp 5 Year 275,000.00 99.344 98.520 10/02/19 1.27% NA 270,930.00 1.67% Fedl Farm Credit Bank 5 Year 240,000.00 98.229 98.450 10/02/19 1.27% NA 236,280.00 1.65% Fedl Home Loan Bank 2 Year 250,000.00 98.910 98.477 11/15/19 1.40% NA 246,192.50 1.51% Fedl Natl Mtg Assn 2 Year 250,000.00 99.416 97.676 07/30/20 1.53% NA 244,190.00 1.50% Fedl Home Loan Mtg Corp 2 Year 250,000.00 99.786 98.231 12/11/20 1.90% NA 245,117.50 1.51% Fedl Home Loan Bank 2 Year 250,000.00 99.786 98.231 12/11/20 2.02% NA 245,577.50 1.51% Fedl Home Loan Mtg Corp 3 Year 250,000.00 99.077 95.113 08/12/21 1.18% NA 242,538.15 1.49% Fedl Home Loan Bank 4 Year 750,000.00 99.444 96.948 11/29/21 1.18% NA 238,890.00 1.47% Fedl Home Loan Bank 4 Year 750,000.00 99.444 96.948 11/29/21 1.92% NA 238,890.00 1.47% Fedl Home Loan Bank 5 Year 300,000.00 101.153 96.467 04/05/22 1.93% NA 291,258.00 1.79% Fedl Home Loan Bank 5 Year 375,000.00 101.153 96.467 04/05/22 1.93% NA 361,751.25 2.22% Fedl Home Loan Bank 5 Year 200,000.00 101.167 95.523 12/09/22 1.94% NA 190,454.00 1.79% Fedl Home Loan Bank 5 Year 200,000.00 100.00 100.00 99.334 95.227 04/13/22 1.55% NA 190,454.00 1.79% Fedl Home Loan Bank 5 Year 200,000.00 100.00 100.00 99.334 95.227 04/13/22 1.55% NA 190,454.00 1.79% Fedl Home Loan Bank 5 Year 200,000.00 100.00 100.00 99.334 95.227 04/13/22 1.55% NA 190,454.00 1.79% Fedl Home Loan Bank 5 Year 250,000.00 100.00 100.00 99.334 95.227 04/13/22 1.55% NA 190,454.00 1.79% Fedl Home Loan Bank 5 Year 250,000.00 100.00 100.00 99.334 95.227 04/13/22 1.55% NA 190,454.00 1.79% Fedl Home Loan Bank 5 Year 250,000.00 100.00 100.00 99.334 95.227 04/13/22 1.55% NA 493,470.85 3.03% Fedl Home Loan Bank 5 Year 250,000.00 100.00 100.00 100.00 99.334 95.227 04/13/22 1.55% NA 493,470.85 3.03% Fedl Home Loan Bank 5 Year 250,000.00 100.00 100.00 100.00 99.334 95.227 04/13/22 1.55% NA 493		A1000-1510-151				,		Next Call	Current value	Portfolio
Fedl Home Loan Mtg Corp 5 Year 275,000.00 99.581 98.813 08/01/19 1.27% NA 271,735.75 1.67% Fedl Home Loan Mtg Corp 5 Year 275,000.00 99.344 98.520 10/02/19 1.27% NA 270,930.00 1.67% Fedl Farm Credit Bank 5 Year 240,000.00 98.229 98.450 10/22/19 1.27% NA 236,280.00 1.45% Fedl Home Loan Bank 2 Year 250,000.00 98.910 98.477 11/15/19 1.40% NA 246,192.50 1.51% Fedl Natl Mtg Assn 2 Year 250,000.00 99.416 97.676 07/30/20 1.53% NA 244,190.00 1.50% Fedl Home Loan Mtg Corp 2 Year 250,000.00 100.182 98.047 11/17/20 1.90% NA 245,117.50 1.51% Fedl Home Loan Bank 2 Year 250,000.00 99.786 98.231 12/11/20 2.02% NA 245,577.50 1.51% Fedl Home Loan Mtg Corp 3 Year 255,000.00 99.786 98.231 12/11/20 2.02% NA 2425,577.50 1.51% Fedl Natl Mtg Assn 4 Year 250,000.00 96.077 95.113 08/12/21 1.18% NA 242,538.15 1.49% Fedl Natl Mtg Assn 4 Year 250,000.00 100.141 95.556 10/07/21 1.43% NA 238,890.00 1.47% Fedl Natl Mtg Assn 5 Year 300,000.00 99.444 96.948 11/29/21 1.92% NA 727,110.00 4.47% Fedl Natl Mtg Assn 5 Year 300,000.00 101.614 97.086 01/05/22 2.04% NA 291,258.00 1.79% Fedl Home Loan Bank 5 Year 375,000.00 101.153 96.467 04/05/22 1.93% NA 361,751.25 2.22% Fedl Home Loan Bank 5 Year 200,000.00 99.334 95.227 04/13/22 1.55% NA 190,454.00 1.17% Fedl Home Loan Bank 5 Year 125,000.00 101.067 95.523 12/09/22 1.94% NA 119,403.75 0.73% Fedl Home Loan Bank 5 Year 505,000.00 101.067 95.523 12/09/22 1.94% NA 119,403.75 0.73% Fedl Home Loan Bank 5 Year 505,000.00 100.242 97.717 01/19/23 2.42% NA 493,470.85 3.03% Fedl Home Loan Bank 5 Year 505,000.00 100.823 99.282 03/10/23 2.75% NA 248,205.00 1.53% Cash Reserve Account								NA	249,692.50	1.54%
Fedl Home Loan Mtg Corp Fedl Farm Credit Bank Fedl Farm Credit Bank Fedl Home Loan Ban								NA	244,593.30	1.50%
Fedl Farm Credit Bank 5 Year 240,000.00 98.229 98.450 10/22/19 1.27% NA 236,280.00 1.45% Fedl Home Loan Bank 2 Year 250,000.00 98.910 98.477 11/15/19 1.40% NA 246,192.50 1.51% Fedl Natl Mtg Assn 2 Year 250,000.00 100.182 98.047 11/17/20 1.90% NA 244,190.00 1.50% Fedl Home Loan Bank 2 Year 250,000.00 99.786 98.231 12/11/20 2.02% NA 245,577.50 1.51% Fedl Home Loan Mtg Corp 3 Year 250,000.00 99.786 98.231 12/11/20 2.02% NA 245,577.50 1.51% Fedl Home Loan Mtg Corp 3 Year 255,000.00 99.786 98.231 12/11/20 2.02% NA 245,577.50 1.51% Fedl Natl Mtg Assn 4 Year 255,000.00 96.077 95.113 08/12/21 1.18% NA 238,838.15 1.49% Fedl Natl Mtg Assn 4 Year 250,000.00 100.141 95.556 10/07/21 1.43% NA 238,838.15 1.49% Fedl Home Loan Bank 4 Year 750,000.00 99.444 96.948 11/29/21 1.92% NA 727,110.00 4.47% Fedl Natl Mtg Assn 5 Year 300,000.00 101.614 97.086 01/05/22 2.04% NA 291,258.00 1.79% Fedl Home Loan Bank 5 Year 375,000.00 101.53 96.467 04/05/22 1.93% NA 291,258.00 1.79% Fedl Home Loan Bank 5 Year 375,000.00 99.334 95.227 04/13/22 1.55% NA 190,454.00 1.17% Fedl Home Loan Bank 5 Year 125,000.00 100.042 97.717 01/19/23 2.42% NA 190,454.00 1.17% Fedl Natl Mtg Assn 5 Year 505,000.00 100.242 97.717 01/19/23 2.42% NA 248,205.00 1.53% Cash Reserve Account								NA	271,735.75	1.67%
Fedl Home Loan Bank 2 Year 250,000.00 98.910 98.477 11/15/19 1.40% NA 246,192.50 1.51% Fedl Natl Mtg Assn 2 Year 250,000.00 100.182 98.047 11/17/20 1.90% NA 244,190.00 1.50% Fedl Home Loan Bank 2 Year 250,000.00 100.182 98.047 11/17/20 1.90% NA 245,177.50 1.51% Fedl Home Loan Bank 2 Year 250,000.00 99.786 98.231 12/11/20 2.02% NA 245,577.50 1.51% Fedl Home Loan Mtg Corp 3 Year 255,000.00 96.077 95.113 08/12/21 1.18% NA 242,538.15 1.49% Fedl Natl Mtg Assn 4 Year 250,000.00 100.141 95.556 10/07/21 1.43% NA 242,538.15 1.49% Fedl Home Loan Bank 4 Year 750,000.00 99.444 96.948 11/29/21 1.92% NA 727,110.00 4.47% Fedl Home Loan Bank 4 Year 300,000.00 101.1614 97.086 01/05/22 2.04% NA 291,258.00 17.99% Fedl Home Loan Bank 5 Year 300,000.00 101.153 96.467 04/05/22 1.93% NA 361,751.25 2.22% Fedl Home Loan Bank 5 Year 200,000.00 99.334 95.227 04/13/22 1.55% NA 190,454.00 1.17% Fedl Home Loan Bank 5 Year 250,000.00 100.242 97.717 01/19/23 2.42% NA 248,205.00 1.53% Cash Reserve Account										1.67%
Fedl Natl Mtg Assn 2 Year 250,000.00 99.416 97.676 07/30/20 1.53% NA 244,190.00 1.50% Fedl Home Loan Mtg Corp 2 Year 250,000.00 100.182 98.047 11/17/20 1.90% NA 245,117.50 1.51% Fedl Home Loan Mtg Corp 3 Year 250,000.00 99.786 98.231 12/11/20 2.02% NA 245,577.50 1.51% Fedl Home Loan Mtg Corp 3 Year 255,000.00 96.077 95.113 08/12/21 1.18% NA 242,538.15 1.49% Fedl Natl Mtg Assn 4 Year 250,000.00 100.141 95.556 10/07/21 1.43% NA 238,890.00 1.47% Fedl Home Loan Bank 4 Year 750,000.00 99.444 96.948 11/29/21 1.92% NA 727,110.00 4.47% Fedl Natl Mtg Assn 5 Year 300,000.00 101.614 97.086 01/05/22 2.04% NA 291,258.00 1.79% Fedl Home Loan Bank 5 Year 375,000.00 101.153 96.467 04/05/22 1.93% NA 361,751.25 2.22% Fedl Home Loan Bank 5 Year 200,000.00 99.334 95.227 04/13/22 1.55% NA 190,454.00 1.17% Fedl Home Loan Bank 5 Year 125,000.00 101.067 95.523 12/09/22 1.94% NA 119,403.75 0.73% Fedl Natl Mtg Assn 5 Year 505,000.00 100.242 97.717 01/19/23 2.42% NA 248,205.00 1.53% Cash Reserve Account									236,280.00	1.45%
FedI Home Loan Mtg Corp 2 Year 250,000.00 100.182 98.047 11/17/20 1.90% NA 245,117.50 1.51% FedI Home Loan Bank 2 Year 250,000.00 99.786 98.231 12/11/20 2.02% NA 245,577.50 1.51% FedI Home Loan Mtg Corp 3 Year 255,000.00 96.077 95.113 08/12/21 1.18% NA 242,538.15 1.49% FedI Natl Mtg Assn 4 Year 250,000.00 100.141 95.556 10/07/21 1.43% NA 238,890.00 1.47% FedI Home Loan Bank 4 Year 750,000.00 99.444 96.948 11/29/21 1.92% NA 727,110.00 4.47% FedI Home Loan Bank 5 Year 300,000.00 101.614 97.086 01/05/22 2.04% NA 291,258.00 1.79% FedI Home Loan Bank 5 Year 375,000.00 101.614 97.086 01/05/22 1.93% NA 361,751.25 2.22% FedI Home Loan Bank 5 Year 200,000.00							1.40%	NA	246,192.50	1.51%
Fedl Home Loan Bank 2 Year 250,000.00 99.786 98.231 12/11/20 2.02% NA 245,577.50 1.51% Fedl Home Loan Mtg Corp 3 Year 255,000.00 96.077 95.113 08/12/21 1.18% NA 242,538.15 1.49% Fedl Natl Mtg Assn 4 Year 250,000.00 100.141 95.556 10/07/21 1.43% NA 238,890.00 1.47% Fedl Home Loan Bank 4 Year 750,000.00 99.444 96.948 11/29/21 1.92% NA 727,110.00 4.47% Fedl Natl Mtg Assn 5 Year 300,000.00 101.614 97.086 01/05/22 2.04% NA 291,258.00 1.79% Fedl Home Loan Bank 5 Year 375,000.00 101.153 96.467 04/05/22 1.93% NA 361,751.25 2.22% Fedl Home Loan Bank 5 Year 200,000.00 99.334 95.227 04/13/22 1.55% NA 190,454.00 1.17% Fedl Natl Mtg Assn 5 Year 125,000.00 101.067 95.523 12/09/22 1.94% NA 190,454.00 1.17% Fedl Home Loan Bank 5 Year 125,000.00 100.242 97.717 01/19/23 2.42% NA 493,470.85 3.03% Fedl Home Loan Bank 5 Year 250,000.00 100.823 99.282 03/10/23 2.75% NA 248,205.00 1.53% Cash Reserve Account								NA	244,190.00	1.50%
Fedl Home Loan Mtg Corp 3 Year 255,000.00 96.077 95.113 08/12/21 1.18% NA 242,538.15 1.49% Fedl Natl Mtg Assn 4 Year 250,000.00 100.141 95.556 10/07/21 1.43% NA 238,890.00 1.47% Fedl Home Loan Bank 4 Year 750,000.00 99.444 96.948 11/29/21 1.92% NA 727,110.00 4.47% Fedl Natl Mtg Assn 5 Year 300,000.00 101.614 97.086 01/05/22 2.04% NA 291,258.00 17.99% Fedl Home Loan Bank 5 Year 375,000.00 101.153 96.467 04/05/22 1.93% NA 361,751.25 2.22% Fedl Home Loan Bank 5 Year 200,000.00 99.334 95.227 04/13/22 1.55% NA 190,454.00 1.17% Fedl Home Loan Bank 5 Year 200,000.00 101.067 95.523 12/09/22 1.94% NA 119,403.75 0.73% Fedl Natl Mtg Assn 5 Year 505,000.00 100.242 97.717 01/19/23 2.42% NA 248,205.00 1.53% Cash Reserve Account								NA	245,117.50	1.51%
Fedl Natl Mtg Assn 4 Year 250,000.00 100.141 95.556 10/07/21 1.43% NA 238,890.00 1.47% Fedl Home Loan Bank 4 Year 750,000.00 99.444 96.948 11/29/21 1.92% NA 727,110.00 4.47% Fedl Natl Mtg Assn 5 Year 300,000.00 101.614 97.086 01/05/22 2.04% NA 291,258.00 1.79% Fedl Home Loan Bank 5 Year 375,000.00 101.153 96.467 04/05/22 1.93% NA 361,751.25 2.22% Fedl Home Loan Bank 5 Year 200,000.00 99.334 95.227 04/13/22 1.55% NA 190,454.00 1.17% Fedl Home Loan Bank 5 Year 125,000.00 101.067 95.523 12/09/22 1.94% NA 119,403.75 0.73% Fedl Natl Mtg Assn 5 Year 125,000.00 100.242 97.717 01/19/23 2.42% NA 493,470.85 3.03% Fedl Home Loan Bank 5 Year 250,000.00 100.823 99.282 03/10/23 2.75% NA 248,205.00 1.53% Cash Reserve Account								NA	245,577.50	1.51%
Fedl Home Loan Bank 4 Year 750,000.00 99.444 96.948 11/29/21 1.92% NA 727,110.00 4.47% Fedl Natl Mtg Assn 5 Year 300,000.00 101.151 96.467 04/05/22 1.93% NA 291,258.00 1.79% Fedl Home Loan Bank 5 Year 375,000.00 101.153 96.467 04/05/22 1.93% NA 361,751.25 2.22% Fedl Home Loan Bank 5 Year 200,000.00 99.334 95.227 04/13/22 1.55% NA 190,454.00 1.17% Fedl Home Loan Bank 5 Year 125,000.00 101.067 95.523 12/09/22 1.94% NA 119,403.75 0.73% Fedl Natl Mtg Assn 5 Year 505,000.00 100.242 97.717 01/19/23 2.42% NA 493,470.85 3.03% Fedl Home Loan Bank 5 Year 250,000.00 100.823 99.282 03/10/23 2.75% NA 248,205.00 1.53% Cash Reserve Account 1.17% 1.17% 1.21								NA	242,538.15	1.49%
FedI NatI Mtg Assn 5 Year 300,000.00 101.614 97.086 01/05/22 2.04% NA 291,258.00 1.79% FedI Home Loan Bank 5 Year 375,000.00 101.153 96.467 04/05/22 1.93% NA 361,751.25 2.22% FedI Home Loan Bank 5 Year 200,000.00 99.334 95.227 04/13/22 1.55% NA 190,454.00 1.17% FedI Home Loan Bank 5 Year 125,000.00 101.067 95.523 12/09/22 1.94% NA 119,403.75 0.73% FedI Natl Mtg Assn 5 Year 505,000.00 100.242 97.717 01/19/23 2.42% NA 493,470.85 3.03% FedI Home Loan Bank 5 Year 250,000.00 100.823 99.282 03/10/23 2.75% NA 248,205.00 1.53% Cash Reserve Account 1.17% 33,419.52 0.21%									238,890.00	1.47%
FedI Home Loan Bank 5 Year 375,000.00 101.153 96.467 04/05/22 1.93% NA 361,751.25 2.22% FedI Home Loan Bank 5 Year 200,000.00 99.334 95.227 04/13/22 1.55% NA 190,454.00 1.17% FedI Home Loan Bank 5 Year 125,000.00 101.067 95.523 12/09/22 1.94% NA 119,403.75 0.73% FedI Natl Mtg Assn 5 Year 505,000.00 100.242 97.717 01/19/23 2.42% NA 493,470.85 3.03% FedI Home Loan Bank 5 Year 250,000.00 100.823 99.282 03/10/23 2.75% NA 248,205.00 1.53% Cash Reserve Account 1.17% 33,419.52 0.21%									727,110.00	4.47%
Fedl Home Loan Bank 5 Year 200,000.00 99.334 95.227 04/13/22 1.55% NA 190,454.00 1.17% Fedl Home Loan Bank 5 Year 125,000.00 101.067 95.523 12/09/22 1.94% NA 119,403.75 0.73% Fedl Natl Mtg Assn 5 Year 505,000.00 100.242 97.717 01/19/23 2.42% NA 493,470.85 3.03% Fedl Home Loan Bank 5 Year 250,000.00 100.823 99.282 03/10/23 2.75% NA 248,205.00 1.53% Cash Reserve Account 1.17% 33,419.52 0.21%									291,258.00	1.79%
FedI Home Loan Bank 5 Year 125,000.00 101.067 95.523 12/09/22 1.94% NA 119,403.75 0.73% FedI Natl Mtg Assn 5 Year 505,000.00 100.242 97.717 01/19/23 2.42% NA 493,470.85 3,03% FedI Home Loan Bank 5 Year 250,000.00 100.823 99.282 03/10/23 2.75% NA 248,205.00 1.53% Cash Reserve Account 1.17% 33,419.52 0.21%									361,751.25	2.22%
Fedl Natl Mtg Assn 5 Year 505,000.00 100.242 97.717 01/19/23 2.42% NA 493,470.85 3.03% Fedl Home Loan Bank 5 Year 250,000.00 100.823 99.282 03/10/23 2.75% NA 248,205.00 1.53% Cash Reserve Account 1.17% 33,419.52 0.21%								NA	190,454.00	1.17%
Fedl Home Loan Bank 5 Year 250,000.00 100.823 99.282 03/10/23 2.75% NA 248,205.00 1.53% Cash Reserve Account 1.17% 33,419.52 0.21%		C (-)				12/09/22	1.94%	NA	119,403.75	0.73%
Cash Reserve Account 1.17% 33,419.52 0.21%						01/19/23	2.42%	NA	493,470.85	3.03%
T. (11/7) 50,410.02 0.2170		5 Year	250,000.00	100.823	99.282	03/10/23	2.75%	NA	248,205.00	1.53%
Total Wells Fargo Investments 5,200,809.57 31.98%							1.17%		33,419.52	0.21%
	lotal Wells Fargo Investments								5,200,809.57	31.98%

1.76%

Market values determined by last business day of month values.

Weighted Average Yield of Total Investment Portfolio:

TOTAL INVESTMENTS

TOTAL CASH AND INVESTMENTS

All listed investments comply with the District's Statement of Investment Policy as established in Resolution 2-2007.

The District's available cash and investment portfolio provides sufficient cash flow and liquidity to meet all normal obligations for at least a six-month period of time.

NOTE: All interest values shown above are based on annual rates of return.

14,596,823.18

16,262,313.01

100%



COMPARATIVE PURCHASED WATER REPORT FOR THE MONTH OF JUNE 2018

	2018			2017			
SOURCE / DESCRIPTION	ACRE-FEET	COST	COST/A.F.	ACRE-FEET	COST	COST/A.F.	
WATER CHARGES:							
WATER CHARGES:							
POTABLE WATER							
PUENTE BASIN WATER AGENCY / TVMWD	242.2	331,211.55	1,367.51	290.9	384,600.96	1,322.11	
POMONA-WALNUT-ROWLAND JWLC	479.2	483,992.00	1,010.00	421.9		987.00	
CAL. DOMESTIC WATER COMPANY (CDWC)	176.9	62,120.03	351.16	201.1	68,781.33	342.03	
LA HABRA HEIGHTS	0.0 898.3	- 077 202 50	-	0.0	-	-	
	898.3	877,323.58		913.9	869,797.6		
RECLAIMED WATER	67.8	18,162.93	267.89	113.7	30,422.20	267.57	
TOTAL WATER CHARGES		895,486.51		1,027.6	900,219.79	201.01	
FIXED CHARGES:	and considerations of the property of the construction of the cons	-aut museum seine makina erikkon (van rekonomiert, mile terke sur antropiek mortine ketto		Control Control Control and Assessment Control of Control Advance on Control C			
DUENTE DACINIA/ATED ACENOV (TO MAIO							
PUENTE BASIN WATER AGENCY / TVMWD CAPACITY RESERVATION		0 400 06			0 000 54		
CONNECTED CAPACITY		8,122.36 1,330.23	ļ		8,209.51 1,353.41		
WATER USE CHARGE		1,509.14			1,402.68		
EQUIV. SMALL METER	·	1,794.36			1,723.73		
SUBTOTAL		12,756.09	1		12,689.33		
DIAID IIMI O							
PWR JWLC CAPACITY RESERVATION		7,356.17			6,908.79		
CONNECTED CAPACITY		1,073.05			1,091.75		
WATER USE CHARGE		1,736.18			1,648.68	1	
DEPRECIATION		1,389.00			1,389.00		
REPLACEMENT		1,910.00			1,910.00		
BUDGET ASSESSMENT		46,724.08]		9,224.08		
SUBTOTAL		60,188.48			22,172.30		
CDWC / LHH / ODWD							
FIXED CHARGES		309.78			309.78		
SUBTOTAL		303.70	1		303.76	1	
TOTAL FIXED CHARGES		73,254.35			35,171.41		
TOTAL PURCHASED WATER CHARGES		069740.00			000000		
TOTAL FUNCTIASED WATER CHARGES		968,740.86	10 (E. Phys. 21)		935,391.20		
AVERAGE WATER CHARGE:		\$ 1.002.73			¢ 040.07		
AVERAGE WATER CHARGE:		\$ 1,002.73			\$ 910.27		

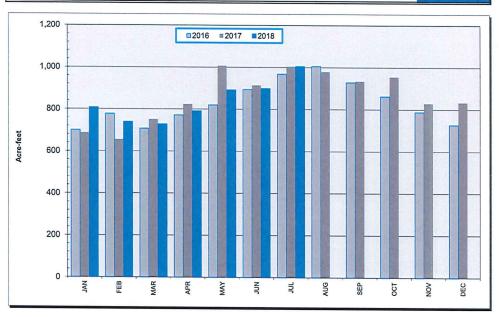


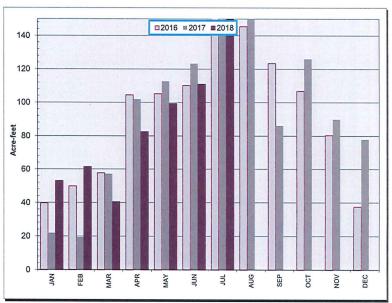
Water Purchases for CY 2018 (Acre-feet)



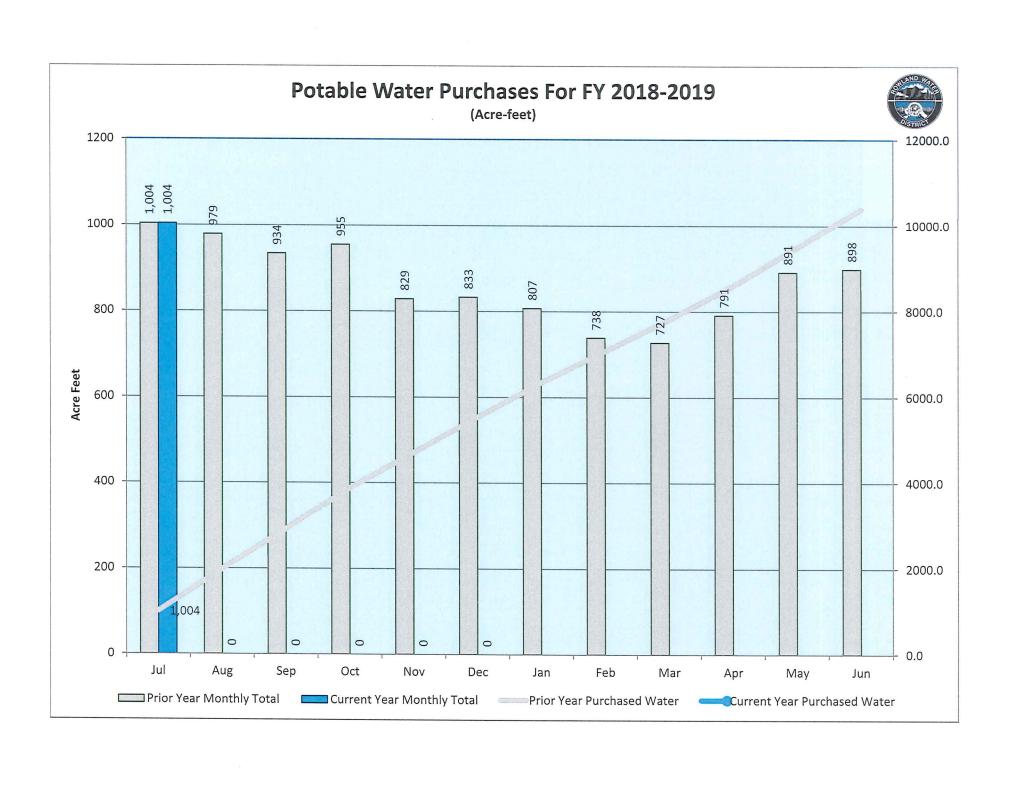
	POTABLE SYSTEM								
	WBS	LHH	PM-22	JW	TOTAL				
55				PM-15	Miramar	TOTAL			
JAN	194.6	0.0	127.0	347.1	138.4	807.1			
FEB	156.8	0.0	211.9	313.4	56.3	738.4			
MAR	125.5	0.0	204.3	242.1	155.4	727.3			
APR	160.7	0.0	245.6	298.1	86.7	791.1			
MAY	125.0	0.0	251.4	387.6	127.2	891.2			
JUN	176.9	0.0	242.2	300.1	179.1	898.3			
JUL	151.4	0.0	598.7	170.5	83.3	1,003.9			
AUG			A STATE OF THE PARTY OF THE PAR			0.0			
SEP						0.0			
OCT						0.0			
NOV						0.0			
DEC		The second secon				0.0			
TOTAL	1,090.9	0.0	1,881.1	2,058.9	826.4	5,857.3			

DESCRIPTION OF THE PERSON OF T	RECYCLED SYSTEM							
Well 1	Wet Well	WVWD	Industry	Potable Make-up	TOTAL			
21.9	8.6	0.0	22.5	0.0	53.0			
35.0	3.5	1.0	22.0	0.0	61.5			
20.5	9.9	0.0	10.1	0.0	40.5			
17.0	8.2	2.0	55.3	0.0	82.5			
24.0	10.5	2.0	62.9	0.0	99.4			
28.1	15.0	2.0	65.8	0.0	110.9			
34.8	9.4	3.0	127.3	0.0	174.5			
					0.0			
					0.0			
					0.0			
					0.0			
					0.0			
181.3	65.1	10.0	365.9	0.0	622.3			





Prepared By Eric Hall





AUGUST 2018-DIRECTOR REIMBURSMENTS

Director	Date of Meeting/Event	Meeting/Event Attended	Reimbursement	No Charge	Additional Comments (Submit expense report if claiming mileage and/or meal reimbursement)
Anthony J. Lima					
	8/9/2018	PBWA Meeting at Walnut	\$185.00		Mileage
	8/14/2018	RWD Board Meeting	\$185.00		
	8/28/2018	RWD Special Board Meeting	\$185.00		
					0
		TOTAL PAYMENT	\$555.00		
		TOTAL PATIVIENT	\$555.00		
John Bellah	8/13/2018	RHCCC Meeting		Х	
}	8/14/2018	RWD Board Meeting	\$185.00	Α	
}	8/20/2018	SGV Chamber Gov Affairs	\$185.00		
	8/21-8/24	Urban Water Conference	\$740.00		Mileage
	8/28/2018	RWD Special Board Meeting	\$185.00		Willedge
		TOTAL PAYMENT	\$1,295.00		
Robert W. Lewis					
	8/9/2018	PBWA Meeting at Walnut	\$185.00		
	8/14/2018	RWD Board Meeting	\$185.00		
	8/20/2018	SGV Chamber Gov Affairs	\$185.00		
	8/28/2018	RWD Special Board Meeting	\$185.00		
		TOTAL PAYMENT	\$740.00		
Szu-Pei Lu					
	8/13/2018	RHCCC Meeting	\$185.00		
	8/14/2018	RWD Board Meeting	\$185.00		
	8/28/2018	RWD Special Board Meeting	\$185.00		
		TOTAL PAYMENT	\$555.00		
Teresa Rios					
	8/14/2018	RWD Board Meeting	\$185.00		
	8/28/2018	RWD Special Board Meeting	\$185.00		
		TOTAL PAYMENT	\$370.00		

APPROVED FOR PAYMENT:

Tom Coleman



POLICY AND PROCEDURE

APPROVED BY

POLICY TITLE

Board of Directors

HOURS OF WORK, OVERTIME AND COMPENSATORY TIME

EFFECTIVE DATE September 11, 2018 Page 1 of 3

PURPOSE:

The District maintains work hours which are compatible with applicable law, departmental functions and the maintenance of an effective work force.

POLICY:

The District is committed to adhering to the regulations of the Fair Labor Standards Act ("FLSA") appropriately and consistently as the law applies to non-exempt employees. The Policy listed below is not intended to be exhaustive of the FLSA requirements but merely provides guidelines that are compliant with the major FLSA areas utilized by the District.

It is the responsibility of each immediate supervisor/manager and department head to ensure compliance with the FLSA and the application of this Policy.

HOURS OF OPERATION

The Board has adopted an alternative work schedule, which consists of nine-hour work days Monday through Thursday of each week from 8:00 a.m. to 5:30 p.m.; eight-hour work days on alternate Fridays from 8:00 a.m. to 4:30 p.m. and the remaining Fridays the District will be closed. The designated FLSA work week shall begin at 12:01 p.m. on Friday and end at 12:00 noon the following Friday.

OVERTIME PAY NON-EXEMPT EMPLOYEES

The District is subject to the Federal FLSA standard for overtime. This generally requires overtime pay when an employee works more than forty (40) hours in a work week. As a public employer, the District is largely exempt from the state overtime regulations. Overtime must be approved by a supervisor/manager before it is worked.



POLICY AND PROCEDURE

APPROVED BY

POLICY TITLE

Board of Directors

HOURS OF WORK, OVERTIME AND COMPENSATORY TIME

EFFECTIVE DATE September 11, 2018 Page 2 of 3

PAYMENT FOR OVERTIME

Overtime is time worked in excess of forty (40) hours in the FLSA work week, as that is defined in the paragraph above "HOURS OF OPERATION", or in excess of the full time employee's regularly scheduled day. Overtime is generally paid at time-and-a-half (1-1/2) their regular rate of pay. Pursuant to District policy, the District will pay double an employee's regular rate of pay for hours worked beyond twelve (12) hours in a single work day.

COMPENSATORY TIME

An employee may elect to accumulate compensatory time in lieu of overtime pay. At the discretion of the General Manager, employees may accrue up to forty-four (44) hours of compensatory time in lieu of overtime.

Compensatory time is defined as time worked in excess of the work week as defined in the paragraph above "HOURS OF OPERATION", or in excess of the employee's regular work day. Accumulated hours shall be compensated on a time-and-a-half (1-l/2) basis by taking compensatory time off at the mutual convenience of the District and the employee.

An employee who has accrued authorized compensatory time off, shall be permitted to use the time within a reasonable period after making the request, if the use of the compensatory time does not unduly disrupt the operations of the District.

An employee who has accrued authorized compensatory time off, shall, upon termination of employment, be paid for the unused compensatory time at the regular rate of pay in effect at the time the employee receives payment.



POLICY AND PROCEDURE

APPROVED BY

POLICY TITLE

Board of Directors

HOURS OF WORK, OVERTIME AND COMPENSATORY TIME

EFFECTIVE DATE September 11, 2018 Page 3 of 3

OVERTIME PAY - EXEMPT EMPLOYEE

The following positions are exempt from receiving overtime pay according to federal overtime pay provisions because they are paid on a salary basis and their duties and responsibilities meet the requirements for exemption under the Fair Labor Standards Act.

- Fifty-Six (56) Hours

Exempt employees receive the following annual administrative leave:

Executive Managers
Assistant General Manager
Director of Administrative Services
Finance Officer
Director of Operations

<u>Mid-Managers/Superintendent(s)</u> - Forty (40) Hours Accounting/Customer Service Manager Distribution Superintendent Operations Superintendent

Administrative leave is granted each July 1st and hours will accrue only to a maximum that is equivalent of one year's administrative leave for his/her applicable category (i.e. 56 hours or 40 hours). Any unused time as of June 30th of each year will be forfeited.

During employment, an exchange for the cash equivalent of any accrued administrative leave will not be allowed. Administrative time off will be treated the same as personal leave for scheduling and approval purposes.



BOARD OF DIRECTORS

August 23, 2018

Chairman Ron Chong

Fluor Corp (retired)

Vice-Chairman
Roger Huynh
Caustics Digital Academ

Caustics Digital Academy

Secretary Victor Wu CPA

> Treasurer Philip Teders

US Bancorp
Board Members

Scott Bevans Quemetco

Stan Liu Solgaard Design

Piyusha Perera Kaiser Foundation

Thaminda Ramanayake Amgen Corporation

Victoria Soong Registered Nurse

Phyllis Vandeventer Alverno High School

Chad Wilson, Esq. Lanak & Hanna

Advisory Board

Fritz Coleman NBCUniversal

Mike Eng Former Assemblyman

William Lundberg Amgen Corporation

Carol Marzouk Leadership'N'Soul Ms. Rose Perea

Rowland Water District 3021 S Fullerton Road

Rowland Heights, CA 91748

Dear Rowland Water District Board

We are requesting \$2,600 in funds to continue our Fifth Grade Water Education Program for schools in the

Rowland Water Service Area this fall.

For the 2017-2018 school year, programs were given 180 students at Bixby, Telesis, Jellick, Wedgeworth

and Rowland schools in the Rowland Water District service area.

We are looking forward to your continued support for

the 2018-2019 school year.

Yours truly,

Ron Chong

Ron Chong, Chairman



Rowland Water District Communication Strategies Update September 11, 2018

• Comprehensive Customer Survey

- Identify knowledge of issues relevant to the District
- Assess current behaviors
- Evaluate awareness, understanding and opinions about water-related public education efforts and their value
- Determine opinions and prioritization of District services, programs and initiatives
- Quantify receptivity to potential initiatives the District may be considering for the future
- Identify customers sources of information about water and water-related issues
- Test assumptions and develop strategic message points to maximize outreach expenditures
- Profile results by demographic measures critical to targeted outreach efforts
- Benchmark our results against those of past surveys
- Establish a roadmap for how best to design communications (including messaging recommendations, key messaging vehicles/messengers such as media, online advertising, e- mail, mail, etc.)

• 2018 Strategic Plan Update

- Board Workshop held 8/28
- Draft to be completed by October 1
- Draft General Manager letter complete

Buckboard Days

- Messaging and Design Complete
- Printing and event coordination underway

Strategic Communications
Public Engagement

PALM DESERT LOS ANGELES

SACRAMENTO





• Additional Press Releases

- Employee Building Dedication
- Patch Program
- Capital Improvements

Miscellaneous

- Bill Redesign
- Website (sliders and text updated as needed)
- On-Hold Messages

Press Releases

Date	News Story	In	Completed	Distributed
		Process		
1/5/18	18 GM Evaluation		******	******
1/5/18	Annual Audit Completion	******	******	
2/27/18	Fix-A-Leak Week	*****	******	******
2/27/`18	Wonderful World of Water	******	******	*****
3/10/18	AMI Consideration	******		
3/29/18	EduBucks	******	******	******
4/3/18	ADDY Awards	*****	******	******
5/1/18	CCR Availability	******	*****	*****
5/1/18	Educational Campaign/SB 623	******	******	******
5/18/18	Poster Contest Winners	******	******	******
5/21/18	Water Tax Legislation	******	******	*****
5/30/18	Transparency Award	******	******	******
6/18/18	Annual Budget Approval	******	******	******
7/22/18	Conservation Ordinance	******	******	******
8/23/18	Patch Program	******	******	******
9/1/18	Employee Bldg Dedication	******	******	



Memorandum

To:

Board of Directors

From:

Brittnie Van De Car

Public Affairs Representative

Date:

September 10, 2018


Re:

Community Affairs & Education Update

- Finalized the Girl Scout and Boy Scout patch program
 - o Developed the tasks and requirements, the flyer and the patch
 - Starting to reach out to local troops for participation
- The customer survey has received over 90 responses back in office and through Survey Monkey
 - I am exporting all of the responses to a spreadsheet to get an average response from the customers
- Will start to schedule classroom presentations
 - I have added the water cycle bookmark to the Water cycle Presentation along with the "Water Cycle in a Bag" to add to the "hands-on" approach
- Delivered the Project WET flyer and EduBucks applications to the schools
- Working with 5th grade lead teachers to work on new STEAM (Science, Technology, Engineering, ART and Math) curriculum
 - The curriculum we are working on is a "Mini Solar Challenge" where 4-6th graders will compete
 in a mini solar boat challenge at a local high school. We are mocking the Solar Cup Event from
 MWD but making it relevant to the 4-6th grade standards.
- Updating website to make it less busy with less redundancies with forms and documents in repeated places
- Printing appropriate promotional material and placing it at the Customer Service Counter for distribution to customers
- Attending bi-monthly webinars on upcoming promotional items and programs put on by the Environmental Protection Agency (EPA) WaterSense program
- Updating the Lobby TV on a daily/weekly/monthly basis
- Monitoring the District's social media pages Daily
 - Use the same hashtag on all of our posts #DiscoverRWD and #RWDeducation for all educational posts
- Maintain and view District website on a daily basis
 - Update pages
 - Make relevant changes
 - Updating the Drought Monitor page weekly
 - Upload the Board packet, minutes and agendas when necessary
- Attended the monthly WEWAC meeting on Wednesday, August 22, 2018

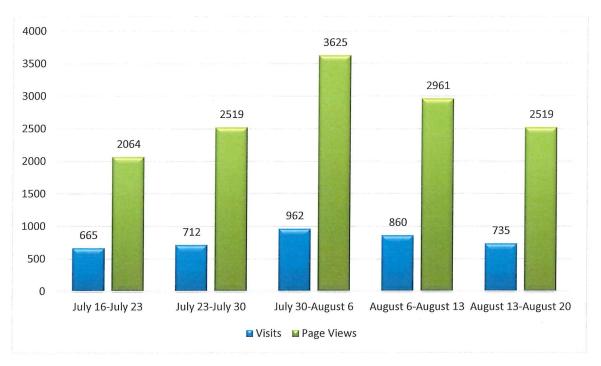


Patch:

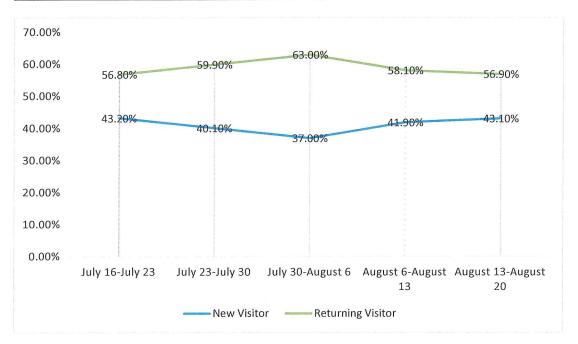


August 2018 Website Google Analytics

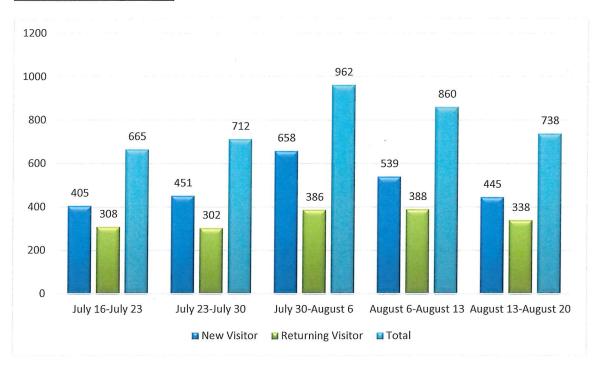
Website Visits and Pageviews



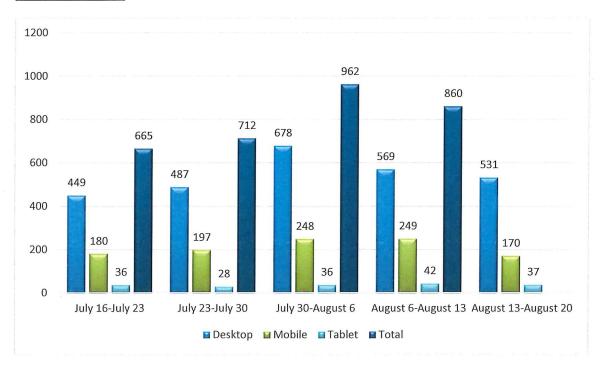
Percentage of Website Viewers- New vs. Returning



New vs. Returning Visitors



Source of Viewing



Intentionally Left Blank

Intentionally Left Blank

1830 South Nogales Street Rowland Heights CA 91748

> (626) 965-2541 (FAX) 854-8302

www.rowlandschools.org

OFFICE OF THE SUPERINTENDENT

June 11, 2018



Governing Board Cary C. Chen Lynne Ebenkamp Donna Freedman David M. Malkin Angelena Pride

Superintendent of Schools Julie Sayler Mitchell, Ed.D.

RECEIVED

JUN 2 5 2018

Water Education Water Awareness Committee 1021 E. Miramar Avenue Claremont, CA 91711 THREE VALLEYS MWD

To Whom It May Concern:

On behalf of the Board of Education of Rowland Unified School District, please accept our heartfelt appreciation for your generous donation in the amount of \$700.00 to Blandford Elementary, received on May 4, 2018. Your donation was recognized at our Board Meeting on June 5, 2018. It is with donations such as yours, and the support you have given our students and staff, that we can provide experiences for our young people and enrich our programs.

Working together, we can educate our young people to become productive, giving, and active citizens. I can assure you that your donation has been well utilized and we are grateful for your generosity.

For your information, a gift or contribution to our school district is an allowed charitable contribution and tax deduction pursuant to Internal Revenue Code Sections 170(a) and 170(C)(2).

Again, thank you for your care, involvement, and support.

Sincerely,

Julie Mitchell, Ed.D.

Superintendent of Schools

little teal

JM/lc

c: Assistant Superintendent, Educational Services

Blandford Elementary

Board Vision: The Rowland Unified School District promotes, expects, and accepts nothing short of excellence. We have a collective commitment to be the best school district in California.

Mission: The mission of the Rowland Unified School District, the progressive international community united in learning, is to empower students so that each actualizes his or her unique potential and responsibly contributes to a global society, through a system distinguished by rigorous academics, innovative use of technology, creative exploration, and nurturing learning experiences.