
ROWLAND WATER DISTRICT

3021 South Fullerton Road Rowland Heights, CA 91748 (562) 697-1726













Our Mission:

"Bound by our core values -- Accountability, Communication and Teamwork -- we are committed to providing the highest level of service to our customers --DEDICATED-RELIABLE-OUTSTANDING-PROFESSIONAL SERVICE"

> **Board of Directors Regular Meeting** May 13, 2014 6:00 p.m.



AGENDA

Regular Meeting of the Board of Directors May 13, 2014 6:00 PM

CALL TO ORDER

PLEDGE OF ALLEGIANCE

ROLL CALL OF DIRECTORS

Szu Pci Lu-Yang, President John Bellah, Vice President Anthony J. Lima Robert W. Lewis Teresa P. Rios

ADDITION(S) TO THE AGENDA

PUBLIC COMMENT ON NON-AGENDA ITEMS

Any member of the public wishing to address the Board of Directors regarding items not on the Agenda within the subject matter jurisdiction of the Board should do so at this time. With respect to items on the agenda, the Board will receive public comments at the time the item is opened for discussion, prior to any vote or other Board action. A three-minute time limit on remarks is requested.

Any person may make a request for a disability-related modification or accommodation needed for that person to be able to participate in the public meeting by telephoning Rose Perea, Secretary to the Board at (562) 697-1726, or writing to Rowland Water District, at P.O. Box 8460, Rowland Heights, CA 91748. Requests must specify the nature of the disability and the type of accommodation requested. A telephone number or other contact information should be included, so that District staff may discuss appropriate arrangements. Anyone requesting a disability-related accommodation should make the request with adequate time prior to the meeting in order for the District to provide the requested accommodation.

Any member of the public wishing to participate in the meeting, who requires a translator to understand or communicate in English, should arrange to bring a translator with them to the meeting.

Materials related to an item on this Agenda submitted after distribution of the Agenda packet are available for public review at the District office, located at 3021 S. Fullerton Road, Rowland Heights, CA 91748.

Tab 1 CONSENT CALENDAR

All items under the Consent Calendar are considered to be routine matters, status reports, or documents covering previous Board instruction. The items listed on the Consent Calendar will be enacted by one motion, unless separate discussion is requested.

1.1 Approval of the Minutes of Regular Board Meeting held on April 8, 2014

Recommendation: The Board of Directors approve the Minutes as presented.

1.2 Approval of the Minutes of Special Board Meeting held on April 22, 2014

Recommendation: The Board of Directors approve the Minutes as presented.

1.3 Demands on General Fund Account for April 2014

Recommendation: The Board of Directors approve the demands on the general fund account as presented.

1.4 Investment Report for April 2014

Recommendation: The Board of Directors approve the Investment Report as presented.

1.5 Water Purchases for March 2014

For information purposes only.

Special Board Meeting Next Regular Board Meeting May 20, 2014, 5:00 p.m. June 10, 2014, 6:00 p.m.

Tab 2 ACTION ITEMS

This portion of the Agenda is for items where staff presentations and Board discussions are needed prior to formal Board action.

2.1 Review and Approve Directors' Meeting Reimbursements for April 2014

Recommendation: The Board of Directors approve the reimbursements as presented.

2.2 Board Presentation of Media Contest – Second Place Award Check in the Amount of \$400.00 to Nogales High School Intentionally left blank.

2.3 Review and Approve Rowland Water District's Statement of Operations for Period Covering July 1, 2013 through March 31, 2014

Recommendation: The Board of Directors approve the Statement of Operations as presented.

2.4 Review and Approve Rowland Water District's Quarterly Investment Review as of March 31, 2014

Recommendation: The Board of Directors approve the Quarterly Investment Report as presented.

2.5 Receive and File Puente Basin Water Agency Annual Budget – Fiscal Year 2014-2015

Recommendation: The Board of Directors receive and file the 2014-2015 Budget as presented.

2.6 Authorize Presiding Officer to Vote for Special District LAFCO Representative for Term Expiring May 2018

Recommendation: The Board of Directors vote for E.G. "Jerry" Gladbach.

- 2.7 Public Relations (Rose Perca)
 - Communications Outreach (CV Strategies)
 - Education Update

For information purposes only.

- 2.8 Discussion of Upcoming Conferences, Workshops, or Events (Including Items that May Have Arisen after the Posting of the Agenda)
 - Three Valleys MWD Leadership Breakfast, June 5, 2014, 7:30-9:00 a.m. Sheraton Fairplex, Pomona, CA
 - Urban Water Institute 21st Annual Water Conference, August 13-15, 2014, Hilton San Diego, San Diego, CA

Tab 3 LEGISLATIVE INFORMATION

3.1 Updates on Legislative Issues.

Intentionally left blank,

Tab 4 REVIEW OF CORRESPONDENCE

Intentionally left blank.

Tab 5 COMMITTEE REPORTS

- 5.1 Three Valleys Municipal Water District (Directors Lu-Yang/Lima)
 - Action Line Regular Board Meeting held April 16, 2014
- 5.2 Puente Basin Water Agency (Directors Lima/Lewis)
 - Statement of Revenue and Expenses For information purposes only.

There are no tabs for the remainder of the meeting.

- 5.3 Joint Powers Insurance Authority (Director Lewis/Mr. Dcck)
- 5.4 Association of California Water Agencies (Directors Lewis/Bellah)

- 5.5 Project Ad-Hoc Committee (Directors Lima/Lu-Yang)
- 5.6 Regional Chamber of Commerce (Directors Lu-Yang/Lewis)
- 5.7 PWR Joint Water Line Commission (Directors Lima/Bellah)
- 5.8 Sheriff's Community Advisory Council (Directors Lu-Yang/Rios)
- 5.9 Rowland Heights Community Coordinating Council (Directors Bellah/Rios)

Tab 6 OTHER REPORTS, INFORMATION ITEMS AND COMMENTS

- 6.1 Personnel Report (Mr. Deck)
- 6.2 Engineer's Report (Mr. Carrera)

Tab 7 ATTORNEY'S REPORT (Ms. Morningstar)

Directors' and General Manager's Comments

Future Agenda Items

Late Business

No action shall be taken on any items not appearing on the posted agenda, except upon a determination by a majority of the Board that an emergency situation exists, or that the need to take action arose after the posting of the agenda.

ADJOURNMENT

President SZU PEI LU-YANG, Presiding



Minutes of the Regular Meeting of the Board of Directors of the Rowland Water District April 8, 2014 - 6:00 p.m. Location: District Office

PLEDGE OF ALLEGIANCE

ROLL CALL OF DIRECTORS

President Szu Pei Lu-Yang Vice President John Bellah Director Anthony J. Lima Director Teresa P. Rios Director Robert W. Lewis ABSENT:

None,

OTHERS PRESENT:

Janet Morningstar, Legal Counsel Joe Ruzicka, Three Valleys Municipal Water District Erin La Combe Gilhuly, CV Strategies David and Teri Malkin, Residents

ROWLAND WATER DISTRICT STAFF

Ken Deck, General Manager Ted Carrera, Assistant General Manager Tom Coleman, Assistant General Manager Rose Perea, Director of Administrative Services Sean Henry, Finance Officer

ADDITION(S) TO THE AGENDA

Upon motion by Director Lewis seconded by Director Lima, and unanimously carried, the Board made a finding that the availability of certain water rights in the Main San Gabriel Basin for sale, came to the attention of staff after the posting of the agenda and that, in order to consider the purchase of those water rights, the Board would need to discuss the purchase, and instruct the District's negotiator, Ken Deck regarding price and terms, prior to the next scheduled Board meeting. The motion added the consideration of purchase of the water rights to the agenda as a closed session pursuant to Government Code Section 54956.8. The item "Conference with Real Property Negotiator Pursuant to Government Code Section 54956.8" was added to the Agenda at Tab 8.

Ayes:

Directors Lu-Yang, Bellah, Lima, Lewis and Rios

Noes:

None

Abstain:

None

Absent:

None

PUBLIC COMMENT ON NON-AGENDA ITEMS

Resident, Teri Malkin, highly commended District service personnel on their knowledge and the courteous interaction she experienced with them when they were repairing a fire hydrant. Mr. Malkin presented information on the new hotel which is proposed to be built on the old Rowland Ranch property. The proposed project will consist of a six-story Sheraton Hotel with 280 short-term stay rooms and 220 long-term stay rooms. He provided draft plans for review.

Tab 1 - CONSENT CALENDAR

Upon motion by Director Lima, seconded by Director Lewis, the Consent Calendar was unanimously approved.

Ayes:

Directors Lu-Yang, Bellah, Lima, Lewis and Rios

Noes:

None

Abstain:

None None

The approval of the Consent Calendar included:

1.1

Approval of the Minutes of Regular Board Meeting Held on March 11, 2014

1.2

Approval of the Minutes of Special Board Meeting Held on March 25, 2014

1.3

Demands on General Fund Account for March2014

14

Investment Report for March 2014

1.5

Water Purchases for February 2014

Special Board Meeting - Budget Workshop	April 22, 2014, 5:00 p.m.
Special Board Meeting - President's Dinner	April 29, 2014, 5:00 p.m.
Next Regular Board Meeting	May 13, 2014, 6:00 p.m.

Tab 2 - ACTION ITEMS

2.1

Approve Directors' Meeting Reimbursements for March 2014

Upon motion by Director Lewis, seconded by Director Lima, the Directors' Meeting Reimbursement Report was unanimously approved.

Ayes:

Directors Lu-Yang, Bellah, Lima, Lewis and Rios

Noes: Abstain: None None

Absent:

None

2.2

Public Relations (Rose Perea)

The District's entry from Nogales High School won second place in the "Water Conservation Contest" (Video and Digital Art), which targets Middle School and High School Students. The second place award is \$400.00. A presentation of the check will be made at the May 13, 2014 regular Board meeting. Mr. Ellison, the teacher at Nogales, has been contacted to confirm that they will be able to attend.

Communications Outreach (CV Strategies)

Erin La Combe Gilhuly, CV Strategies, reported that the press release on "New Source Water", groundwater potable supply, was distributed on March 25, 2014. She also distributed "Drought" information cards to all Directors to be added to the previously provided information cards. Additional press releases on Bellflower-Somerset support and shared services and the lobby improvements are in the process of being finalized.

Education Update

Director Lima referred to the Public Affairs and Education Update which is included in the Board packet and urged the Board to review it. He noted that it contained valuable information and feedback on the public outreach and school programs the District is participating in and also new information contained on the District's website.

2.3

Discussion of Upcoming Conferences, Workshops, or Events (Including Items that May Have Arisen after the Posting of the Agenda)

- ACWA Spring Conference, Monterey, CA, May 6-9, 2014
 Staff confirmed the attendance of Directors Lu-Yang, Bellah and Lewis at the conference.
- CSDA Special Districts Legislative Days, Sacramento, CA May 20-21, 2014
 Staff was asked to register Director Lewis for the conference.

Tab 3 LEGISLATIVE INFORMATION

3.1

Updates on Legislative Issues

Nothing to report.

Tab 4 REVIEW OF CORRESPONDENCE

Nothing to report.

Tab 5 COMMITTEE REPORTS

5.1

Three Valleys Municipal Water District

President Lu-Yang reported on her attendance at the April 2, 2014 Board meeting and reported that a presentation was made on the Cadiz Project. Director Lima reported on the presentation made by the engineer for the Six Basins Watermaster and noted that they are developing a model of the Basin. The May 7, 2014 meeting has been cancelled, due to the date conflicting with the ACWA Spring Conference.

5.2

Joint Powers Insurance Authority

Nothing to report.

5.3

Association of California Water Agencies

Nothing to report.

5.4

Puente Basin Water Agency

Director Lima reported that the next meeting will be held on April 10, 2014. Mr. Deck reported that construction of the Harbor Boulevard 24" pipeline will commence on April 14, 2014 and it is estimated that it will take approximately 270 working days to complete.

5.5

Project Ad-Hoc Committee

Nothing to report.

5.6

Regional Chamber of Commerce

Nothing to report.

5.7

PWR Joint Water Line Commission

Nothing to report. Next meeting will be held in June, 2014.

5.8

Sheriff's Community Advisory Council

Nothing to report.

5.9

Rowland Heights Community Coordinating Council

Nothing to report.

Tab 6 OTHER REPORTS, INFORMATION ITEMS AND COMMENTS

6.1

Personnel Report

General Manager, Ken Deck, reported that Joshua Clark, Customer Service Representative I, has a new baby born last week. General Services Worker, Jonathan Vasquez, is doing an excellent job at this newly created position.

6.2

Engineer's Report

Mr. Carrera reported that following the recent 5.1 earthquake with its epicenter in the City of La Habra, approximately one (1) mile to the South of the District Headquarters, District personnel mobilized and inspected all reservoir and booster station sites. There were no breaks and no visible damage directly attributable to the earthquake. Although cell sites were down, texting was very effective in communicating between members of staff.

Tab 7 ATTORNEY'S REPORT (Ms. Morningstar)

Legal counsel, Janet Morningstar, reported that she is a member of the Water Emergency Response for Orange County (WEROC). Although the 5.1 Earthquake in La Habra met the criteria for activating the Emergency Operations Centers; there was no significant damage or need to activate the team.

Tab 8 CLOSED SESSION

President Lu-Yang adjourned the meeting to closed session at 6:52 p.m. Legal counsel, Janet Morningstar, announced that the closed session was being held pursuant to Government Code Section 54956.8 in order to confer with the District's negotiator in connection with the purchase of water rights.

Conference with Real Property Negotiator Pursuant to Government Code Section 54956.8

Property: Purchase of Water Rights in the

Main San Gabriel Basin

District Negotiator: Ken Deck, General Manager

Negotiating Parties: Aqua Capital and Cal Domestic Water Company

Under Negotiation: Price and Terms

Upon returning to open session, legal counsel reported that the Board directed the District Negotiator, Ken Deck, with respect to the price and terms on which he is authorized to negotiate for the purchase of water rights in the Main San Gabriel Basin.

The closed session was adjourned and the Board resumed the meeting in open session at 7:08 p.m.

Directors' and General Manager's Comments

None.

Future Agenda Items

Kiwanis Club "Ribfest 2014" Sponsorship

Late Business

None.

A motion was made by Director Lima, seconded by Director Rios, and unanimously carried to adjourn the meeting. The meeting was adjourned at 7:16 p.m.

	Attest:	
SZU PEI LU-YANG	KEN DECK	
Board President	Board Secretary	



Minutes of the Special Meeting of the Board of Directors of the Rowland Water District

April 22, 2014 - 5:00 p.m. Location: District Office

PLEDGE OF ALLEGIANCE

ROLL CALL OF DIRECTORS

President Szu Pei Lu-Yang Vice President John Bellah Director Anthony J. Lima Director Robert W. Lewis Director Teresa P. Rios

ABSENT:

None.

OTHERS PRESENT:

Erin Gilhuly, CV Strategies

ROWLAND WATER DISTRICT STAFF:

Ken Deck, General Manager Ted Carrera, Assistant General Manager Tom Coleman, Assistant General Manager Rose Perca, Director of Administrative Services Sean Henry, Finance Officer

PUBLIC COMMENT ON NON-AGENDA ITEMS

COMMENTS:

None.

Tab 1 ACTION ITEMS

1.1

Consider Sponsorship of the Kiwanis Club Annual Scholarship Dinner on May 4, 2014
After discussion between members of the Board, and upon motion made by Director Lewis
seconded by Director Lima, and unanimously carried, the Board Approved the sponsorship of
the Kiwanis Club Annual Scholarship Dinner in the amount of \$250.00.

Ayes:

Directors Lu-Yang, Bellah, Lima, Lewis and Rios

Noes: Abstain: None None

Absent:

None

1.2

Board Workshop to Review District Budget for Fiscal Year 2014-2015

Finance Officer, Sean Henry, reviewed and commented on the line items contained in the draftbudget and answered questions posed by members of the Board. Mr. Deck provided supplemental information on the revenue and operating expenses as well as an explanation and detail of Capital Budget items contained in the budget.

Directors' and General Manager's Comments

Director Rios thanked Finance Officer, Sean Henry, for the ease of understanding in the way he presented the items contained in the Budget. Director Lewis commented on his attendance at the San Gabriel Valley Economic Partnership 14th Annual Legislative Networking Reception and noted that attending as Three Valleys MWD's guest was of greater benefit to the District rather than purchasing a membership in the partnership.

Future Agenda Items

None.

Late Business

None

Next Regular Board Meeting
Next Special Board Meeting-President's Dinner

May 13, 2014, 6:00 p.m. May 20, 2014, 5:00 p.m.

A motion was made by Director Lima, seconded by Director Rios, and unanimously carried to adjourn the meeting. The meeting was adjourned at 6:18 p.m.

	Attest:
SZU PEI LU-YANG	KEN DECK
Board President	Board Secretary

ROWLAND WATER DISTRICT

Check Register - GL DETAILW/DESCRIPTION Check Issue Dates: 4/1/2014 - 4/30/2014

Page: 1 May 01, 2014 09:00AM

Report Criteria:

Report type: GL detail

GL Period	Check Issue Date	Check Number	Vendor Number	Payee	Description	Check Amount
7457						
04/14	04/09/2014	17457	62569	CITY OF LA HABRA PLANNING DEPAR	PLANNING DEPARTMENT FEES	449.55-
ī	otal 17457:					449.55-
17875 04/14	04/01/2014	17875	4070	AMERICAN EXPRESS	CONFERENCE & MEETINGS	943.48
04/14	04/01/2014	17875		AMERICAN EXPRESS	CONFERENCE & MEETINGS	2,684.14
04/14	04/01/2014	17875	1070	AMERICAN EXPRESS	CONFERENCE & MEETINGS	193.61
04/14	04/01/2014	17875		AMERICAN EXPRESS	CONFERENCE & MEETINGS	75.00
Ť	otal 17875;					3,896:23
7876						
04/14	04/01/2014	17876	62492	ASSURANT EMPLOYEE BENEFITS	EMPLOYEES BENEFITS-LIFE	184.80
04/14	04/01/2014	17876		ASSURANT EMPLOYEE BENEFITS	SHORT/LONG TERM DISABILITY	965.77
Т	otal 17876:					1,150.57
7877	04/04/2044	47077	400	AT&T MOBILITY	MOBILE PHONES, IPADS	2,099.96
04/14	04/01/2014	17877	400	ATAT MODILITY	WOBILE PHONES, IPAGS	578850538405
т	otal 17877:					2,099.96
7878 04/14	04/01/2014	17878	62529	AZTECA SYSTEMS INC	CITYWORKS ANNUAL UPDATE & SUPPORT SOFT	8,250.00
Т	otal 17878;					8,250.00
7879						
04/14	04/01/2014	17879	62534	CINTAS DOCUMENT MANAGEMENT	SHREDDING SERVICE	40.00
Т	otal 17879:					40.00
7880						
04/14	04/01/2014	17880	1900	CLINICAL LAB OF S B	WATER SAMPLES	1,135.00
T	otal 17880:					1,135.00
7881						
04/14	04/01/2014	17881	62439	CVSTRATEGIES	COMMUNICATION SERVICES	2,568.77
т	otal 17881:				ä	2,568.77
7882						
04/14	04/01/2014	17882	2125	DANIELS TIRE SERVICE	FLAT REPAIR #15	20.00
Т	otal 17882:				2	20.00
7883	04/04/004	47000	gnore	ELITE EQUIENTING	REPAIR CUTOFF SAW / REBUILD CARB. AND TUN	448.55
04/14	04/01/2014	17883	02301	ELITE EQUIPMENT INC.	THE PART OF THE PA	MANAGARA
T	otal 17883:					448.55

h	ROWL	ARITY	AMAR	CD	DICT	DICT
н	SCIVVE	PAINES.	WW.	LEIN.	LIGIT	100

Check Register - GL DETAILW/DESCRIPTION Check Issue Dates: 4/1/2014 - 4/30/2014

Page: 2 May 01, 2014 09:00AM

	Check Issue Dates: 4/1/2014 - 4/30/2014						
GL Period	Check Issue Date	Check Number	Vendor Number	Payee	Description	Check Amount	
17884 04/14	04/01/2014	17884	330	FUEL PRO INC	D/O INSPECTION	170.00	
т	otal 17884:					170,00	
17885							
04/14	04/01/2014	17885	5600	G M SAGER CONSTRUCTION	ASPHALT	700.50	
04/14	04/01/2014	17885		G M SAGER CONSTRUCTION	ASPHALT & CONCRETE	578.80	
04/14	04/01/2014	17885		G M SAGER CONSTRUCTION	ASPHALT & CONCRETE	3,435.80	
1	otal 17885:					4,715.10	
17886							
04/14	04/01/2014	17888	62259	HYDRO-SCAPE PRODUCTS, INC	SUPPLIES FOR RWD/LHHCWD INTERCONNECTIO	95.35	
04/14	04/01/2014	17888		HYDRO-SCAPE PRODUCTS, INC	SUPPLIES FOR RWD/LHHCWD INTERCONNECTIO	22.51	
Т	otal 17886:					117.88	
17887							
04/14	04/01/2014	17887	62435	INDUSTRY PUBLIC UTILITY COMMISS	PUMPING POWER-PUMPSTATION 2A	3,010.55	
T	otal 17887;					3,010.55	
17888							
04/14	04/01/2014	17888	244	INFOSEND INC	BILLING SERVICE	3,057.21	
Т	otal 17888;					3,057.21	
17889							
04/14	04/01/2014	17889	62226	INLAND DESERT SECURITY &	ANSWERING SERVICE	329.10	
T	otal 17889;					329.10	
17890							
04/14	04/01/2014	17890	3365	LIEBERT CASSIDY & WHITMORE	PROFESSIONAL SVC-PERSONNEL RULES	450.00	
T	otal 17890;					450.00	
17891							
04/14	04/01/2014	17891	257	MCMASTER-CARR SUPPLY CO	SUPPLIES FOR RWD/LHHCWD INTERCONNECTIO	108.61	
04/14		17891	9.50	MCMASTER-CARR SUPPLY CO	SUPPLIES FOR RWD/LHHCWD INTERCONNECTIO	38.46	
04/14	04/01/2014	17891		MCMASTER-CARR SUPPLY CO	TOOLS & SUPPLIES	131.89	
04/14	04/01/2014	17891		MCMASTER-CARR SUPPLY CO	TOOLS & SUPPLIES	124.49	
04/14	04/01/2014	17891		MCMASTER-CARR SUPPLY CO	CREDIT MEMO	109.55-	
Te	otal 17891:					291.90	
17892							
04/14	04/01/2014	17892	62448	PARS	GASBY 45 MANAGEMENT FEE	300.00	
Te	otal 17892:					300.00	
17893							
	04/01/2014	17893	46201	PITNEY BOWES GLOBAL FINANCIAL	POSTAGE METER-LEASING CHARGE	263.26	
04/14							

DOME	AKID	MAKED	DISTRICT
PELIVEL	ALC: U	VVAILER	DISTRICT

Check Register - GL DETAILW/DESCRIPTION Check Issue Dates: 4/1/2014 - 4/30/2014

Page: 3 May 01, 2014 09:00AM

17894 04/14	- 0		Number	Payce		Amount
	04/01/2014	17894	5100	PUENTE READY MIX INC	WASH CONCRETE SAND	752.48
T	otal 17894:					752.48
7895						
04/14	04/01/2014	17895	5740	QUINN POWER SYSTEM	CAT TRACTOR	872.50
ा	otal 17895;					872,50
7000						
7896 04/14	04/01/2014	17896	62447	REEB GOVERNMENT RELATIONS LLC	LOBBYIST	1,500.00
T	otal 17896;					1,500.00
7807						
17897 04/14	04/01/2014	17897	62502	S & J SUPPLY COMPANY, INC	6" FLEX COUPLING WITH EPOXY	670.00
04/14	04/01/2014	17897		S & J SUPPLY COMPANY, INC	6" TOP BOLT FLEX COUPLING	300.10
04/14	04/01/2014	17897		S & J SUPPLY COMPANY, INC	C865CCDC8 CLOW 885 FIRE HYD DC 8H PENT 1-1/	10,022.40
04/14	04/01/2014	17897		S & J SUPPLY COMPANY, INC	C850CCDC8 CLOW 850 FIRE HYD DC 8H PENT 1-1/	6,562,26
04/14	04/01/2014	17897	1573F	S & J SUPPLY COMPANY, INC	AD040P01WS 1" ARI AV/AR VLV	4,968.00
04/14	04/01/2014	17897		S & J SUPPLY COMPANY, INC	JE1527W07 3/4" NO LEAD FIP AMS JONES	573.12
04/14	04/01/2014	17897		S & J SUPPLY COMPANY, INC	JE2609SG1 1" E2809SG NO LEAD CTSXCTS CPLG	394.32
04/14	04/01/2014	17897		S & J SUPPLY COMPANY, INC	JE4201WSG1 1" E4201WSG NO LEAD CTS	526.56
04/14	04/01/2014	17897		S & J SUPPLY COMPANY, INC	JE3403SG1 1" E3403SG NO LEAD	489.72
04/14	04/01/2014	17897		S & J SUPPLY COMPANY, INC	JE2609SG15 1-1/2" COUP CTS SG COMP	694.92
04/14	04/01/2014	17897		S & J SUPPLY COMPANY, INC	JE4205WSG15 1-1/2" E-4205 AMS NO LEAD	305.84
04/14	04/01/2014	17897	2000000	S & J SUPPLY COMPANY, INC	JE2609SG2 2" E2809SG NO LEAD CTS X CTS CPLG	1,053.00
04/14	04/01/2014	17897	62502	S & J SUPPLY COMPANY, INC	MGL07116 3/4" X 1/16" LTHR MTR GSKT	85.00
04/14	04/01/2014	17897	62502	S & J SUPPLY COMPANY, INC	KS1100 1" X 100 TYPE K SOFT COPPER	1,522.80
04/14	04/01/2014	17897	62502	S & J SUPPLY COMPANY, INC	AERVOE MARKING PAINT 20 OZ BLUE #203	94.80
04/14	04/01/2014	17897	62502	S & J SUPPLY COMPANY, INC	AERVOE MARKING PAINT 20 OZ BLACK	2,508.01
04/14	04/01/2014	17897	62502	S & J SUPPLY COMPANY, INC	JE3403SG07 3/4" NO LEAD CORP MIPT X CTS SG C	352,51
04/14	04/01/2014	17897	62502	S & J SUPPLY COMPANY, INC	HBML248 6" X 24" DI MJ HYD BURY	224.00
04/14	04/01/2014	17897	62502	S & J SUPPLY COMPANY, INC	E1106DEC 6" EBAA MEGA LUG KIT F/DI	42.00
04/14	04/01/2014	17897	62502	S & J SUPPLY COMPANY, INC	MJTBSS3435 3/4" X 3-1/2" T316 SS	69.72
To	otal 17897:				1	31,459.08
7898					THE PARTY OF THE PROPERTY OF THE PARTY OF TH	4 007 50
04/14	04/01/2014	17898	62249	SECURE SITE SOLUTIONS INC	50% UPGRADE VIDEO CARD PRINTER TO WINDO	1,267.50
To	otal 17898:				8	1,267.50
7899				South Valle Victoria Victoria Victoria	***************************************	
04/14	04/01/2014	17899	62481	STAPLES ADVANTAGE	OFFICE SUPPLIES	113,87
Te	otal 17899:				9	113.87
7900		7622500	10000		INTERNET & DATA	1,168.01
04/14	04/01/2014	17900	62501	TW TELECOM	INTERNET & DATA	((0108850))
To	otal 17900:				i de la companya de	1,168.01
7901 04/14	04/01/2014	17901	62017	UNITED STATES TREASURY	TAX PAYMENT	33.04

ROWLA	ND WATER (DISTRICT	X	Check Register - GL D Check Issue Dates:	May 01, 2014	Page: 09:00AM	
GL Period	Check Issue Date	Check Number	Vendor Number	Payee	Description	Check Amount	
T	otal 17901;					33.04	
179 02 04/14	04/01/2014	17902	323	UPS	POSTAGE	16.43	
ī	otal 17902;					16.43	
17903							
04/14	04/01/2014	17903	2550	VERIZON CALIFORNIA	PHONE SERVICE	540.49	
T	otal 17903:					640.49	
17904							
04/14	04/01/2014	17904	65976	W A RASIC CONSTRUCTION CO INC	RELOCATE FDC 18738 SAN JOSE	10,308.00	
04/14	04/01/2014	17904	30523	W A RASIC CONSTRUCTION CO INC	FH RELOCATION E/S OF CHARLIE FH RELOCATION W/S OF CHARLIE	13,653,00 13,653,00	
04/14	04/01/2014	17904	382	W A RASIC CONSTRUCTION CO INC	FH RELOCATION W/S OF CHARLIE		
ŧτ	otal 17904:					37,614.00	
17905	/ 2/ 008998288611		205	WARREN OR VINION	EMPLOYEE ABSENCE REQUEST-QUANTITY 2000	118.96	
04/14	04/01/2014	17905	205	WARREN GRAPHICS	EMPLOTEE ABSENCE REQUEST-QUANTITY 2000	110.00	
Т	otal 17905:					118,96	
17906		C-17.1	107215		WATER SAMPLES	615.00	
04/14	04/01/2014	17906	62429	WECK LABORATORIES INC	WATER SAMPLES		
Т	otal 17906:					615.00	
17907	710800-10080-015		/1201207	The second secon	8212A0919L1100F0 COMPOSITE SOLENOID / OPE	266.00	
04/14	04/01/2014	17907		WESTERN WATER WORKS SUPPLY WESTERN WATER WORKS SUPPLY	8212/A02L1100F2 COMPOSITE SOLENOID / CLOS	494.00	
	04/01/2014	17907 17907		WESTERN WATER WORKS SUPPLY	TAX	68.40	
т	otal 17907:					828.40	
17908							
04/14	04/01/2014	17908	62084	WESTIN ENGINEERING INC	ENGINEERING-CMMS IMPLEMENTATION	21,505.00	
T	otal 17908;					21,505.00	
17909						(CO. 1804) A	
04/14	04/01/2014	17909	321	WIENHOFF DRUG TESTING INC	RANDOM DRUG TESTING	65.00	
						00.00	

Allen Tel CAT 5E VIP-3ft blu

Foot Stand/Wallmount

Bogen PWR supply 24V 3 wire

2014 F-150 VIN-1FTMF1CM8EKD94184

Total 17909:

Total 17910:

04/14 04/01/2014 17911

04/14 04/01/2014 17910 62568 XCEPTIONAL NETWORKS, INC

04/14 04/01/2014 17910 62568 XCEPTIONAL NETWORKS, INC

04/14 04/01/2014 17910 62568 XCEPTIONAL NETWORKS, INC

1754 ED BUTTS FORD

17910

17911

65.00

216,43

69,38 169.56

455.37

22,983.23

ROWLA	ND WATER	TAILW/DESCRIPTION 8/1/2014 - 4/30/2014	Page: May 01, 2014 09:00AN			
GL Period	Check Issue Date	Check Number	Vendor Number	Payee	Description	Check Amount
т	otal 17911;					22,983.23
17912						
04/14	04/01/2014	17912	1754	ED BUTTS FORD	2014 F-150 VIN-1FTMF1CM4EKD94182	22,983.23
Ţ	otal 17912:					22,983.23
17913						
04/14	04/01/2014	17913	1754	ED BUTTS FORD	2014 F-150 VIN-1FTMF1CM2EKD94181	22,983.23
т	otal 17913:					22,983.23
17914						
04/14	04/01/2014	17914	1754	ED BUTTS FORD	2014 F-150 VIN-1FTMF1CM6EKD94183	22,983.23
т	otal 17914:					22,983,23
17920						THE CONTRACT
04/14	04/09/2014	17920	3375	ANTHONY LIMA	MILEAGE REIMBURSEMENT	145.52
Т	otal 17920:					145.52
17921						V609400
04/14	04/09/2014	17921	62233	JOHN BELLAH	MILEAGE REIMBURSMENT	95.00
T	otal 17921:					95.00
17922 04/14	04/09/2014	17922	3360	ROBERT LEWIS	MILEAGE REIMBURSEMENT	116.48
		11022	3300	NOBERI LEVIIO	mile de nemos.	116.48
10	otal 17922;					
17923			10110111	Salis Sistemative Strates	70070W827430072W8284034	400.07
10000	04/09/2014	17923 17923		SZU-PEI LU-YANG SZU-PEI LU-YANG	MILEAGE REIMBURSEMENT MILEAGE REIMBURSEMENT	138.97 138.97-
	otal 17923;		02070	020 (2) 20 (7)	2000 Televis - 1 - 1 - 1 - 1 - 1 - 1 - 1 - 1 - 1 -	.00
	Utal 11925.					
17924						400.05
04/14	04/09/2014	17924		TERESA RIOS TERESA RIOS	REIMBURSEABLE EXPENSE-CUEMA CONFERENC REIMBURSEABLE EXPENSE-CUEMA CONFERENC	129.65 129.65-
	otal 17924:	11.024	02400	LINGON NICO		.00
:10	Otal 17824.					373
17925	*****	****		OWI OF LIT VANO	MILEAGE REIMBURSEMENT	138.97
04/14	04/09/2014	17925	62045	SZU-PEI LU-YANG	MILEAGE REIMBURSEMENT	00000000000
Т	otal 17925;					138,97
17926 04/14	04/09/2014	17926	62486	TERESA RIOS	REIMBURSEABLE EXPENSE-CUEMA CONFERENC	129.85
T	otal 17926:					129.65
17927	04/10/2014	17927		ACWA JOINT POWERS INSURANCE A		14,087.00

ROWL	IND WATER	DETAILW/DESCRIPTION as: 4/1/2014 - 4/30/2014	Page: May 01, 2014 09:00/			
GL Period	Check Issue Date	Check Number	Vendor Number	Payee	Description	Check Amount
3						
া	otal 17927:				a a	14,087.00
17928						
04/14	04/10/2014	17928	1000	ACWA/JPIA	EMPLOYEE HEALTH BENEFITS	43,767.34
04/14	04/10/2014	17928	1000	ACWA/JPIA	EMPLOYEE VISION BENEFITS	614.22
04/14	04/10/2014	17928	1000	ACWA/JPIA	EMPLOYEE ASSISTANCE PROGRAM	63,25
04/14	04/10/2014	17928	1000	ACWA/JPIA	RETIREES HEALTH BENEFITS	9,517,30
ा	otal 17928:				a	53,962,11
7929	artic bondres vocas					(at a
04/14	04/10/2014	17929	4600	AIRGAS USA LLC	TOOLS & SUPPLIES	21.88
04/14	04/10/2014	17929	4600	AIRGAS USA LLC	TOOLS & SUPPLIES	43.60
04/14	04/10/2014	17929	4600	AIRGAS USA LLC	TOOLS & SUPPLIES	49.34
ा	otal 17929:				9	114.82
7930	14.00 100 000 000 000 000 000 000 000 000	- T201-000	77.05825		Detailer up a Til Oparetto	4 045 00
04/14	04/10/2014	17930	1625	ANTHEM BLUE CROSS	RETIREE HEALTH BENEFITS	1,615.96
7	otal 17930:				9	1,615.96
7931		47004	00570	ARCADIA RECLAMATION INC	HAULING DIRT	140.00
04/14 04/14	04/10/2014	17931 17931		ARCADIA RECLAMATION INC	HAULING DIRT	140,00
Т	otal 17931;					280.00
7932						
04/14	04/10/2014	17932	62524	BRITTNIE VAN DE CAR	MILEAGE REIMBURSEMENT	33.60
T	otal 17932:				2	33.60
7933						
04/14	04/10/2014	17933	6966	CINTAS CORPORATION LOC 693	UNIFORM RENTAL	2,151.01
Т	otal 17933;				a a	2,151.01
7934				************	WIT.	1,248.00
04/14	04/10/2014	17934	62544	CPC SYSTEMS, INC	Startup	
T	otal 17934:				*	1,248.00
7935	CATTAND DESCRIPTION	: c-ixpar	Mar	DANIEL WARREN	DEMANDED AND E EVENUE DIMINED VACTED HAND	38.88
04/14	04/10/2014	17935	29	DANIEL WARREN	REIMBURSABLE EXPENSE-DINNER (AFTER HOUR	30,00
1	otal 17935:					38,88
7936						Salaharan Salaha
04/14	04/10/2014	17936	15	DAVE SHUBIN	REIMBURSEMENT-WORK BOOTS	108.99
Ţ	otal 17936:					108.99
7937						1120122
04/14	04/10/2014	17937	16	DAVE WARREN	REIMBURSABLE EXPENSE-WATEREUSE CONF	51.25

ROWLAND WATER DISTRICT

Check Register - GL DETAILW/DESCRIPTION Check Issue Dates: 4/1/2014 - 4/30/2014

Page: 7 May 01, 2014 09:00AM

Check Description Vendor GI. Check Check Amount Issue Date Number Number Payee Period 51.25 Total 17937: 17938 MILEAGE REIMBURSEMENT 73.92 33 DUSTIN T MOISIO 04/14 04/10/2014 17938 REIMBURSABLE EXPENSE-CONFERENCE 51,30 04/10/2014 17938 33 DUSTIN T MOISIO 04/14 REIMBURSABLE EXPENSE-SAFE COMMUNITIES E 17.00 04/10/2014 17938 33 DUSTIN T MOISIO 04/14 142.22 Total 17938: 17939 15.00 REIMBURSEABLE EXPENSE-CALWARN MEETING 17939 24 ERIC S HALL 04/10/2014 04/14 15.00 Total 17939: 17940 MATERIAL FOR RWD/LHHCWD INTERCONNECTIO 145.77 62526 HARRINGTON INDUSTRIAL PLASTICS 04/14 04/10/2014 17940 1,044.35 MATERIAL FOR RWD/LHHCWD INTERCONNECTIO 62528 HARRINGTON INDUSTRIAL PLASTICS 04/14 04/10/2014 17940 1,190.12 Total 17940: 17941 266.98 04/10/2014 17941 379 HIGHROAD INFORMATION TECHNOL **NEW MONITOR** 04/14 1.690.90 NEW PC 17941 379 HIGHROAD INFORMATION TECHNOL 04/10/2014 04/14 2.457.95 ANTIVIRUS SOFTWARE RENEWAL 1 YEAR 379 HIGHROAD INFORMATION TECHNOL 17941 04/14 04/10/2014 DOMAIN RENEWAL-WEBSITE 109.00 379 HIGHROAD INFORMATION TECHNOL 04/14 04/10/2014 17941 1,690,59 379 HIGHROAD INFORMATION TECHNOL SERVER SOFTWARE 04/14 04/10/2014 17941 379 HIGHROAD INFORMATION TECHNOL RACK PARTS & NETWORK SWITCHES FOR PHON 1,391.15 04/14 04/10/2014 17941 2,500.00 379 HIGHROAD INFORMATION TECHNOL CABLING FOR PHONE SYSTEM 04/10/2014 17941 04/14 BACKUP SOFTWARE SERVERS 4,087.50 379 HIGHROAD INFORMATION TECHNOL 04/10/2014 17941 04/14 HARD DRIVE & RAM FOR SERVER 2,197.75 04/10/2014 17941 379 HIGHROAD INFORMATION TECHNOL 04/14 16,391.82 Total 17941: 17942 139.64 2724 HOME DEPOT CREDIT SERVICES MATERIAL & SUPPLIES 04/10/2014 17942 04/14 2724 HOME DEPOT CREDIT SERVICES MATERIAL & SUPPLIES 451.87 17942 04/14 04/10/2014 277.50 2724 HOME DEPOT CREDIT SERVICES MATERIAL & SUPPLIES 04/14 04/10/2014 17942 2724 HOME DEPOT CREDIT SERVICES 20.57 MATERIAL & SUPPLIES 04/14 04/10/2014 17942 889.58 Total 17942: 17943 14.28 **TOOLS & SUPPLIES** 62259 HYDRO-SCAPE PRODUCTS, INC. 04/14 04/10/2014 17943 SEE ATTACHED: PROPOSALS B1-1403-002 1,168.19 HYDRO-SCAPE PRODUCTS, INC. 04/10/2014 17943 62259 04/14 12.62 **TOOLS & SUPPLIES** 62259 HYDRO-SCAPE PRODUCTS, INC. 04/14 04/10/2014 17943 71.16 62259 HYDRO-SCAPE PRODUCTS, INC. **TOOLS & SUPPLIES** 17943 04/14 04/10/2014 8.95 **TOOLS & SUPPLIES** 17943 62259 HYDRO-SCAPE PRODUCTS, INC. 04/10/2014 04/14 1.275.20 Total 17943: 17944 1,829.41 BILLING SERVICE 244 INFOSENDING 04/10/2014 17944 04/14 1,829.41 Total 17944:

ROWLAND WATER DISTRICT Check Register - GL DETAILW/DESCRIPTION Check Issue Dates: 4/1/2014 - 4/30/2014							
GL Period	Check Issue Date	Check Number	Vendor Number	Payee	Description	Check Amount	
17945 04/14	04/10/2014	17945	397	JANET MORNINGSTAR	LEGAL FEES	2,162.50	
1	otal 17945:					2,162.50	
.70.40							
17946 04/14	04/10/2014	17946	62088	LILLESTRAND LEADERSHIP CONSUL	CONSULTING SERVICES-COACHING	1,648.87	
1	otal 17946;					1,648.87	
7947							
04/14	04/10/2014	17947	62574	MYSTIC LAMINATING	Cabinet Board Room	615.00	
04/14	04/10/2014	17947	62574	MYSTIC LAMINATING	Cabinets in Copy Room	1,390.00	
1	otal 17947:					2,005.00	
17948 04/14	04/10/2014	17948	82082	ROBERT LEAMY	MILEAGE REIMBURSEMENT	110.18	
	otal 17948:	17040	02002	NOBERI LEAMI	MILEAGE NEIMOONGEMENT	110.18	
7949						5-0/2192	
04/14	04/10/2014	17949	62168	SO CAL GAS CO	GAS UTILITY BILL-2505 ARTIGAS	54.55	
1	otal 17949:					54.55	
7950					hiteory restricting respective	7:0/02-01007	
04/14	04/10/2014	17950	6300	STATE OF CALIFORNIA-EDD	UNEMPLOYMENT INSURANCE	10,472.67	
Т	otal 17950;					10,472.67	
7951							
04/14	04/10/2014	17951	35	TERESA M RYAN	MILEAGE REIMBURSEMENT	82.49	
Œ	otal 17951:					82.49	
7952 04/14	04/10/2014	17952	62521	TRIPEPI SMITH & ASSOCIATES	WEBSITE MONTHLY MAINTENANCE SUPPORT	300.00	
		17502	02021	THE LET ON THE ADDOCUTED	VIEDNIE MONTHE MANAGE SON TOTAL	300.00	
9.8	otal 17952:					300.00	
7953 04/14	04/10/2014	17953	323	UPS	POSTAGE	9.47	
	otal 17953;					9,47	
	A.M. 11 4441						
7954	04/40/0044	47004	60500	XCEPTIONAL NETWORKS, INC	Invoice 5491	16,553.04	
04/14	04/10/2014	17954 17954		XCEPTIONAL NETWORKS, INC XCEPTIONAL NETWORKS, INC	Installation of System	9,187.50	
04/14 04/14	04/10/2014 04/10/2014	17954		XCEPTIONAL NETWORKS, INC	Power Transformer	239,80	
T	otal 17954:					25,980.34	
7955							
04/14	04/17/2014	17955	750	A & B ELECTRIC	CHECK BOOSTER STATION 2A-REPLACED TIME D	523.42	
04/14	04/17/2014	17955	750	A & B ELECTRIC	YARD-REMOVED & REPLACED WALL PACK LIGHT	6.942.99	

ROWL/	ND WATER	DISTRICT			ETAILW/DESCRIPTION 4/1/2014 - 4/30/2014	Pag May 01, 2014 09:
GL Perlod	Check Issue Date	Check Number	Vendor Number	Payee	Description	Check Amount
т	otal 17955:					7,466.41
17956						
04/14	04/17/2014	17958	4600	AIRGAS USA LLC	TANK RENTAL	60.07
7	otal 17956;					60.07
17957						
04/14	04/17/2014	17957	62250	AMERICAN BACKFLOW PREVENTION	MEMBERSHIP RENEWAL-ERIC HALL MEMBERSHIP RENEWAL-DAVE WARREN	65.00 65.00
04/14	04/17/2014	17957	62250	AMERICAN BACKFLOW PREVENTION	MEMBERORIF RENEWAL-DAVE WARMEN	-
T	otal 17957:					130,00
17958 04/14	04/17/2014	17958	1165	ANTIMITE TERMITE & PEST	MONTHLY PEST CONTROL SERVICE	105.00
т	otal 17958;					105.00
17959						-
04/14	04/17/2014	17959	3850	ATHENS SERVICES (MODERN SVC)	TRASH SERVICE	207.12
Т	otal 17959;					207.12
17960 04/14	04/17/2014	17960	62515	BLUETARP FINANCIAL	TOOLS & SUPPLIES	849,66
т	otal 17960;					849.66
17961						
04/14	04/17/2014	17961	62440	BNY MELLON N.A.	MANAGEMENT FEE	3,162.61
Ţ	otal 17961:					3,162.61
17962				Ohotensassivinsi nixovi ()		#1400 BD
04/14	04/17/2014	17962	403	CASELLE INC	CONTRACT SUPPORT CHARGES	1,166.00
T	otal 17962:					1,166.00
17963 04/14	04/17/2014	17963	62534	CINTAS DOCUMENT MANAGEMENT	SHREDDING SERVICE	40.00
т	otal 17963:					40.00
47004						
17964 04/14	04/17/2014	17964	62309	CITY OF INDUSTRY CITY HALL	RECYCLED WATER SYSTEM	2,856.74
т	otal 17964:					2,856.74
17965	04/47/2004	47005	1070	DATA QUICK INFORMATION SYSING	PROPERTY DATA INFO	100.00
04/14	04/17/2014	17985	1270	DATA GOIGH INFORMATION STOING	THAT PATT ASSUMED	100.00
100	otal 17965:					
17966		17968	0405	DEPARTMENT OF PUBLIC HEALTH	WATER SYSTEM FEES	12,480.00

ROWLAND WATER DISTRICT			Check Register - GL DETAILW/DESCRIPTION Check Issue Dates: 4/1/2014 - 4/30/2014					
GL Period	Check Issue Date	Check Number	Vendor Number	Payee	Description	Check Amount		
т	otal 17986:					12,480.00		
7967	eman.		2252	DUNCTO LANDOCATINO INC	GARDENING SERVICE	1,885.00		
04/14	04/17/2014	17967	2203	DUKE'S LANDSCAPING INC	SAIDENNO SERVICE	1,685.00		
1	otal 17987:					- HARAGA		
7968 04/14	04/17/2014	17968	62351	ELITE EQUIPMENT INC.	REPAIR ORDER-WILDEN DIAPHRAGM PUMP	673.04		
765	750 0000 0 1 4 4 0 0	11000	02331	LLITE EXCH MENT MO.		673.04		
T	otal 17968;					073.04		
7969								
04/14	04/17/2014	17969	62546	EMBROIDME	RWD-POLO SHIRTS	146,16		
Ţ	otal 17969:					146.16		
7970								
04/14	04/17/2014	17970	330	FUEL PRO INC	DO EMPLOYEE TRAINING	70.00		
04/14	04/17/2014	17970	330	FUEL PRO INC	D/O INSPECTION	170.00		
04/14	04/17/2014	17970	330	FUEL PRO INC	ANNUAL AOMD VAPOR TESTING	943.33		
Т	otal 17970:					1,183.33		
7971								
04/14	04/17/2014	17971	2600	HACH COMPANY	DPD TOTAL REAGENT DISPENSER #2802400	179.85		
04/14	04/17/2014	17971	2600	HACH COMPANY	NITROGEN-AMMONIA REAGENT #2668000	408.00		
04/14	04/17/2014	17971	100000000000000000000000000000000000000	HACH COMPANY	PH BUFFER 4 #2770020	63.90		
04/14	04/17/2014	17971	0.0001835330	HACH COMPANY	PH BUFFER 7 #2770120	63.90		
04/14	04/17/2014	17971		HACH COMPANY	PH BUFFER 10 #2770220	63.90		
04/14	04/17/2014	17971		HACH COMPANY	DPD FREE REAGENT DISPENSER #2802300	59.95 45.59		
04/14	04/17/2014	17971	0.000	HACH COMPANY	DPD FREE REFILL #2105560	140.00		
04/14	04/17/2014	17971		HACH COMPANY	SAMPLE CELL GLASS #2427606	77.25		
04/14	04/17/2014	17971		HACH COMPANY	SAMPLE CELL PLASTIC #4864302	167.85		
04/14	04/17/2014	17971		HACH COMPANY	MONOCLOR #2802299	83.18		
04/14	04/17/2014	17971	7.5555	HACH COMPANY	FREE AMMONIA #2877338	187.16		
04/14	04/17/2014	17971		HACH COMPANY	TAX	154.00		
04/14	04/17/2014	17971		HACH COMPANY HACH COMPANY	GEL STANDARD SET #2635300 TAX	13.88		
	otal 17971:					1,708.39		
7073								
7972 04/14	04/17/2014	17972	348	HDR ENGINEERING INC	MISC ENGINEERING-ON GOING RC WATER SUPP	954,70		
04/14	04/17/2014	17972		HDR ENGINEERING INC	MISC ENGINEERING-ON GOING POTABLE WATER	8,827.71		
	04/17/2014	17972		HDR ENGINEERING INC	MISC ENGINEERING-ON GOING POTABLE WATER	6,220,62		
т	otal 17972:					16,003,03		
7973								
04/14	04/17/2014	17973	244	INFOSEND ING	BILLING SERVICE	2,114.98		
ī	otal 17973;					2,114.98		
7974								
04/14	04/17/2014		00000	INLAND DESERT SECURITY &	ANSWERING SERVICE	422.10		

ROWLAND WATER DISTRICT				ETAILW/DESCRIPTION 4/1/2014 - 4/30/2014	Page: May 01, 2014 09:00A	
GL Period	Check Issue Date	Check Number	Vendor Number	Payce	Description	Check Amount
T	otal 17974:					422.10
17975						
04/14	04/17/2014	17975	6800	J G TUCKER & SONS	MSA 3200 FULL FACE RESPIRATOR M 10031309	405.00
04/14	04/17/2014	17975	6800	J G TUCKER & SONS	MSA 3200 FULL FACE RESPIRATOR L 10031341	135.00
04/14	04/17/2014	17975	6800	J G TUCKER & SONS	MSA SPECTACLE KIT	160.00
04/14	04/17/2014	17975	6800	J G TUCKER & SONS	MSA MULTI CARTRIDGE	198.00
04/14	04/17/2014	17975	6800	J G TUCKER & SONS	TAX	80.82
T	otal 17975:					978.82
7976						
04/14	04/17/2014	17976	62066	JANITORIAL SYSTEMS	MONTHLY JANITORIAL SERVICES	600.00
Т	otal 17976:					600.00
7977						
04/14	04/17/2014	17977	62327	MATHIS CONSULTING GROUP	CONSULTING SERVICES	1,125.00
04/14	04/17/2014	17977	62327	MATHIS CONSULTING GROUP	CONSULTING SERVICES	1,862.50
T	otal 17977:					2,987.50
17978						
04/14	04/17/2014	17978	257	MCMASTER-CARR SUPPLY CO	TOOLS & SUPPLIES	142.64
04/14	04/17/2014	17978	257	MCMASTER-CARR SUPPLY CO	TOOLS & SUPPLIES	205.49
04/14	04/17/2014	17978	257	MCMASTER-CARR SUPPLY CO	TOOLS & SUPPLIES	52.39
T	otal 17978:					400.52
7979						
04/14	04/17/2014	17979	189	NOBEL SYSTEMS	CITYWORKS INTEGRATION TO GEOVIEWER MOBI	17,500.00
04/14	04/17/2014	17979	189	NOBEL SYSTEMS	ADDING EASEMENTS TO DISTRICTS GIS SYSTEM	1,450.00
Т	otal 17979:					18,950.00
7980				CONTROL PART OF THE PROPERTY OF THE PARTY OF		
04/14	04/17/2014	17980	62377	OREILLY AUTOMOTIVE STORES INC	AUTO SUPPLIES	52.88
T	otal 17980;					52.88
7981						650,07299900
04/14	04/17/2014	17981	62125	PREMIER ACCESS	EMPLOYEES' DENTAL BENEFITS	3,448.69
04/14	04/17/2014	17981	62125	PREMIER ACCESS	RETIREES' DENTAL BENEFITS	498,53
T	otal 17981;					3,945.22
7982					record and the control of the contro	1000100000000
04/14	04/17/2014	17982	62562	RMC WATER AND ENVIRONMENT	PUENTE VALLEY OPERABLE UNIT SUPPLY FEASI	15,667.00
04/14	04/17/2014	17982		RMC WATER AND ENVIRONMENT	RWD RECYCLED WATER ON-CALL SERVICES	5,133.78
04/14	04/17/2014	17982	62562	RMC WATER AND ENVIRONMENT	RWD POTABLE WATER ONG-CALL SERVICES	3,708.50
09/14	(930.334005354)				Manager Control of the Control of th	

E1RVB EISEL 1R CONC VLV BOX

E1RCCW EISEL 1R CONC COVER M/WTR

80.00

58,28

17983

04/14 04/17/2014 17983 62502 S & J SUPPLY COMPANY, INC 04/14 04/17/2014 17983 62502 S & J SUPPLY COMPANY, INC

ROWL	AMID	3016 7	CO	DICT	DICT
PELIVOR	MINIO	VVAI	CIT.	LUGE	THE REAL PROPERTY.

Check Register - GL DETAILW/DESCRIPTION Check Issue Dates: 4/1/2014 - 4/30/2014

Page; 12 May 01, 2014 09:00AM

			Check Issue Dates: 4/1/2014 - 4/30/2014							
GL Period	Check Issue Date	Check Number	Vendor Number	Payee	Description	Check Amount				
04/14	04/17/2014	17983	62502	S & J SUPPLY COMPANY, INC	E1RCVCI2 EISEL 1R CI COVER MWTR	93.72				
ा	otal 17983:					229.98				
17984										
04/14	04/17/2014	17984	5800	SO CALIFORNIA EDISON	OFFICE & PUMPING POWER	13,698.82				
04/14	04/17/2014	17984	5800	SO CALIFORNIA EDISON	OFFICE & PUMPING POWER	1,522.09				
т	otal 17984:					15,220.91				
17985										
04/14	04/17/2014	17985	143	ST JOSEPH HERITAGE HEALTHCARE	RESPIRATORY QUESTIONAIRE & PULMONARY FU	300,00				
7	otal 17985:					300,00				
17986										
04/14	04/17/2014	17986	6950	UNDERGROUND SERVICE ALERT	SERVICE ALERT	166.50				
т	otal 17986:					166.50				
17987										
04/14	04/17/2014	17987	323	UPS	POSTAGE	68,20				
T	otal 17987;					68.20				
17988					We shall a management the extra later.	200.27				
04/14	04/17/2014	17988	62353	VERIZON BUSINESS	PHONE SYSTEM-VOIP/VOICE LINE	894.44				
T	otal 17988;					894.44				
17989										
04/14	04/17/2014	17989	62462	VERIZON CONFERENCING	CONFERENCE CALLING	318.12				
T	otal 17989;				5	318.12				
17990										
04/14	04/17/2014	17990	7700	WALNUT VALLEY WATER DISTRICT	RECLAIMED WATER	463.73				
T	otal 17990:				i i	463.73				
17991										
04/14	04/17/2014	17991	205	WARREN GRAPHICS	DROUGHT BROCHURES	2,322.00				
Т	otal 17991:				3	2,322.00				
17992										
04/14	04/17/2014	17992	62568	XCEPTIONAL NETWORKS, INC	PROFESSIONAL SERVICES-PHONE OUTAGE	481.25				
T	otal 17992:				5	481.25				
17993										
04/14	04/21/2014	17993	4750	PWR JT WATER LINE COMMISSION	422 AC FT-FEB 2014 WATER	369,260,00				
04/14	04/21/2014	17993	4750	PWR JT WATER LINE COMMISSION	MWD CAPACITY RESERVATION CHARGE	8,473.97				
04/14	04/21/2014	17993	4750	PWR JT WATER LINE COMMISSION	TVMWD CONNECTED CAPACITY CHARGE	1,066.91				
04/14	04/21/2014	17993		PWR JT WATER LINE COMMISSION	TVMWD WATER USE CHARGE	2,544.60				
04/14	04/21/2014	17993	1000000	PWR JT WATER LINE COMMISSION	TVMWD WATER USE CHARGE ADJUSTMENT	154.05-				

ROWLA	ND WATER	DISTRICT		Check Register - GL DE Check Issue Dates:	1 C.	Page: 13 May 01, 2014 09:00AM
GL Period	Check Issue Date	Check Number	Vendor Number	Payee	Description	Check Amount
1	otal 17993:					381,181.43
18002						
04/14	04/24/2014	18002	62492	ASSURANT EMPLOYEE BENEFITS	EMPLOYEES BENEFITS-LIFE	201.98
04/14	04/24/2014	18002		ASSURANT EMPLOYEE BENEFITS	SHORT/LONG TERM DISABILITY	1,061.25
T	otal 18002:					1,263.21
18003						
04/14	04/24/2014	18003	400	AT&T MOBILITY	MOBILE PHONES, IPADS	2,107.07
т	otal 18003:					2,107.07
40004						
18004 04/14	04/24/2014	18004	1600	B & K ELECTRIC WHOLESALE	SUPPLIES FOR RES	11.43
т	otal 18004:					11.43
40005						
18005 04/14	04/24/2014	18005	1476	BUSINESS CARD (VISA)	CONFERENCE & MISC EXPENSES	282.50
04/14	04/24/2014	18005		BUSINESS CARD (VISA)	CONFERENCE & MISC EXPENSES	1,900.00
04/14	04/24/2014	18005	1476	BUSINESS CARD (VISA)	CONFERENCE & MISC EXPENSES	716.25
04/14	04/24/2014	18005	2000	BUSINESS CARD (VISA)	CONFERENCE & MISC EXPENSES	110.77
04/14	04/24/2014	18005	1476		CONFERENCE & MISC EXPENSES	82.30
04/14	04/24/2014	18005		BUSINESS CARD (VISA)	CONFERENCE & MISC EXPENSES	104.50
Т	otal 18005;					3,176,32
18006						
04/14	04/24/2014	18006	62071	CALIFORNIA LIVING INC	INTERIOR PLANT MAINTENANCE	430.00
ा	otal 18006;					430.00
18007						
04/14	04/24/2014	18007	371	CIVILTEC ENGINEERING INC	ENGINEERING-RWD/CDWD	6,717.50
T	otal 18007:					6,717.50
18008						
	04/24/2014	18008	2075	CROCKER SIGNS & SCREEN PRINTIN	ONE SPIN PER PERSON SIGN	44.04
T	otal 18008:					44.04
18009						
04/14	04/24/2014	18009	5800	G M SAGER CONSTRUCTION	CONCRETE	1,256.60
04/14	04/24/2014	18009	5800	G M SAGER CONSTRUCTION	CONCRETE	1,688.00
ETO	otal 18009:					2,944,60
18010						
04/14	04/24/2014	18010	9155	GRAND CENTRAL RECYCLING	CRUSHED MIXED BASE	198.07
T	otal 18010:					198.07
18011						
04/14	04/24/2014	18011	379	HIGHROAD INFORMATION TECHNOL	HARDWARE	490,50

ROW	AND	WATER	DISTRIC	Т

Check Register - GL DETAILW/DESCRIPTION Check Issue Dates: 4/1/2014 - 4/30/2014

Page: 14 May 01, 2014 09:00AM

				Official todale Dates.	10 11 16 16 17 18 18 18 18 18 18 18 18 18 18 18 18 18	may or, Los
GL Period	Check Issue Date	Check Number	Vendor Number	Payee	Description	Check Amount
0414.4	04/24/2014	10011	270	HIGHROAD INFORMATION TECHNOL	DATA CENTER	2,557.00
04/14	04/24/2014	18011	379	HIGHROAD INFORMATION TECHNOL	MANAGED SERVICES	4,416.67
Barra.	0112112011	10011	979	morno, an order to the control		Printerior and
Т	otal 18011:				e	7,464.17
18012	10000000000000			Charles acter appearance	TAGLE A GUDDI IFO	1.77
04/14	04/24/2014	18012		HYDRO-SCAPE PRODUCTS, INC	TOOLS & SUPPLIES TOOLS & SUPPLIES	36.22
04/14	04/24/2014	18012	62259	HYDRO-SCAPE PRODUCTS, INC	TOOLS & SUPPLIES	99.66
T	otal 18012:				a	37,99
18013						
04/14	04/24/2014	18013	62435	INDUSTRY PUBLIC UTILITY COMMISS	PUMPING POWER-PUMPSTATION 2A	3,237.71
7	otal 18013;				i i	3,237.71
18014						
04/14	04/24/2014	18014	244	INFOSEND INC	BILLING SERVICE	1,696.27
Т	otal 18014;					1,696.27
18015						
04/14	04/24/2014	18015	62476	NETWORKFLEET INC	MONTHLY SERVICE	399.20
Т	otal 18015;					399,20
18016	0110110011	10010	2050	NEW PIG	TOOLS & SUPPLIES	42.70
04/14	04/24/2014	18016	3902	NEW PIG	TOOLS & SUFFCIES	42.70
Т	otal 18016;				ä	42.70
18017						
04/14	04/24/2014	18017		PETTY CASH	MISC EXPENSES	102.25
04/14	04/24/2014	18017	4500	PETTY CASH	MISC EXPENSES	63.80
T	otal 18017:					166.05
18018						
04/14	04/24/2014	18018	5000	PUENTE BASIN WATER AGENCY	ASSESSMENT FOR WATER USAGE	10.25
04/14	04/24/2014	18018	5000	PUENTE BASIN WATER AGENCY	ASSESSMENT FOR CONSULTING FEES FOR SIX B	5,779.38
04/14	04/24/2014	18018		PUENTE BASIN WATER AGENCY	ASSESSMENT FOR PROJECT PB13-0003	12,500.12
04/14	04/24/2014	18018	12723	PUENTE BASIN WATER AGENCY	ASSESSMENT FOR PROFESSIONAL FEES	6,556.40
04/14	04/24/2014	18018		PUENTE BASIN WATER AGENCY	ASSESSMENT FOR WATER USAGE	317.04
04/14	04/24/2014	18018		PUENTE BASIN WATER AGENCY	ASSESSMENT FOR WATER USAGE	49.25
04/14	04/24/2014	18018 18018		PUENTE BASIN WATER AGENCY PUENTE BASIN WATER AGENCY	ASSESSMENT FOR PROFESSIONAL FEES ASSESSMENT FOR ATTORNEY FEE	3,458.33 783.75
	otal 18018:					29,454.52
4004-						
18019 04/14	04/24/2014	18019	339	SCWUA	RESERVATION (6)	150.00
т	otal 18019:				, and a second s	150.00
10000						
18020 04/14	04/24/2014	18020	82249	SECURE SITE SOLUTIONS INC	SYSTEM MAINTENANCE	1,989.00

ROWL	AND WATER I	DISTRICT	2	Check Register - GL DE Check Issue Dates:		Page; 15 May 01, 2014 09:00AM
GL Period	Check Issue Date	Check Number	Vendor Number	Payee	Description	Check Amount
T	otal 18020:					1,989.00
18021 04/14	04/24/2014	18021	3550	SOUTHERN COUNTIES FUELS	DIESEL CLEAR	1,098.98
T	otal 18021:					1,098.98
18022 04/14	04/24/2014	18022	8075	STAPLES CREDIT PLAN	OFFICE SUPPLIES	205,28
т	otal 18022:					205.28
18023 04/14	04/24/2014	18023	62154	UNITED BROTHERS MOTOR GROUP I	MAINTENANCE TRUCK 9, 19	136.11
т	otal 18023:					136.11
18024 04/14	04/24/2014	18024	2550	VERIZON CALIFORNIA	PHONE SERVICE	547:27
т	otal 18024;					547.27
18025 04/14	04/24/2014	18025	62084	WESTIN ENGINEERING INC	ENGINEERING-CMMS IMPLEMENTATION	17,155.00
т	otal 18025;					17,155.00
18026 04/14	04/24/2014	18026	339	SCWUA	RESERVATION (1)	25.00
т	otal 18026;					25.00
18041 04/14	04/25/2014	18041	62563	CENTRAL BASIN WATER ASSOCIATIO	ANNUAL MEMBERSHIP MEETING-RESERVATION (50.00
т	otal 18041;					50.00
18042 04/14	04/25/2014	18042	62227	KIWANIS CLUB OF HACIENDA HEIGH	SPONSORSHIP-RIBFEST 2014/SCHOLARSHIP DIN	250.00
T	otal 18042;					250.00
18043 04/14 04/14	04/30/2014	18043 18043		AMERICAN EXPRESS AMERICAN EXPRESS	CONFERENCE & MISC EXPENSES CONFERENCE & MISC EXPENSES	300.60 37.50
04/14	04/30/2014	18043		AMERICAN EXPRESS	CONFERENCE & MISC EXPENSES	1,211.62
T	otal 18043:					1,549.72
18044 04/14	04/30/2014	18044	62554	APPLIED TECHNOLOGY GROUP	RADIO PREVENTIVE MAINTENANCE / TROUBLESH	3,212.88
т	otal 18044:					3,212.88
18045	04/30/2014	18045	62576	ARCADIA RECLAMATION INC	HAULING DIRT	80.00

ROWLA	ND WATER I	DISTRICT		Check Register - GL DE Check Issue Dates:		Page: May 01, 2014 09:00AI
GL Period	Check Issue Date	Check Number	Vendor Number	Payee	Description	Check Amount
04/14	04/30/2014	18045	82576	ARCADIA RECLAMATION INC	HAULING DIRT	80,00
04/14	04/30/2014	18045	82576	ARCADIA RECLAMATION INC	HAULING DIRT	80.00
04/14	04/30/2014	18045	62576	ARCADIA RECLAMATION INC	HAULING DIRT	80.00
Т	otal 18045:					320,00
18046						
04/14	04/30/2014	18046	1400	BADGER METER INC	#25 ORION MODULES	6,374.21
Т	otal 18046:					6,374.21
18047	19000H Z654W6-	ZOWOWE :	. =66.0363		AND READ OF MOUNDOFMENT	12.32
04/14	04/30/2014	18047	62524	BRITTNIE VAN DE CAR	MILEAGE REIMBURSEMENT	12.02
Т	otal 18047;					12.32
8048	5.6.200000000	- 70000	22332		DEMONIDERATION DOOLS	119.90
04/14	04/30/2014	18048	62143	CHRISTOPHER M REYNOSO	REIMBURSEMENT-BOOTS	- 119.50
T	otal 18048:					119.90
18049 04/14	04/30/2014	18049	62534	CINTAS DOCUMENT MANAGEMENT	SHREDDING SERVICE	40.00
т	otal 18049:					40.00
18050						
04/14	04/30/2014	18050	1900	CLINICAL LAB OF S B	WATER SAMPLES	2,453.75
Т	otal 18050;					2,453.75
18051						
04/14	04/30/2014	18051	62439	CVSTRATEGIES	COMMUNICATION SERVICES	4,039.27
Т	otal 18051;					4,039.27
18052						5-4-2-1W
04/14	04/30/2014	18052	62581	KELLER AMERICA, INC	LEVEL TRANSMITTER PT #0407.00102.021309.13	345,00
04/14	04/30/2014	18052	62561	KELLER AMERICA, INC	BELLOWS ASSEMBLY PT #900001.0009	45.00
04/14	04/30/2014	18052	62581	KELLER AMERICA, INC	ENCLOSURE BOX PT #900001,0034	227,25
T	otal 18052:					617,25
8053					8: ==3	500000
04/14	04/30/2014	18053	62020	LA COUNTY DEPT OF PUBLIC WORKS	ANNUAL STORMWATER CERTIFICATION FEE	173.00
T	otal 18053:					173.00
8054						

ATTORNEY FEES-1/17TH

GASBY 45 MANAGEMENT FEE

04/14 04/30/2014 18054 3300 LAGERLOF SENECAL ET AL

Total 18054:

04/14 04/30/2014 18055 62448 PARS

18055

584.85

584.85

300.00

ROWLAND WATER DISTRICT		DISTRICT		Check Register - GL DETAILW/DESCRIPTION Check Issue Dates: 4/1/2014 - 4/30/2014					
GL Period	Check Issue Date	Check Number	Vendor Number	Payee	Description	Check Amount			
Т	otal 18055;					300.00			
18056									
04/14	04/30/2014	18056	5000	PUENTE BASIN WATER AGENCY	ASSESSMENT FOR LA HABRA OPERATING EXPEN	479.40			
04/14	04/30/2014	18056	5000	PUENTE BASIN WATER AGENCY	ASSESSMENT FOR PROJECT PB13-0003	147,996.49			
04/14	04/30/2014	18056	5000	PUENTE BASIN WATER AGENCY	ASSESSMENT FOR WATER USAGE	17,314.68			
04/14	04/30/2014	18056	5000	PUENTE BASIN WATER AGENCY	ASSESSMENT FOR WATER USAGE	2,692.00			
т	otal 18056:					168,482.57			
18057									
04/14	04/30/2014	18057	62502	S & J SUPPLY COMPANY, INC	JW55MB J&R W5-1/2 CONC MTR BOX	250.00			
04/14	04/30/2014	18057		S & J SUPPLY COMPANY, INC	JPW31PC J&R P-W3 PLMR 1 PC COVER	1,283.09			
т	otal 18057:					1,533.09			
18058									
04/14	04/30/2014	18058	82481	STAPLES ADVANTAGE	OFFICE SUPPLIES	329.23			
т	otal 18058:					329.23			
8059									
04/14	04/30/2014	18059	35	TERESA M RYAN	MILEAGE REIMBURSEMENT	23.73			
Т	otal 18059;					23.73			
18060									
04/14	04/30/2014	18060	62577	TOM COLEMAN	REIMBURSABLE EXPENSE-GAS	59.43			
T	otal 18060:					59.43			
18061									
04/14	04/30/2014	18061	62501	TW TELECOM	INTERNET & DATA	2,493.46			
Т	otal 18061;					2,493.46			
8082									
04/14	04/30/2014	18062	62568	XCEPTIONAL NETWORKS, INC	MAINTENANCE OF PHONE SYSTEM	568,75			
T	otal 18062;					568,75			
1514									
04/14	04/15/2014	41514	62558	PUENTE BASIN WATER AGENCY	PM-22 CONNECTION	298,887.50			
04/14	04/15/2014	41514	62558	PUENTE BASIN WATER AGENCY	TVMWD CONNECTION CAPACITY	1,322.62			
04/14	04/15/2014	41514	62558	PUENTE BASIN WATER AGENCY	TVMWD EQUIVALENT SMALL METER	1,642.66			
04/14	04/15/2014	41514	62558	PUENTE BASIN WATER AGENCY	TVMWD WATER USE CHARGE	992,23			
04/14	04/15/2014	41514	62558	PUENTE BASIN WATER AGENCY	MWD CAPACITY CHARGE	6,490.47			
04/14	04/15/2014	41514	62558	PUENTE BASIN WATER AGENCY	MWD LRP CREDIT	8,880.00-			
T	otal 41514;					298,455.48			
G	rand Totals:					1,440,970.04			

GL Account		Debit	Credit	Proof
	11170-0	16,584.86	.00	16,584.66
	11185-0	91,932.92	,00	91,932.92
	11505-0	135,524.41	449,55-	135,074.86
	222100	9,861.77	1,450,831,81-	1,440,970.04
	51210-0	17,631.72	.00	17,631.72
	51310-0	666,137.50	8,880.00-	657,257.50
	51410-1	3,536.83	154.05-	3,382.78
	51410-2	2,389.53	.00	2,389.53
	51410-3	1,642.86	.00	1,642.66
	51410-5	14,984.44	.00	14,964.44
	51510-0	3,320.47	.00	3,320.47
	51610-0	2,751.50	.00	2,751.50
	51910-0	10,014.73	.00	10,014.73
	52210-0	543.99	.00	543.99
	52310-0	19,947.08	.00	19,947.08
	64210-0	5,025.25	.00	5,025.25
	54211-0	17,288.68	_00	17,288,68
	54212-0	6,374.21	.00	6,374.21
	54213-0	979.47	_00_	979.47
	54214-0	229.98	.00	229.98
	54215-0	4,472.02	.00	4,472.02
	54216-0	3,830.13	.00	3,830.13
	54219-0	160,976.01	.00	160,976.01
	56210-0	2,007.71	.00	2,007.71
	56211-0	3,762.61	_00_	3,762.61
	56212-0	104.50	.00	104.50
	56214-0	648,38	.00	648.38
	56215-0	205.00	.00	205.00
	56218-0	257.10	.00	257.10
	56217-0	971.18	138.97-	832.21
	58218-0	4,697,35	.00	4,697.35
	56218-1	783.75	.00	783,75
	56219-0	8,411.11	.00	8,411.11
	58220-0	23,926.31	.00	23,926.31
	58221-0	9,180.04	.00	9,180.04
	56223-0	6,157.61	129.65-	6,027,96
	56311-0	14,087.00	.00	14,087.00
	56312-0	27,235.31	.00	27,235.31
	56320-0	5,927.35	.00	5,927.35
	56411-0	43,767.34	,00	43,767.34
	56413-0	3,448.69	.00	3,448.69
	56414-0	10,472.67	.00	10,472.67
	56415-0	614.22	.00	614.22
	56416-0	386.76	.00.	386.76
	56417-0	11,629.79	.00	11,629.79
	56418-0	2,027.02	.00	2,027.02
	56419-0	63.25	.00	63.25
	56710-0	1,605.61	.00	1,605.61
	56812-0	1,282.47	.00	1,282.47
	57310-0	1,450.00	.00	1,450.00
	57312-0	2,820.27	109.55-	2,710.72
	57314-0	9,319.24	.00	9,319.24
	57315-0	4,203.75	.00	4,203.75
	57316-0	46,291.69	.00	46,291.69
	57321-0	16,009.72	.00	16,009.72
	57323-0	978.82	.00	978.82

DWLAND WATER DISTRICT		Check Register - GL DETAILW/DESCRIPTION Check Issue Dates: 4/1/2014 - 4/30/2014		Page: 11 May 01, 2014 09:00/M
GL Account	Debit	Credit	Proof	
Grand Totals:	1,480,693.58	1,480,693.58-	.00	

Report type: GL detail

owland Water District			Check Register - Detail Report Dates: 4/1/2014-4/30/2014			Page: May 01, 2014 09:01AN	
oort Criteria: Detail Repo	ort						
eck Number	Date		Payee				
17915	04/01/2014	XUN LIAO					
	Sequence	Source	Description	GL Account	Amount	Check Amount	
	1	697519-21	DEPOSIT REFUND-1920 CALLE BOGOTA	22810-0	186,31	186.31	
17916	04/01/2014	BACKSLID	ER LLC C/O ERNESTO MONTES				
8	Sequence	Source	Description	GL Account	Amount	Check Amount	
	4	358122-00	DEPOSIT REFUND-402 LOCHMERE AVE	22810-0	100.45	100.45	
17917	04/01/2014	COMMUNIT	TY DEVELOPMENT COMMISSION				
	Sequence	Source	Description	GL Account	Amount	Check Amount	
	1	13-14B	PROJECT REFUND	24110-0	9,887.90	9,887.90	
17917	04/02/2014	COMMUNIT	TY DEVELOPMENT COMMISSION				
8	Sequence	Source	Description	GL Account	Amount	Check Amount	
	1	13-14B	Vold - PROJECT REFUND	24110-0	9,887.90-	9,887,90-	
17994	04/24/2014	VENERANDA O SABILLO					
8	Sequence	Source	Description	GL Account	Amount	Check Amount	
	ã	689574-20	DEPOSIT REFUND-2321 LOS PADRES	22610-0	122.92	122.92	
17995	04/24/2014	HAIFENG Z	HANG				
8	Sequence	Source	Description	GL Account	Amount	Check Amount	
	:1	590217-73	DEPOSIT REFUND-2351 SONGBIRD LANE	22810-0	159,33	159.33	
17996	04/24/2014	JASON VEI	CHANG LIN				
200	Sequence	Source	Description	GL Account	Amount	Check Amount	
	1	264225-33	DEPOSIT REFUND-2325 PASO REAL AVE	22810-0	129,40	129.40	
17997	04/24/2014	CAL CITY C	CONSTRUCTION				
8	Sequence	Source	Description	GL Account	Amount	Check Amount	
5	1	60-00	DEPOSIT REFUND	22810-0	590.35	590,35	

	112,110	ESTATION OF THE
Rowland	Water	District

Check Register - Detail Report Dates: 4/1/2014-4/30/2014

Page: 2 May 01, 2014 09:01AM

k Number	Date		Payee			
17998	04/24/2014	CYNTHIA JAIME				
	Sequence	Source	Description	GL Account	Amount	Check Amoun
	f	757273-32	DEPOSIT REFUND-2435 AGOSTINO DR	22810-0	119.01	119.0
17999	04/24/2014	XIAOYAN V	VU:			
	Sequence	Source	Description	Gl. Account	Amount	Check Amoun
	1	259427-47	DEPOSIT REFUND-18138 VIA CALMA	22810-0	200.02	200.0
18000	04/24/2014	BIG H LLC				
¥	Sequence	Source	Description	GL Account	Amount	Check Amoun
	1	868091-18	DEPOSIT REFUND-17440 RAILROAD ST	22810-0	384.29	384.29
18001	04/24/2014	YIN SUMIN	G			
100	Sequence	Source	Description	GL Account	Amount	Check Amoun
	đ	207997-35	DEPOSIT REFUND-2444 ABLANO AVE	22810-0	169,59	169.59
18027	04/24/2014	PAUL ABE				
į.	Sequence	Source	Description	GL Account	Amount	Check Amoun
	á	791211-91	CREDIT REFUND	15210-0	969.72	969.72
18028	04/24/2014	CHIUHUI C	HENG			
10	Sequence	Source	Description	GL Account	Amount	Check Amoun
	81	907734-71	CREDIT REFUND-18317 OAKROW DR	15210-0	140,27	140.27
18029	04/24/2014	S & S SUPF	PLIES CORP			
3	Sequence	Source	Description	GL Account	Amount	Check Amount
	1	345218-23	CREDIT REFUND-17300 RAILROAD	15210-0	152,26	152.28
18030	04/24/2014	MARTINGA	LE INVESTMENTS ATTN; MIMI COADY			
1	Sequence	Source	Description	GL Account	Amount	Check Amount
	3	211910-61	CREDIT REFUND-2404 SIERRA LEONE	15210-0	53.40	53,40

Daniel	dament	Milabar	District
DULLIN	uanu	WWASHI	LASHILL

Check Register - Detall Report Dates: 4/1/2014-4/30/2014

Page: 3 May 01, 2014 09:01AM

	Sequence	Source	Description	GL Account	Amount	Check Amount
	1	288144-40	CREDIT REFUND-16702 ROCKY KNOLL RD	15210-0	98.05	98.05
16032	04/24/2014	DONG MIN	G PAN			
	Sequence	Source	Description	GL Account	Amount	Check Amount
	1	399256-01	CREDIT REFUND-19037 BRITTANY PL	15210-0	94.01	94.01
18033	04/24/2014	AIDI CHEN				
	Sequence	Source	Description	GL Account	Amount	Check Amount
	1	790692-93	CREDIT REFUND-18846 LEESBURY WAY	15210-0	111.18	111,18
18034	04/24/2014	CAL CITY O	CONSTRUCTION			
	Sequence	Source	Description	GL Account	Amount	Check Amount
	4	60-00	CREDIT REFUND-CONSTRUCTION METER	15210-0	257.32	257.32
18035	04/24/2014	LILLIAN SO	LORIO ARCE			
	Sequence	Source	Description	GL Account	Amount	Check Amount
	4	327087-31	CREDIT REFUND-1904 PRITCHARD WAY	15210-0	35.80	35.80
18036	04/24/2014	18200 GAL	E AVE LLC			
	Sequence	Source	Description	GL Account	Amount	Check Amount
	Sequence 1	Source 225228-63	Description CREDIT REFUND-18200B GALE AVE	15210-0	Amount 182.91	
18037		and the second	CREDIT REFUND-18200B GALE AVE	0.0000000000		
18037	1	225228-63	CREDIT REFUND-18200B GALE AVE	0.0000000000		182.91
18037	1 04/24/2014	225228-63 SD COAST	CREDIT REFUND-18200B GALE AVE LINE LP Description	15210-0	182.91	182.91
18037	1 04/24/2014 Sequence	225228-63 SD COAST	CREDIT REFUND-18200B GALE AVE LINE LP Description CREDIT REFUND-2291 LERONA AVE	15210-0 GL Account	182.91 Amount	182.91
	1 04/24/2014 Sequence	225228-63 SD COAST Source 385548-72	CREDIT REFUND-18200B GALE AVE LINE LP Description CREDIT REFUND-2291 LERONA AVE	15210-0 GL Account	182.91 Amount	182.91 Check Amount 105.16
	1 04/24/2014 Sequence 1 04/24/2014	225228-63 SD COAST Source 385548-72 HONG NAN Source	CREDIT REFUND-18200B GALE AVE LINE LP Description CREDIT REFUND-2291 LERONA AVE	15210-0 GL Account 15210-0	182.91 Amount 105.16	Check Amount
	1 04/24/2014 Sequence 1 04/24/2014 Sequence	225228-63 SD COAST Source 385548-72 HONG NAN Source	CREDIT REFUND-18200B GALE AVE LINE LP Description CREDIT REFUND-2291 LERONA AVE Description CREDIT REFUND-18753 AGUIRO	GL Account 15210-0 GL Account	Amount 105.16 Amount	Check Amount
18038	1 04/24/2014 Sequence 1 04/24/2014 Sequence	225228-63 SD COAST Source 385548-72 HONG NAN Source 121227-13	CREDIT REFUND-18200B GALE AVE LINE LP Description CREDIT REFUND-2291 LERONA AVE Description CREDIT REFUND-18753 AGUIRO	GL Account 15210-0 GL Account	Amount 105.16 Amount	Check Amount 105.16 Check Amount 65.40 Check Amount

Rowland Water	District		Check Register - I Report Dates: 4/1/2014			Page: 4 fay 01, 2014 09:01AM
Check Number	Date	10	Payee			
18040	04/24/2014	ROWLAND	PALACE INC			
	Sequence	Source	Description	GL Account	Amount	Check Amount
	4	821490-46	CREDIT REFUND-18900A GALE AVE	15210-0	298.71	298,71
			Grand Totals:			4,762.72
<u>-</u>						

Detail Report

Rowland Water District Memorandum

To: Kenneth Deck, General Manager

From: Sean S. Henry, Finance Officer

CC:

Date: May 5, 2014

Subject: Investment Update - April 2014

Economic Review: The next meeting of the Federal Reserve is scheduled for June 17th. The last meeting was held on April 29th. The Fed Funds rate remains at a target range of 0 to ¼ percent. At the meeting, the Federal Reserve stated that "growth in economic activity has picked up recently, after having slowed sharply during the winter. Labor market indicators were mixed but on balance showed further improvement. The unemployment rate remains elevated. Household spending appears to be rising more quickly. Business fixed investment edged down, while the recovery in the housing sector remained slow." The latest reading of the Consumer Price Index (CPI) for Los Angeles, Riverside and Orange Counties was 1.0 for the month of March. The previous reading was 0.4 in February.

LAIF Update: LAIF ended the month of April with a yield of 0.24%. This represents no change from the month of March. A comparison with last year shows LAIF .02 basis points lower than April 2013 when the yield stood at 0.26%.

RWD Investments: Rowland Water District's bond portfolio carries an average yield of 1.41%. This represents a .05 basis point decrease from the month of March. This represents a 1.17 basis point premium to LAIF. The District had two bond purchases and two maturities in the month of March. The maturities were a \$250,000 FFCB and FHLMC note with yields of 2.63% and 2.50%. The District purchased two \$250,000 US Treasury Notes with yields of 1.50% and 1.63%.

Rowland Water District 3021 South Fullerton Road Rowland Heights, CA 91748 Tel (562) 697-1726

ROWLAND WATER DISTRICT SUMMARY OF CASH AND INVESTMENTS

FOR MONTH ENDED APRIL 30, 2014

NA.

CASH

Citizens Business Bank 688,860.37 Comerica Bank MMIA TOTAL CASH

COMERICA SECURITIES OD PLACEMENT

LOCAL AGENCY INVESTMENT FUND (LAIF)

5,525.67

NA

NA

694,386,04

1mth - 2 Years NA.

NA

NA: NA 0.48% 0.24%

NA

NA.

620 NA

2,176,000.00 1,668,077.82 12.82% 9.82%

BNY MELLON INVESTMENTS (UNION BANK CUSTODIAN)	Term	Quantity	Purchase Price	Current Price	Maturity Date	Effective Yield	Next Call	Current Value	% of Portfolio
Fed Natl Mtg Assn	5 Year	250,000.00	99,594	100.094	06/15/14	2.50%	NA	260.235.00	1.47%
Fed Natl Mtg Assn	5 Year	100,000.00	101,835	101.401	11/20/14	2.63%	NA	101,401,00	0.50%
Fed Home Loan Mig Corp	5 Year	250,000.00	100,896	102.083	02/09/15	2,88%	NA	255,207,60	1.50%
US Treasury Note	5 Year	250,000,00	99.489	102,191	03/31/15	2.50%	NA.	255.477.50	1.50%
US Treasury Note	5 Year	250,000.00	102.016	102.387	04/30/15	2.50%	NA.	255.967.50	1,51%
Fedi Nati Mtg Assn	5 Year	250,000,00	102.061	102,723	07/28/15	2.38%	NA	256,807,50	1.51%
US Treasury Note	5 Year	250,000.00	100.266	103,558	03/31/16	2.25%	NA	258.897.50	1.52%
US Treasury Note	5 Year	250,000,00	101.219	102.172	07/31/16	1.50%	NA	255.430.00	1.50%
US Treasury Note	5 Year	250,000,00	101.231	100.859	10/31/16	1.00%	NA	252.147.50	1.49%
Fedi Nati Mig Assn	5 Year	250,000.00	100.639	101,673	11/15/16	1.38%	NA.	254.182.50	1,50%
US Treasury Note	5 Year	250,000.00	99,942	100.484	11/30/16	0.88%	NA		
Fed Natl Mtg Assn	5 Year	200,000,00	101.194	101,205	01/30/17	1.25%	NA	251,210.00	1.48%
Fed Nati Mtg Assn	5 Year	250,000.00	100,083	99.287	C8/28/17	0.88%	NA:		1.19%
US Treasury Note	5 Year	250,000,00	99.559	98,445	09/30/17	0.63%	NA.	248,217,50	1.46%
Fed Natl Mtg Assn	5 Year	250,000,00	100.019	98,584	12/20/17			248,112,50	1.45%
Fed Home Loan Mtg Corp	5 Year	200,000,00	99,289	97.977	01/12/18	0.88%	NA.	246,460,00	1.45%
US Treasury Note	5 Year	200,000,00	99.742			0.75%	NA	195,954.00	1.15%
US Treasury Note	4 Year	250,000,00		98,07B	02/28/18	0.75%	NA	195,156,00	1.16%
Fed Natl Mig Assn	5 Year	500.000,00	99.539	99.883	06/30/18	1.38%	NA	249,707.50	1.47%
US Treasury Note	5 Year		100.300	97,631	05/21/18	0.88%	NA	488,155.00	2,85%
US Treasury Note	5 Year	250,000,00	99.727	99.453	09/30/18	1.38%	NA	248,632,50	1.46%
US Treasury Note		250,000.00	99,886	99,260	11/30/18	1.38%	NA	248,125.00	1,46%
US Treasury Note	5 Year	250,000.00	99,137	99.586	12/31/18	1,50%	NA	248,965.00	1.46%
	5 Year	250,000.00	100.172	99.461	01/31/19	1.50%	NA.	248,552,50	1.45%
US Treasury Note	5 Year	250,000.00	99,140	99,359	C2/2B/19	1.50%	NA	248,397.50	1,47%
US Treasury Note	5 Year	250,000,00	99.617	99.820	03/31/19	1.53%	NA.	249,550.00	1,46%
Cash Reserve Account						0.01%		55,296,57	0.33%
Total BNY Mellon Investments								6,268,755.07	36,92%

Term	Quantity	Purchase Price	Current Price	Maturity Date	Effective Yield	Next Cal	Current Value	% of Portfolio
4 Year	240,000.00	100.441	100.477	09/12/14	1.38%	NA.	241,144,80	1.42%
	300,000.00	100.687	101,605	12/12/14	2.75%			1.80%
4 Year	245,000.00	99.270	100.693	12/12/14	1.25%			1.45%
5 Year	480,000.00	100.625	101,504	09/28/16	1.25%			2.87%
5 Year	500,000,00	100.898	101,673	11/15/16				2,99%
5 Year	485,000,00	100.427	100.415	03/08/17				2.75%
5 Year	250,000.00	102.124	100.995					1.49%
5 Year	250,000.00	100.793	100.025					1.47%
5 Year	485,000.00							2.84%
5 Year	495,000.00			0.000				2.87%
5 Year								2.86%
5 Year								2,86%
5 Year								2.86%
5 Year								2.88%
4 Year								1.45%
								1,44%
10000000	300000000000000000000000000000000000000		2.500.0000	- Service Annual Control		1965		
					0,0176			0.06% 36.35%
	5 Year 4 Year 5 Year 5 Year 5 Year 5 Year 5 Year 5 Year 5 Year 5 Year 5 Year	5 Year 300,000,000 4 Year 245,000,00 5 Year 480,000,00 5 Year 485,000,00 5 Year 250,000,00 5 Year 250,000,00 5 Year 250,000,00 5 Year 485,000,00 5 Year 495,000,00	4 Year 240,000.00 100.441 5 Year 300,000.00 100.687 4 Year 245,000.00 99,270 5 Year 480,000.00 100.625 5 Year 500,000.00 100.427 5 Year 485,000.00 100.427 5 Year 250,000.00 100.427 5 Year 250,000.00 100.793 5 Year 485,000.00 101,242 5 Year 485,000.00 101,342 5 Year 485,000.00 100.650 5 Year 495,000.00 100.650 5 Year 495,000.00 100.650 5 Year 495,000.00 100.392 5 Year 495,000.00 100.392 5 Year 495,000.00 100.392 5 Year 495,000.00 100.393 5 Year 495,000.00 100.530 4 Year 250,000.00 586.671	4 Year 240,000.00 100.441 100.477 5 Year 300,000.00 100.687 101.605 4 Year 245,000.00 99.270 100.693 5 Year 460,000.00 100.625 101.504 5 Year 500,000.00 100.898 101.873 5 Year 485,000.00 100.427 100.415 5 Year 250,000.00 100.427 100.995 5 Year 250,000.00 100.793 100.025 5 Year 250,000.00 100.793 100.025 5 Year 485,000.00 101.342 96.287 5 Year 485,000.00 100.650 98.584 5 Year 495,000.00 100.666 97,977 5 Year 495,000.00 100.448 98.238 5 Year 495,000.00 100.392 98.089 5 Year 495,000.00 100.392 98.089 5 Year 495,000.00 100.392 98.089 5 Year 250,000.00 100.530 97.631 4 Year 250,000.00 98.671 98,742	4 Year 240,000.00 100,441 100,477 09/12/14 5 Year 300,000.00 100,687 101,605 12/12/14 4 Year 245,000.00 99,270 100,693 12/12/14 5 Year 460,000.00 100,625 101,504 09/26/16 5 Year 465,000.00 100,898 101,673 11/15/16 5 Year 465,000.00 100,427 100,415 03/06/17 5 Year 250,000.00 100,427 100,415 03/06/17 5 Year 250,000.00 100,793 100,025 06/29/17 5 Year 250,000.00 100,793 100,025 06/29/17 5 Year 495,000.00 100,793 100,025 06/29/17 5 Year 495,000.00 100,650 98,584 12/20/17 5 Year 495,000.00 100,650 98,584 12/20/17 5 Year 495,000.00 100,065 97,977 01/12/18 5 Year 495,000.00 100,448 98,238 02/08/18 5 Year 495,000.00 100,392 98,089 03/07/18 5 Year 495,000.00 100,392 98,089 03/07/18 5 Year 495,000.00 100,530 97,631 05/21/18 4 Year 250,000.00 98,671 98,742 09/27/18	4 Year 240,000.00 100.441 100.477 09/12/14 1.38% 5 Year 300,000.00 100.687 101.605 12/12/14 2.75% 4 Year 245,000.00 99.270 100.693 12/12/14 1.25% 5 Year 480,000.00 100.625 101.504 09/28/16 1.25% 5 Year 500,000.00 100.625 101.673 11/15/16 1.88% 5 Year 485,000.00 100.427 100.415 03/06/17 1.00% 5 Year 250,000.00 100.427 100.415 03/06/17 1.25% 5 Year 250,000.00 102.124 100.995 05/12/17 1.25% 5 Year 250,000.00 100.793 100.025 06/29/17 1.00% 5 Year 485,000.00 100.793 100.025 06/29/17 1.00% 5 Year 485,000.00 100.650 98.584 12/20/17 0.88% 5 Year 495,000.00 100.665 97.977 01/12/18 0.75% 5 Year 495,000.00 100.665 97.977 01/12/18 0.75% 5 Year 495,000.00 100.665 97.977 01/12/18 0.75% 5 Year 495,000.00 100.668 97.977 01/12/18 0.75% 5 Year 495,000.00 100.448 98.238 02/08/18 0.88% 5 Year 495,000.00 100.332 98.089 03/07/18 0.88% 5 Year 495,000.00 100.530 97.631 05/21/18 0.88% 4 Year 250,000.00 98.671 98.742 09/27/18 1.27%	4 Year	4 Year 240,000.00 100.441 100.477 09/12/14 1.88% NA 241,144.80 5 Year 300,000.00 100.687 101.605 12/12/14 2.75% NA 304,815.00 4 Year 245,000.00 99.270 100.593 12/12/14 1.25% NA 246,697.85 5 Year 480,000.00 100.625 101.504 09/28/16 1.25% NA 487,219.20 5 Year 500,000.00 100.898 101.873 11/15/16 1.38% NA 508,385.00 5 Year 485,000.00 100.427 100.415 03/08/17 1.00% NA 466,929.75 5 Year 250,000.00 102.124 100.995 05/12/17 1.25% NA 252,487.50 5 Year 250,000.00 102.124 100.995 05/12/17 1.25% NA 252,487.50 5 Year 250,000.00 102.124 100.995 05/12/17 1.25% NA 252,487.50 5 Year 250,000.00 100.427 100.025 06/29/17 1.00% NA 250,052.50 5 Year 485,000.00 101.342 96.287 08/28/17 0.88% NA 481,541.95 5 Year 495,000.00 100.650 98.584 12/20/17 0.88% NA 481,541.95 5 Year 495,000.00 100.665 97.977 01/12/18 0.75% NA 484,998.85 5 Year 495,000.00 100.468 98.288 02/08/18 0.88% NA 484,998.85 5 Year 495,000.00 100.448 98.288 02/08/18 0.88% NA 484,998.15 5 Year 495,000.00 100.448 98.288 02/08/18 0.88% NA 484,998.15 5 Year 495,000.00 100.488 98.288 02/08/18 0.88% NA 485,540.55 5 Year 495,000.00 100.530 97.631 05/21/18 0.88% NA 485,540.55 5 Year 495,000.00 100.530 97.631 05/21/18 0.88% NA 485,540.55 5 Year 495,000.00 100.530 97.631 05/21/18 0.88% NA 485,540.55 5 Year 495,000.00 100.530 97.631 05/21/18 0.88% NA 485,540.55 5 Year 495,000.00 100.530 97.631 05/21/18 0.88% NA 488,550.00 5 Year 250,000.00 100.530 97.631 05/21/18 0.88% NA 488,550.00 5 Year 250,000.00 100.530 97.631 05/21/18 0.88% NA 488,550.00 5 Year 250,000.00 100.061 99.896 11/27/18 1.53% NA 244,745.20

TOTAL INVESTMENTS

TOTAL CASH AND INVESTMENTS

Weighted Average Yield of Total Investment Portfolio:

1.05%

16,284,406.78 16,978,792.82 100%

Market values determined by last business day of month values.

All Issed investments comply with the District's Statement of Investment Policy as established in Resolution 2-2007.

The District's available cash and investment portfolio provides sufficient cash flow and liquidity to meet at normal obligations for at least a stemonth period of time. NOTE: At interest values shown above are based on annual rates of return.

Sean S. Henry, Finance Officer.



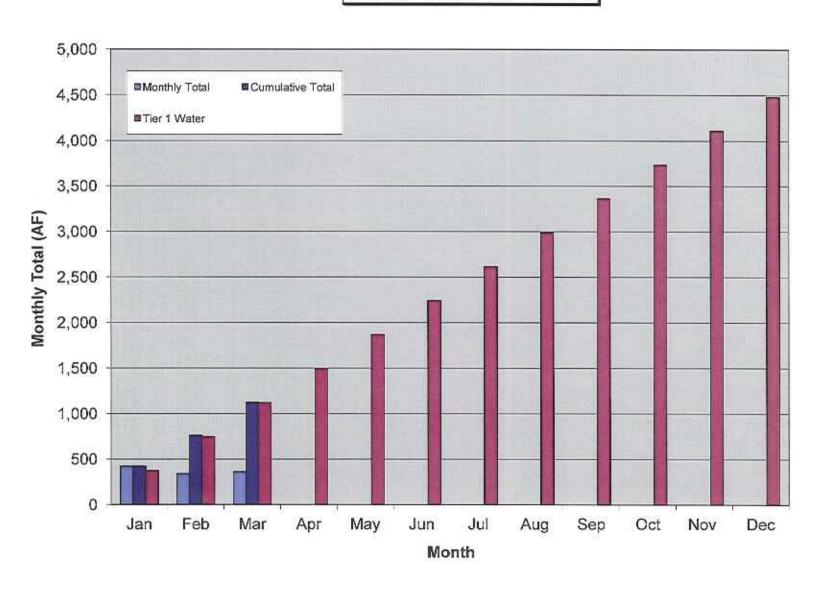
COMPARATIVE PURCHASED WATER REPORT FOR THE MONTH OF MARCH 2014

	The Tenness	2014	THE STREET		2013	10000
SOURCE / DESCRIPTION	ACRE-FEET	COST	COST/A.F.	ACRE-FEET	COST	COST/A.F
WATER CHARGES:						
POTABLE WATER PUENTE BASIN WATER AGENCY / TVMWD POMONA-WALNUT-ROWLAND JWLC LA HABRA HEIGHTS	361.3 375.1 109.7 846.1	316,137.50 328,212.50 40,013.36 684,363.36	875.00 875.00 364.75	398.0 449.7 847.7	337,902.00 381,795.30 719,697.30	849.00 849.00
RECLAIMED WATER TOTAL WATER CHARGES FIXED CHARGES:	37.7	3,320.47 687,683.83	88.08	53.0 900.7	13,195.84 732,893.14	248.98
PUENTE BASIN WATER AGENCY / TVMWD CAPACITY RESERVATION CONNECTED CAPACITY WATER USE CHARGE EQUIV. SMALL METER		6,490.47 1,322.62 992.23 1,642.66			4,943.57 3,044.54 1,769.32 3,811.55	
SUBTOTAL PWR- CAPACITY RESERVATION CONNECTED CAPACITY WATER USE CHARGE DEPRECIATION REPLACEMENT PWR BUDGET ASSESSMENT		10,447.98 8,473.97 1,066.91 2,544.60 1,389.00 1,910.00 7,797.00			13,568.98 5,764.25 2,455.93 5,860.90 1,389.00 1,910.00 7,834.22	
SUBTOTAL		23,181.48			25,214.30	
TOTAL FIXED CHARGES		33,629.46	1974 E 1975 III		38,783.28	
TOTAL PURCHASED WATER CHARGES		721,313.29			771,676.42	
AVERAGE WATER CHARGE:		\$ 816.15			\$ 856.75	

Rowland Imported Water Purchases PM-22 Tier 1 (in Acre-Feet) Calendar Year 2014 Year to Date Invoiced as of 1/1/14

		ACTUAL		ESTIM		
	Monthly Total	Cumulative Total	Balance in Tier 1 (4,482 AF)	Cumulative Total	Acre Foot Difference	Percentage Difference
Jan	423.0	423.0	4,059.0	373.5	49.5	13.25%
Feb	339.3	762.3	3,719.7	747	15.3	2.05%
Маг	361.3	1,123.6	3,358.4	1120.5	3.1	0.28%
Арг				1494	-1494	-100.00%
May				1867.5	-1867.5	-100.00%
Jun				2241	-2241	-100.00%
Jul				2614.5	-2614.5	-100.00%
Aug				2988	-2988	-100.00%
Sep				3361.5	-3361.5	-100.00%
Oct				3735	-3735	-100.00%
Nov				4108.5	-4108.5	-100.00%
Dec				4482	-4482	-100.00%

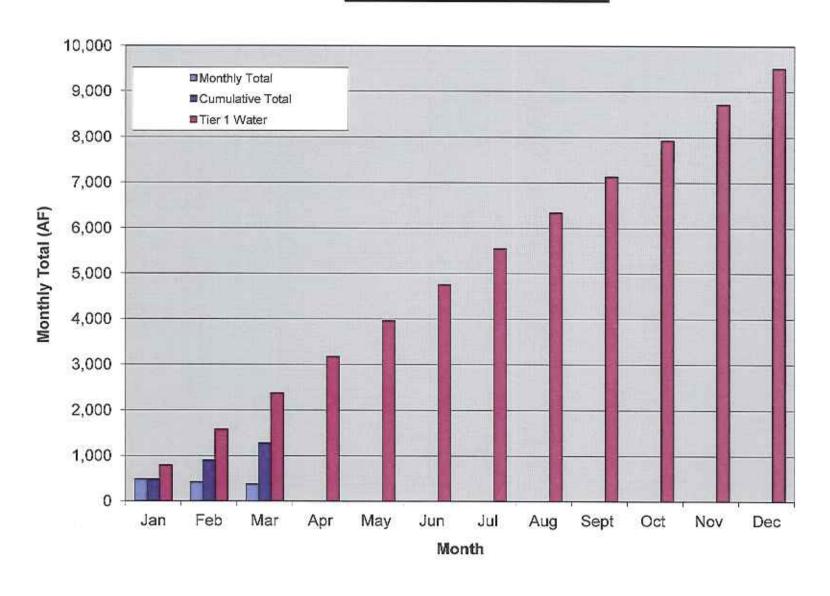
CY 2014 PM-22 Water Purchases



Rowland JWL Purchases Tier-1 (in Acre-Feet) Calendar Year 2014 Year to Date Invoiced as of 1/1/14

		ACTUAL		ESTIM	ATED	
	Monthly Total	Cumulative Total	Balance in Tier 1 (9,508 AF)	Cumulative Total	Acre Foot Difference	Percentage Difference
Jan	482.6	482.6	9,025.4	792	-310	-39.09%
Feb	422.0	904.6	8,603.4	1,585	-680	-42.92%
Mar	375.0	1,279.6	8,228.4	2,377	-1,097	-46.17%
Apr				3,169	-3,169	-100.00%
May				3,962	-3,962	-100.00%
Jun				4,754	-4,754	-100.00%
Jul				5,546	-5,546	-100.00%
Aug				6,339	-6,339	-100.00%
Sept				7,131	-7,131	-100.00%
Oct				7,923	-7,923	-100.00%
Nov				8,716	-8,716	-100.00%
Dec				9,508	-9,508	-100.00%

CY 2014 Rowland JWL Purchases



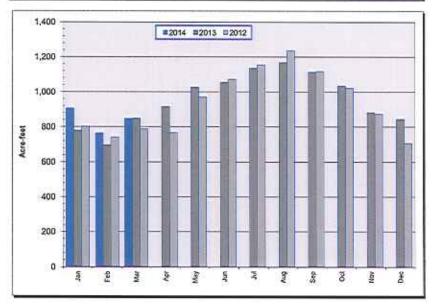


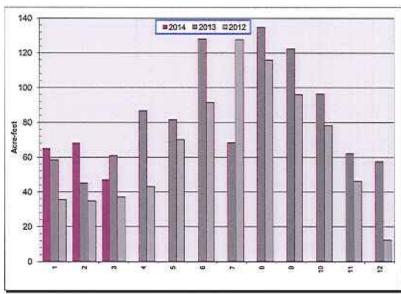
Water Purchases for CY 2014 (Acre-feet)



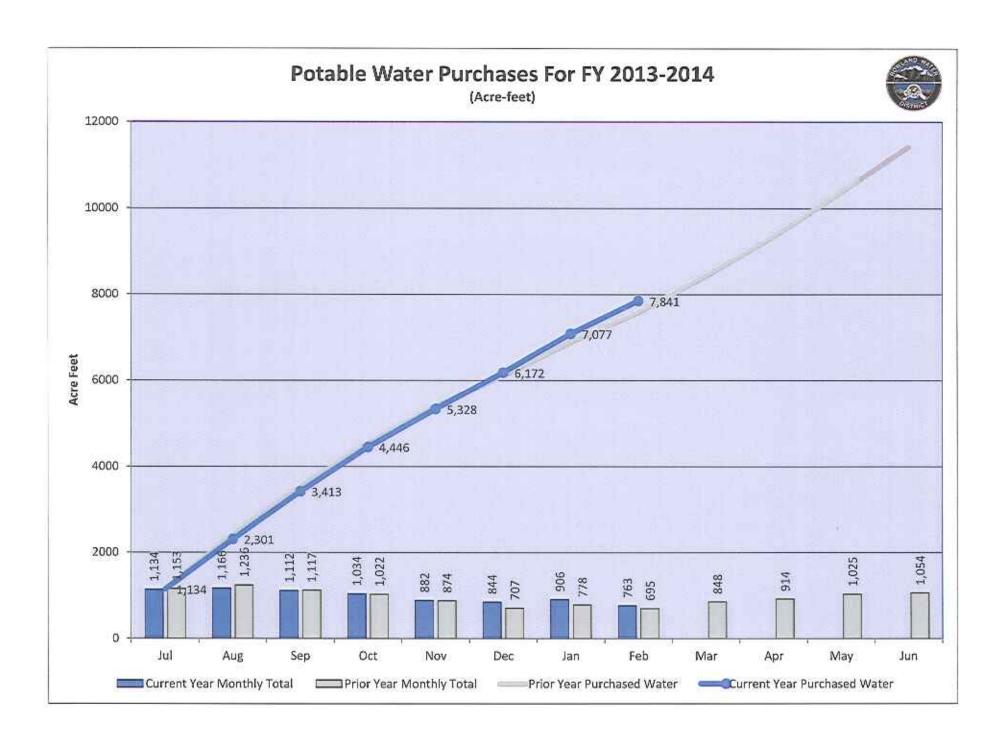
		PO	TABLE SYST	=M	
	LHH	PM-22 -	J۷	VL	TOTAL
	LINI	1-141-22	PM-15	Miramar	TOTAL
JAN	0.0	423.0	332.4	150.2	905.6
FEB	2.0	339.3	315.0	107.0	763.3
MAR	109.7	361.3	250.1	125.0	846.1
APR					0.0
MAY					0.0
JUN					0.0
JUL					0.0
AUG					0.0
SEP					0.0
OCT					0.0
NOV					0.0
DEC					0.0
TOTAL	111.7	1,123.6	897.5	382.2	2,515.0

		SYSTEM	RECYCLE		
TOTAL	Potable Make-up	Indus tr y	WVWD	Wet Well	Well 1
65.2	0.0	43.7	1.0	20.5	0.0
68.3	0.0	54.1	1.0	13.2	0.0
47.3	0.0	35.7	1.0	10.6	0.0
.0.0					
0.0					
0.0					
0.0					
0.0					
0.0					
0.0					
0.0					
0.0					
180.8	0.0	133.5	3.0	44.3	0.0





Prepared By Dave Warren





APRIL 2014-DIRECTOR REIMBURSMENTS

Director	Date of Meeting/Event	Meeting/Event Attended	Reimbursement	No Charge	Additional Comments {Submit expense report if claiming mileage and/or mea reimbursement)
Anthony J. Lima					
	4/2/2014	Three Valley Board Meeting	\$110.00		Mileage
	4/8/2014	RWD Board Meeting	\$110.00		
	4/10/2014	PBWA Meeting at RWD	\$110.00		
	4/16/2014	Three Valley Board Meeting	\$110.00		Mileage
	4/22/2014	RWD Special Board Meeting	\$110.00		
	4/25/2014	Project Ad-Hoc Committee Meeting	\$110.00		
	4/30/2014	PBWA Meeting at Walnut	\$110.00		Mileage
		TOTAL PAYMENT	\$770.00		
John Bellah				Tools	
John Denon	4/8/14	RWD Board Meeting	\$88.00		
	4/14/2014	RHCCC General Meeting	\$88.00		
	4/16/2014	RHCCC Board Meeting	, vo	Х	
	4/22/2014	RWD Special Board Meeting	\$88.00		
	4/26/2014	JT Water Pollution Plant Tour in Carson	\$88.00		
	4/30/14	PBWA Meeting at Walnut		X	
		TOTAL PAYMENT	\$352.00		
Robert W. Lewis			The same of the	100	40 5/157/13
	4/8/2014	RWD Board Meeting	\$110.00		
	4/10/2014	PBWA Meeting at RWD	\$110.00		
	4/14/2014	San Gabriel Valley Gov. Affairs	\$110.00		
	4/16/2014	Annual Regional Economic Legislative Mixer		х	
	4/22/2014	RWD Special Board Meeting	\$110.00		
	4/30/2014	PBWA Meeting at Walnut	\$110.00		
		TOTAL PAYMENT	\$550.00		


Szu-Pel Lu					
	-				
		TOTAL PAYMENT	\$0.00		
Teresa Rios					
	4/8/2014	RWD Board Meeting	\$110.00		
	4/22/2014	RWD Special Board Meeting	\$110.00		
		TOTAL PAYMENT	\$220.00		

APPROVED FOR PAYMENT:

Ted Carrera

Intentionally Left Blank

ROWLAND WATER DISTRICT STATEMENT OF OPERATIONS



Nine Months Ended March 31, 2014

	800GE1 FYE 6/30/2014	% OF BUDGET	AMOUNT	CY ACTUAL	PY ACTUAL	% OF SALES	VARIANCE FAVORABLE (UNFAVORABLE)	% OF BUDGET
WATER REVENUE WATER METER CHARGES	13,500,000 6,000,000 19,500,000	75% 75%	10,125,000 4,500,000 14,625,000	10.047,617 3.997,089 14.044,706	8,697,725 3,520,106 12,217,831	71,54% 28,46% 100,00%	(77,383) (502,911) (590,294)	-0.76% -11.18% -3.97%
COST OF SALES: WATER PURCHASED FIXED CHARGES PUMPING POWER	9.900,000 325,000 290,000	75% 75% 75%	7,425,000 243,750 217,500	7,455,174 233,576 242,959	8,095,968 268,905 207,530	53.08% 1.66% 1.73%	(30,174) 10,174 (25,459)	-0.41% 4.17% -11,71%
TOTAL COST OF SALES	10,515,000		7,886,250	7.931.709	8,572,403	56.47%	(45,459)	-0,58%
GROSS PROFIT %	8,985,000 46%		6,738,750 46%	6,112,997 44%	3,545,428 30%	43.53%	(625,753)	-9.29%
OTHER INCOME	690,000	75%	517,500	577.106	498.884	3.61%	78,167	17.23%
TOTAL OPERATING REVENUE	9,875,000		7.256,250	6.690.103	4,144.312	47.63%	(547,586)	-7.55%
OPERATING EXPENSES SALARIES AND WAGES EMPLOYEE & RETIREE BENEFITS DEST SERVICE EXPENSE ENGINEERING WATER SUPPLY PLANNING & DEVELOP.	2,320,000 2,079,000 2,800,000 10,000 100,000	75% 75% 75% 75% 75%	1,740,000 1,559,250 2,100,000 7,500 75,000	1,736,410 1,841,459 1,670,825 1,450 288,181	1,638,898 1,478,672 592,925 22,015 52,381	12.36% 13.11% 11.90% 0.01% 1.91%	3,590 (282,209) 429,175 6,050 (193,181)	0.21% -18.10% 20.44% 80.67% -257.57%
OFFICE EXPENSES MAINTENANCE OF WATER SYSTEM MAINTENANCE AND OPERATION EQUIPMENT EXPENSES	175,000 350,000 30,000 15,000	75% 75% 75% 75%	131,250 262,560 22,500 11,250	124,947 231,248 28,565 13,904	198,591 197,499 15,441 5,393	0.89% 1.65% 0.20% 0.10%	6,303 31,252 (6,085) (2,654)	4,80% 11,91% -26,96% -23,59%
PROFESSIONAL SERVICES SERVICE CONTRACTS GENERAL LIABILITY INSURANCE TOOLS AND SUPPLIES	125,000 275,000 125,000 25,000	75% 75% 75% 75% 75%	93,750 206,250 93,750 18,750	72,585 162,638 114,212 14,999	83,380 174,557 111,161 15,468	0,52% 1.16% 0,81% 0,11%	21,165 43,612 (20,462) 3,751	22.58% 21.15% -21.83% 20.01%
VEHICLE EXPENSES UTILITY SERVICES DIRECTORS' COMPENSATION & BENEFITS MEMBERSHIP DUES WATER TESTS	80,000 75,000 165,000 45,000 80,000	75% 75% 75% 75%	60,000 56,250 123,750 33,750 22,500	43,529 60,025 106,638 37,913 15,027	41,634 58,558 68,031 35,628 17,678	0.31% 0.43% 0.76% 0.27% 0.11%	16,371 (3,775) 17,112 (4,163)	27.29% -6.71% 13.83% -12.33% 33.21%
COMPLIANCE OPERATING ASSESSMENTS WATER CONSERVATION CONFERENCES	70,000 80,000 10,000 65,000	75% 75% 75% 75%	52,500 80,000 7,500 48,750	59,085 78,876 5,399 31,670	40,369 55,341 1,442 48,715	0.42% 0.56% 0.04% 0.23%	7,473 (6,585) (18,876) 2,101 16,880	-12.54% -31.46% 28.01% 24.63%
SEMINARS & TRAINING BANK & INVESTMENT MGMT, FEES COMMUNITY OUTREACH MISCELLANEOUS EXPENSES	60,000 100,000 120,000 45,000	75% 75% 75% 75% 75%	45,000 75,000 90,000 33,750	43,050 71,157 47,973 38,847	26,013 76,058 127,590 31,455	0.31% 0.51% 0.34% 0.28%	1,950 3,843 42,027 (5,097)	4.33% 5.12% 46.70% -15.10%
TOTAL OPERATING EXPENSES	9.374,000		7,030,500	6,920,912	4,935,913	49.28%	109.588	1.56%
NET OPERATING INCOME	301,000	75%	225,750	(230,809)	(791,601)	-1.64%	(456,559)	-202.24%
INTEREST		759	-					
INCOME	300,000	75%	225,000	145,768	214,644	1.04%	(79.234)	-35.22%
NET INCOME	\$ 601,000		S 450,750	\$ (85,043)	\$ (576,957)	-0.61%	\$ (535,793)	-118.87%

SUPPLEMENTAL OTHER INCOME - 3/31/14


	BUDGET FYE 6/30/2014	% OF BUDGET	AMOUNT	CY ACTUAL	PY ACTUAL	% OF SALES	VARIANCE FAVORABLE (UNFAVORABLE)	% OF BUDGET
CUSTOMER PENALTIES	190,000	75%	142,500	143,446	140,259	1.54%	946	0.66%
CONNECTION FEES	40,000	75%	30,000	32,030	32,537	0.34%	2.030	6.77%
RECONNECTION FEES	20,000	75%	15,000	19.860	18,204	0.21%	4.860	32.40%
PROPERTY TAXES	250,000	75%	187,500	226,753	179,693	2.44%	39,253	20.93%
ACREAGE SUPPLY CHARGE	10,000	75%	7,500	200	mSiwes:	0.00%	(7,500)	-100.00%
CONTRACT INCOME	125,000	75%	93,750	132,584	103,882	1.43%	38,834	41.42%
FLOWTESTS	5,000	75%	3,750	3,080	3,710	0.03%	(670)	-17.87%
MISCELLANEOUS INCOME	50,000	75%	37,500	19.353	20,599	0.21%	(18,147)	-48.39%
TOTAL OTHER INCOME	690,000	75%	517,500	577,106	498,884	6.21%	78,167	17.23%

SUPPLEMENTAL EXPENSES - 3/31/14

	CY	PY
	Actual	Actual
SALARIES & WAGES		4.50000000
ADMINISTRATIVE	776,571.00	674,372.00
CUSTOMER ACCOUNTS	97,329.00	92,421.00
MAINS AND SERVICES	428,263.00	454,860.00
WATER TREATMENT	434,247.00	417,245.00
TOTAL SALARIES & WAGES	1,736,410.00	1,638,898.00
EMPLOYEE BENEFITS		
DENTAL INSURANCE	30,737.00	24,446.00
EMPLOYEE ASSISTANCE PROGRAM	713.00	673.00
HEALTH INSURANCE	382,555.00	296,077.00
LIFE INSURANCE PLAN	1,466.00	1,473.00
DISABILITY INSURANCE	8,005.00	7.833.00
PAYROLL TAXES	119,976.00	95.359.00
PENSION CONTRIBUTIONS	716,891.00	465,266.00
PARS (GASB 45/OPEB)	432,000.00	135,000.00
RETIREES HEALTH INSURANCE	88,048.00	76,060.00
UNEMPLOYMENT INSURANCE	11,432.00	10,308.00
VISION INSURANCE PLAN	5,807.00	5,095.00
WORKER'S COMPENSATION INSURANCE	43,829.00	61,082.00
TOTAL EMPLOYEE BENEFITS	1,841,459.00	1,178,672.00
OFFICE EXPENSES		
INFO TECH. SUPPORT SERVICES	113,160.00	176,499.00
POSTAGE, PRINTING & STATIONARY	3,487.00	13,177.00
SHORTLIFE SUPPLIES	8,300.00	8,915.00
TOTAL OFFICE EXPENSES	124,947.00	198,591.00
PROFESSIONAL SERVICES		
AUDITING	19.850.00	19,325.00
LEGAL	52,735.00	64,055.00
TOTAL PROFESSIONAL EXPENSES	72,585.00	83,380.00
MAINTENANCE OF WATER SYSTEM		
HYDRANTS	9,091.00	9,907.00
MAINS	25,925.00	26,727.00
METERS	37,598.00	8,940.00
PUMPS	31,047.00	12,901.00
RECYCLED WATER	22,097.00	10,751.00
RESERVOIRS	13,381.00	13,684.00
SERVICES	48,614.00	77,893.00
TELEMETRY	21,507.00	14,680.00
VALVES	19,870.00	20,965.00
RECYCLED WATER - COI	2,118.00	1,051.00
TOTAL MAINTENANCE OF WATER SYSTEM	231,248.00	197,499.00

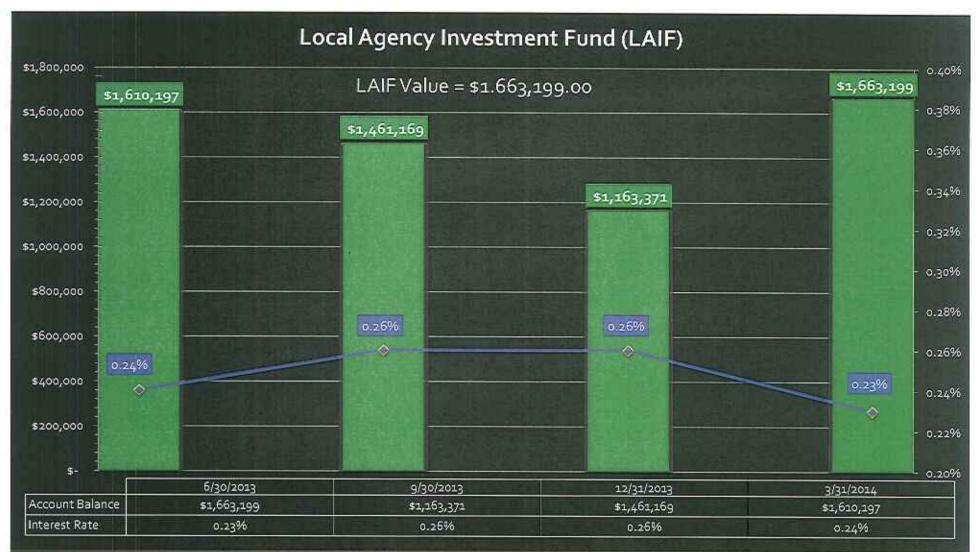
CAPITAL / CONSTRUCTION IN PROGRESS (CIP) EXPENDITURES MARCH 31, 2014

	CY Actual	PY Actual
OFFICE FURNITURE AND EQUIPMENT	527	
OFFICE BUILDING	20,047.61	19 8 1
METERS	290	(#X)
PUMPING PLANT	0967	5 2 8
RESERVOIRS	107,475.00	106,575.00
SERVICES	13,615.00	41,883.00
STORES & SHOP BUILDING	20,048.00	
TRANSMISSION / MAINS	196	9 4 9
TRANSPORTATION EQUIPMENT	91,933.00	121,336.00
TOTAL CAPITAL EXPENDITURES (NON CONSTRUCTION)	253,118.61	269,794.00
TOTAL CONSTRUCTION IN PROGRESS (CIP) EXPENDITURES	1,394,386.00	1,205,174.00
TOTAL CAPITAL / CIP EXPENDITURES	1,647,504.61	1,474,968.00



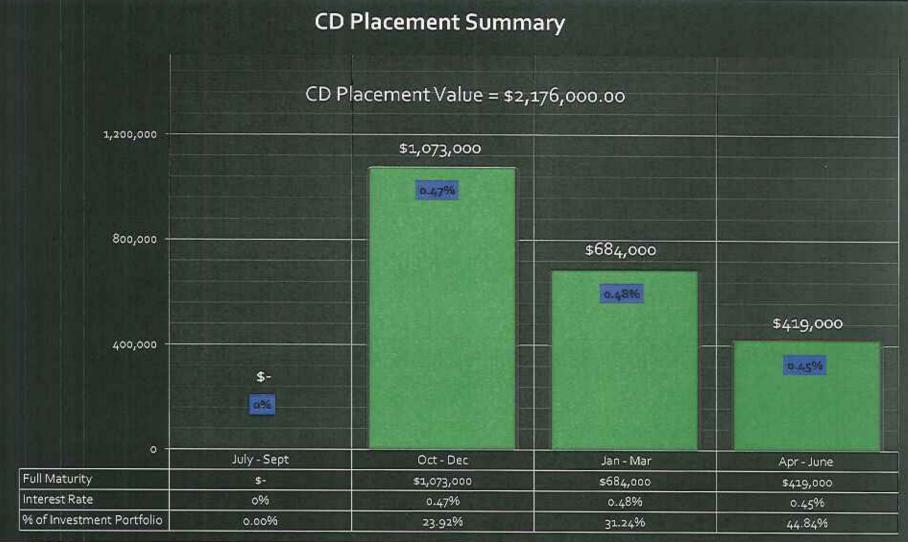
March 31, 2014


Quarterly Investment Review



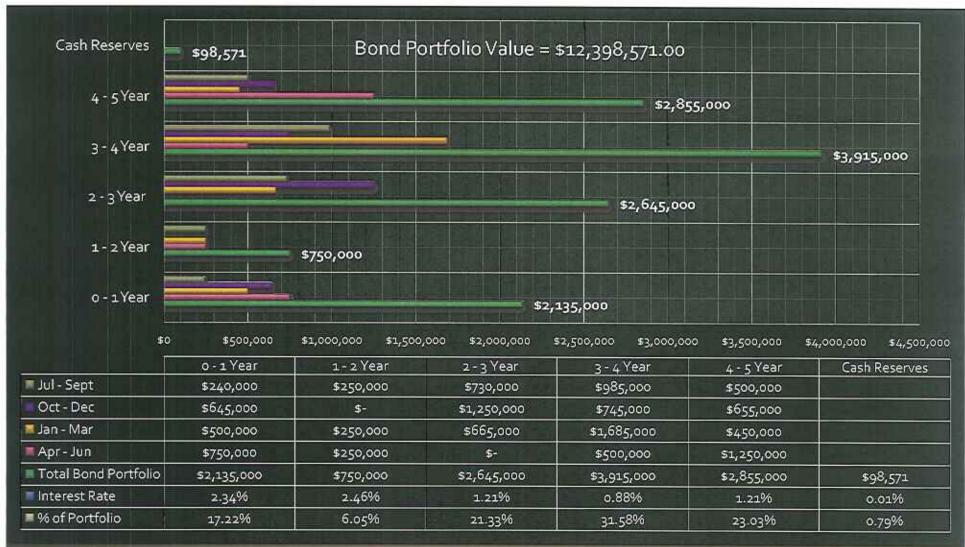


LAIF Quarterly Balances



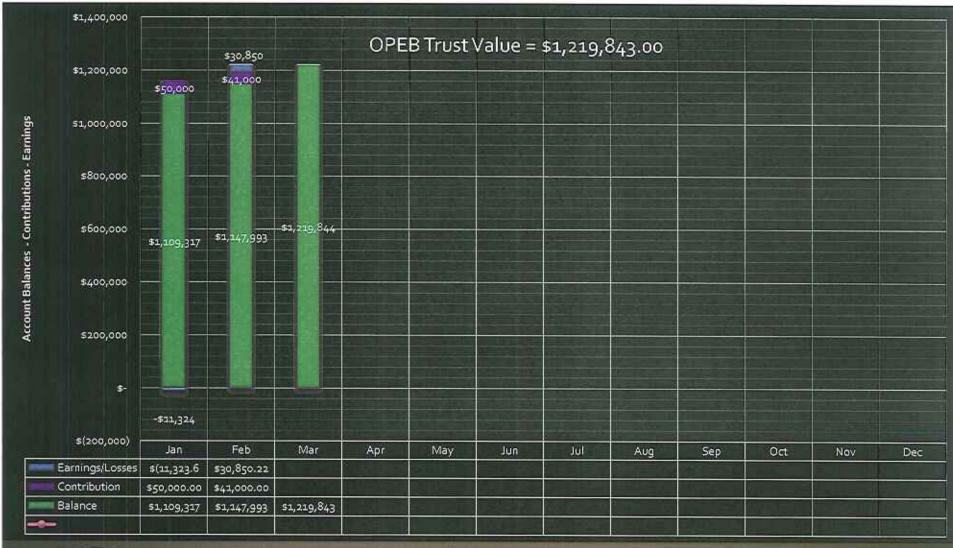



CD Placement Maturity Schedule



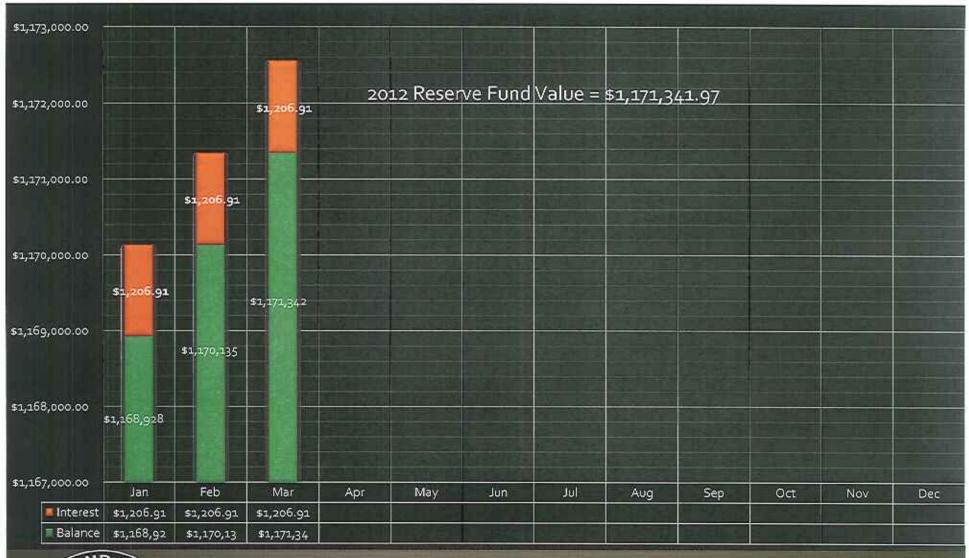



Bond Maturity Chart



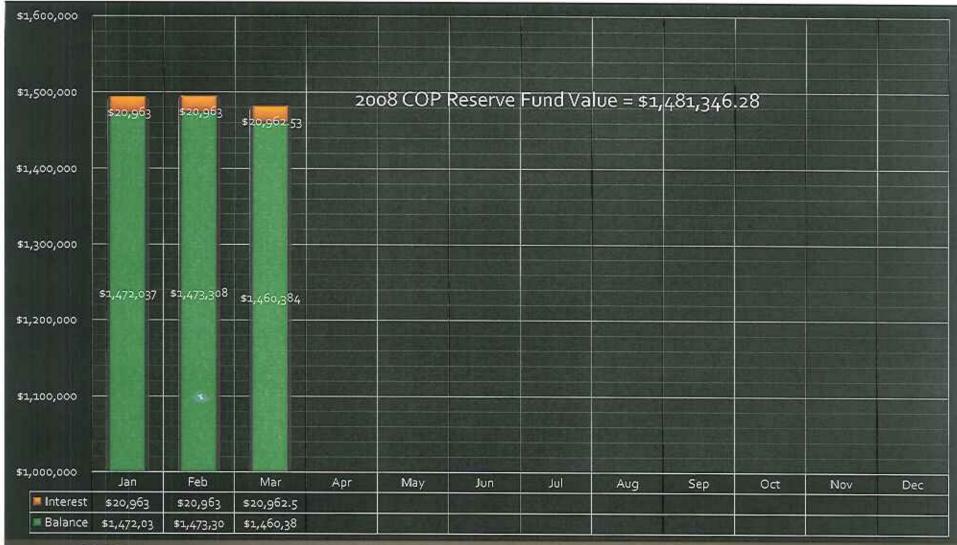


GASB 45 OPEB Trust



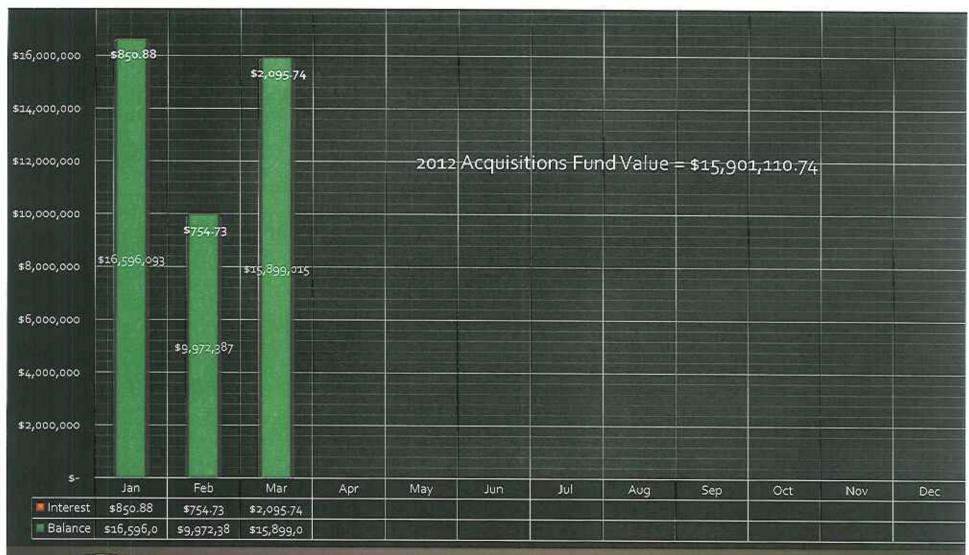



2012 Revenue Bond Reserve Fund



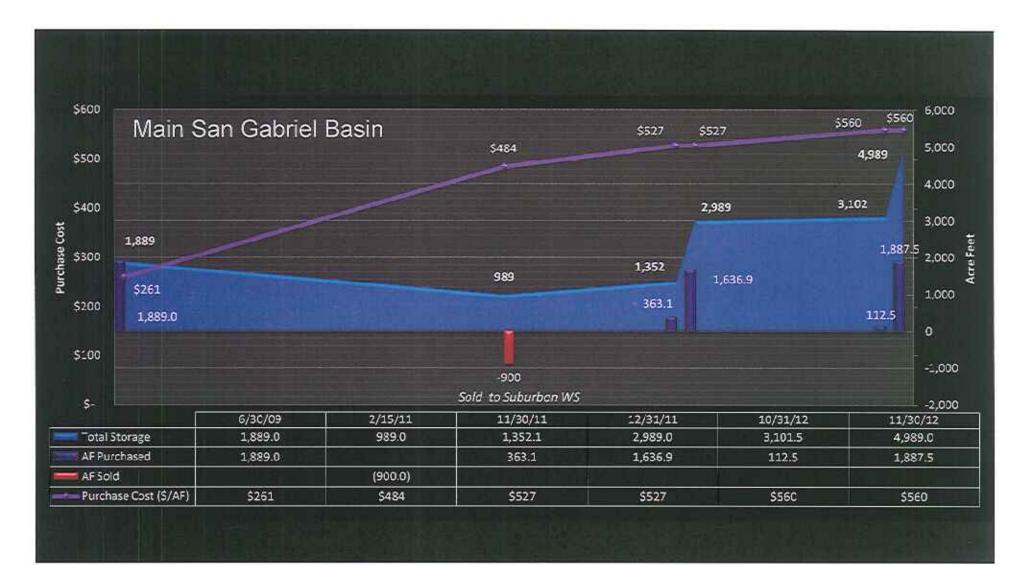



2008 COP Reserve Fund



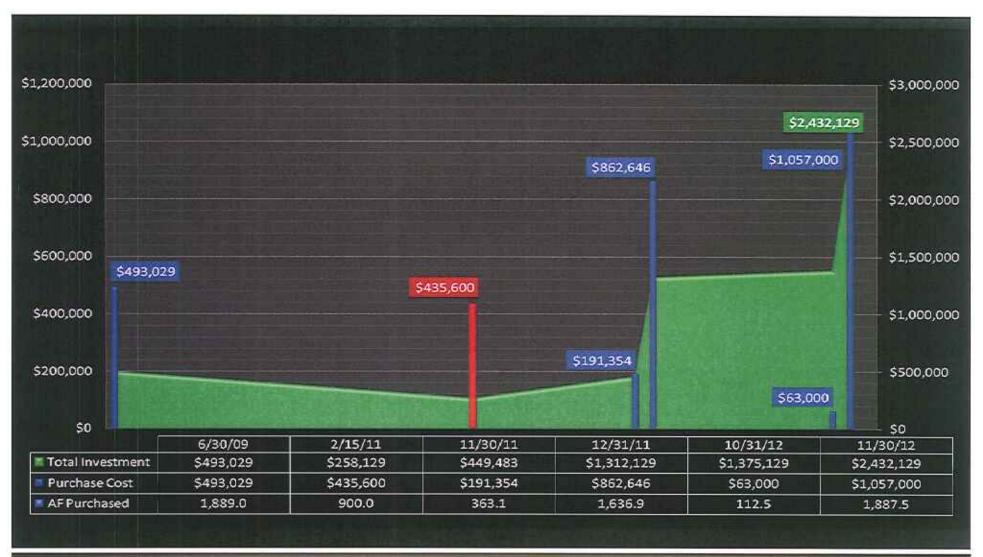



2012 Revenue Bond Acquisitions Fund





Cyclic Storage Account





Cash Value of Cyclic Storages

Puente Basin Water Agency Annual Budget Fiscal Year 2014-2015

202370	620,000		77.0			HL 53		10.00		100000000000000000000000000000000000000	THE PROPERTY OF THE PARTY OF TH	100000		100	TANK THE PARTY NAMED IN	(D	ncrease ecrease) er Prior Year Budget
s	104,685	\$ 22	,148	s	132,500	\$	115,080 13,454 36,500	\$	115,000	\$	101,364 30,336	s	154,100 40,400	ş	254,600 40,400	s	139,600
	104,685	22	148		132,500		165,034		115,000		131,699		194,500		295,000		180,000
	75,000	16	,557		75,000		30,350		75,000		15,455		21.000		50.000		(25,00)
1	3,185	3	185		5,000		3,641		5,000	ĺ	3,060		5,000				,20,00
li .	25,000	- 1	,020		25,000		43,857		25,000		3,450		15,000		5,000		(20,00
1							40,362		-		104,120		145,000		225,000		225,00
1	1,500	1	388	1	2,500		10,324		10,000		5,615		8,500		10,000		
	= 1		8		25,000				-		2		•				
s	104,685	\$ 22	148	\$	132,500	s	128,534	S	115,000	s	131,699	s	194,500	\$	295,000	\$	180,00
	\$	75,000 3,185 25,000 1,500	Budget Actual \$ 104,685 \$ 22 104,685 22 75,000 18 3,185 3 25,000 1 1,500 1	Budget Actual \$ 104,685 \$ 22,148 104,685 22,148 75,000 16,557 3,185 3,185 25,000 1,020 1,500 1,388	Budget Actual \$ 104,685 \$ 22,148 \$ 104,685 22,148 75,000 16,557 3,185 3,185 25,000 1,020 1,500 1,388	Budget Actual Budget \$ 104,685 \$ 22,148 \$ 132,500 104,685 22,148 132,500 75,000 16,557 75,000 3,185 3,185 5,000 25,000 1,020 25,000 1,500 1,388 2,500 - 25,000	Budget Actual Budget \$ 104,685 \$ 22,148 \$ 132,500 104,685 22,148 \$ 132,500 75,000 16,557 75,000 3,185 3,185 5,000 25,000 1,020 25,000 1,500 1,388 2,500 - 25,000	Budget Actual Budget Actual \$ 104,685 \$ 22,148 \$ 132,500 \$ 115,080 13,454 36,500 13,454 36,500 165,034 75,000 18,557 75,000 30,350 3,185 3,185 5,000 3,641 25,000 1,020 25,000 43,857 40,362 1,500 1,388 2,500 10,324 - 25,000 - -	Budget Actual Budget Actual \$ 104,685 \$ 22,148 \$ 132,500 \$ 115,080 \$ 13,454 \$ 36,500 \$ 36,500 \$ 104,685 \$ 22,148 \$ 132,500 \$ 165,034 \$ 75,000 \$ 16,557 \$ 75,000 \$ 30,350 \$ 3,185 \$ 5,000 \$ 3,641 \$ 25,000 \$ 1,020 \$ 25,000 \$ 43,857 \$ 40,362 \$ 1,500 \$ 1,388 \$ 2,500 \$ 10,324 \$ 25,000 \$ -	Budget Actual Budget Actual Budget \$ 104,685 \$ 22,148 \$ 132,500 \$ 115,080 \$ 115,000 104,685 22,148 132,500 165,034 115,000 75,000 16,557 75,000 30,350 75,000 3,185 3,185 5,000 3,641 5,000 25,000 1,020 25,000 43,857 25,000 1,500 1,388 2,500 10,324 10,000 - - 25,000 - -	Budget Actual Budget Actual Budget Year \$ 104,685 \$ 22,148 \$ 132,500 \$ 115,080 \$ 115,000	Budget Actual Budget Actual Budget Year to Date \$ 104,685 \$ 22,148 \$ 132,500 \$ 115,080 \$ 115,000 \$ 101,364 104,685 22,148 132,500 165,034 115,000 131,699 75,000 16,557 75,000 30,350 75,000 15,455 3,185 3,185 5,000 3,641 5,000 3,650 25,000 1,020 25,000 43,857 25,000 3,450 40,362 - 104,120 1,500 1,388 2,500 10,324 10,000 5,615 - 25,000 - - - -	Budget Actual Budget Actual Budget Year to Date Pr \$ 104,685 \$ 22,148 \$ 132,500 \$ 115,080 \$ 115,000 \$ 101,364 \$ 30,336 \$ 104,685 \$ 22,148 \$ 132,500 \$ 165,034 \$ 115,000 \$ 131,699 \$ 75,000 \$ 16,557 \$ 75,000 \$ 30,350 \$ 75,000 \$ 3,060 \$ 25,000 \$ 1,020 \$ 25,000 \$ 43,857 \$ 25,000 \$ 3,450 \$ 40,362 \$ 104,120 \$ 1,500 \$ 1,388 \$ 2,500 \$ 10,324 \$ 10,000 \$ 5,615 \$ 25,000	Budget Actual Budget Actual Budget Year to Date 2013-14 Projected \$ 104,685 \$ 22,148 \$ 132,500 \$ 115,080 \$ 115,000 \$ 101,364 \$ 154,100 104,685 22,148 132,500 185,034 115,000 131,699 194,500 75,000 18,557 75,000 30,350 75,000 15,455 21,000 3,185 3,185 5,000 3,641 5,000 3,060 5,000 25,000 1,020 25,000 43,857 25,000 3,450 15,000 1,500 1,388 2,500 10,324 10,000 5,615 8,500 5 25,000 - - - - - -	Budget Actual Budget Actual Budget Year to Date Projected \$ 104,685 \$ 22,148 \$ 132,500 \$ 115,080 \$ 115,000 \$ 101,364 \$ 154,100 \$ 13,454 \$ 36,500 \$ 36,500 \$ 115,000 \$ 131,699 \$ 194,500 \$ 104,685 \$ 22,148 \$ 132,500 \$ 165,034 \$ 115,000 \$ 131,699 \$ 194,500 \$ 75,000 \$ 16,557 \$ 75,000 \$ 30,350 \$ 75,000 \$ 15,455 \$ 21,000 \$ 3,185 \$ 3,185 \$ 5,000 \$ 3,641 \$ 5,000 \$ 3,080 \$ 5,000 \$ 25,000 \$ 1,388 \$ 2,500 \$ 10,324 \$ 10,000 \$ 5,615 \$ 8,500 \$ 25,000 \$ 25,000 \$ 25,000 \$ 25,000 \$ 25,000 \$ 3,615 \$ 3,600	Budget Actual Budget Actual Budget Year to Date Projected Budget \$ 104,685 \$ 22,148 \$ 132,500 \$ 115,080 \$ 115,000 \$ 101,364 \$ 154,100 \$ 254,600 13,454 36,500 104,685 22,148 132,500 165,034 115,000 131,699 194,500 295,000 75,000 16,557 75,000 30,350 75,000 15,455 21,000 50,000 3,185 3,185 5,000 3,641 5,000 3,060 5,000 5,000 25,000 1,020 25,000 43,857 25,000 3,450 15,000 5,000 40,362 - 104,120 145,000 225,000 1,500 1,388 2,500 10,324 10,000 5,615 8,500 10,000	2011-12 2011-12 2012-13 2012-13 2013-14 2013-14 2013-14 2014-15 2014

Expenses

Legal Fees - Includes funds for legal fees associated with PBWA meetings as well as the review and development of various agreements and other legal issues as they arise.

Accounting Fees - Includes costs related to annual financial statement audit.

Engineering Fees - Includes funds for services related to Puente Narrows underflow report.

<u>Professional Services</u> - Includes funds for government relations. Commission approved two year contract with Fuhrman Group. The costs of that contract to be shared equally by WVWD, RWD, and TVMWD. In addition, the PBWA has entered into a contract with Laser, LLC to assist the Agency in trying to secure IRWMP grant funds for the Pomona Basin Project.

Administrative Expenses - Includes funds for administrative costs, office supplies, bank fees, and insurance

Note: Project budgets will presented separately to the Commission for approval.

Kenri F. Pellissier

April 19, 2014

Dear Director:

I am writing in support of Jerry Gladbach as he seeks a fourth term as a Commissioner on the Local Agency Formation Commission for the County of Los Angeles (LAFCO).

I currently have the distinction of being the longest-serving commissioner on LAFCO, as my first term on the Commission started in 1980.

Over the course of four decades, I have worked with dozens of fellow commissioners. In my opinion, and with all due respect to some very fine colleagues, I can say with absolute certainty that Jerry stands out as an individual who has performed in an exemplary manner, both as a commissioner and as Chair for the last several years.

As a Commissioner, Jerry does a good job of contributing positive, thoughtful insights to our deliberations. Over the years he has earned the respect of fellow commissioners for his expertise, judgment, and perspective. When Jerry weighs in on a matter, and irrespective of whether I or my colleagues agree with his viewpoint, we all pay close attention. And he can be persuasive: on many occasions, I have viewed things differently after listening to his comments.

As Chair, Jerry has been our "steady hand," guiding the Commission through challenging and sometimes controversial issues. He does a good job of insuring that all parties get a fair opportunity to speak, yet still moves things along in an orderly fashion. When the Commission faces a difficult issue, with impassioned testimony on both sides, it is testament to Jerry's leadership that everybody feels that his or her voice was considered, regardless of the outcome.

On a personal note, I find Jerry to be diligent, honest, and ethical. He doesn't have an ax to grind or any specific "agenda," and he consistently works hard to achieve a fair outcome for everybody.

The special districts in Los Angeles County are fortunate to have Jerry serve as your representative on the Commission. I encourage you to support Jerry's candidacy for another four years on the Commission.

Lense B. O. Olhanier

Henri Pellissier

LAFCO Commissioner (Public Member)

BALLOT

SPECIAL DISTRICT LAFCO ${\color{red}{\bf REPRESENTATIVE}}$

Please vote for no more than one candidate.

E.G. "JERRY" GL	ADBACH
Occupation: Sponsor: Sponsor:	Water District Director Castaic Lake Water Agency Water Replenishment District of Southern California
MELVIN L. MATT	THEWS
Occupation: Sponsor:	Vice President/Director Foothill Municipal Water District

· NOMINATION

OF

INDEPENDENT SPECIAL DISTRICT REPRESENTATIVE TO THE

LOS ANGELES COUNTY LOCAL AGENCY FORMATION COMMISSION

To: Indep	endent Special District	Selection Committee
From: Casta	ic Lake Water Agency	
Date:Febru	ary 26, 2014	
Name of Candidate:	E. G. "Jerry"	Gladbach
Castaic Lake V	Vater Agency	is pleased to nominat
E.G. "Jerry" (Hadbach	as a candidate for appointment as special distric
elected official or a n	nember of the board of	ocal Agency Formation Commission. The nominee is a an independent special district appointed for a fixed term wing additional information together with a resume of the
Elective office:	Direc	etor
Agency:	Castaic Lake	Water Agency
Type of Agency:		Vater Agency
Term Expires:	January 2017	
Residence Address:	27491 Hillore	st Place, Valencia. CA 91354
Telephone Number:	(661) 297-220	00
PLEASE ATTACH RI		TE STATEMENT (limit one page)
4		ake Water Agency e of Agency)
	By: AMY	· aug,
	Its: President	

NOMINATION

OF

INDEPENDENT SPECIAL DISTRICT REPRESENTATIVE TO THE

LOS ANGELES COUNTY LOCAL AGENCY FORMATION COMMISSION

To: Ind	lependent Special District Selection Committee
From:	later Replenishment District
Date:3	-20-14
Name of Candidat	te: E.G. "Derry" Gladbach
Water	Replenishment District is pleased to nominate
E.G. "	Jerry" Gladbach as a candidate for appointment as special
	ENTATIVE to the Los Angeles Local Agency Formation Commission. The
nominee is an elect	ted official or a member of the board of an independent special district appointed
for a fixed term. F	For your consideration, we submit the following additional information together
with a resume of th	he candidate's qualifications.
Elective office:	
Agency:	
Гуре of Agency:	
Term Expires:	
Residence Address	
Геlephone:	9
PLEASE ATTACE	H RESUME OR CANDIDATE STATEMENT (limit one page)
WATER / REP	LENISHMENT DISTRICT OF SOUTHERN CALIFORNI (Name of Agency)
	BY: RUBERT KATHERMAN IIS: PRESIDENT

E.G. "Jerry" Gladbach

27491 Hillcrest Place / Volencia, CA 91354 Phone: (661) 297-2200 / Email: gjglad@aol.com

EXPERIENCE / COMMITMENT / DEDICATION

I would be honored to continue serving you on the Local Agency Formation Commission for Los Angeles County. As Chair of Los Angeles LAFCO I have urged the Commission to become more customer oriented. If reelected I would also be able to continue representing Los Angeles County on the California Association of Local Agency Formation Commissions' Board of Directors, even though I am not a member of the CALAFCO Board. Recognizing that Special Districts are an important segment of government in California, I will represent your concerns at LAFCO for Los Angeles County and CALAFCO.

LAFCO

Chair	2006 - present
First Vice-Chair	2005 - 2006
Commissioner	2002 - present
Alternate Commissioner	2001 - 2002

California Association of LAFCOs

President	2011 - 2012
Vice President	2010 - 2011
Treasurer	2008 - 2010
Secretary	2006 2008
Chair, CALAFCO Conference Committee	2008
Member, Board of Directors	2005 - 2013
Member, Water Committee	2005 - 2008

Association of California Water Agencies (ACWA)

President	2004 - 2005
Vico President	2002 - 2003
Region Chair	1998 – 2001
Board of Directors	1998 – present

ACWA - Joint Powers Insurance Authority

President	2010 – present
Executive Committee	2002 - 2003, 2006 - present
Board of Directors	2002 – present

Castalc Lake Water Agency

Board of Directors	1985 – present
President	1987 - 1990
Chair, Water Resources Committee	2003 - present
Chair, Finance, Administration, PR Committee	1991 - 2002

CALAFCO's "Outstanding Commissioner" Award 2013

Water Education Foundation, Board of Directors 1987 - 2009

Los Angeles Department of Water and Power

Leadership in Engineering, Management, Environmental Planning / retired after 35 years

Past Member, United States EPA Groundwater Task Force

Provided technical assistance to U.S. Commission on Water Quality

Past Member, Advisory Committee, CalPoly State University,

Civil and Environmental Engineering

Professional Engineer, Registered in California

Life Member, American Society of Civil Engineers

Master of Science Degree in Civil Engineering / Water Resources

PERSONAL

Married with 3 children, and 6 grandchildren, I have lived in the Santa Clarita Valley for over 45 years and have been devoted to community service for that entire period.

NOMINATION

OF

INDEPENDENT SPECIAL DISTRICT REPRESENTATIVE TO THE

LOS ANGELES COUNTY LOCAL AGENCY FORMATION COMMISSION

To: Indep	pendent Special District Selection Committee
From: FOOTHIL	L MUNICIPAL WATER DISTRICT
Date: FEBRU	ARY 25, 2014
Name of Candidate:	MELVIN L. MATTHEWS
FOOTHILL MI	INICIPAL WATTER DIFTIRICE is pleased to nominate
MELVIN L.1	as a candidate for appointment as special
district REPRESEN	TATIVE to the Los Angeles Local Agency Formation Commission. The
nominee is an elected	official or a member of the board of an independent special district appointed
for a fixed term. For	your consideration, we submit the following additional information together
with a resume of the	candidate's qualifications.
Elective office:	FOOTHILL MUNICIPAL WATER DISTRICT
Agency:	FOOTHILL MUNICIPAL WATER DISTRICT
Type of Agency:	MUNICIPAL WATER DISTRICT SPECIAL DISTRICT
Term Expires:	JANUARY 1, 2015
Residence Address:	2121 GLEN SPRINGS ROAD
	PASADENA, CA 91107
Геlephone:	626-622-9137
PLEASE ATTACH R	ESUME OR CANDIDATE STATEMENT (limit one page)
Foo	THILL MUNICIPAL WATER DISTRICT
	(Name of Agency)
	By: Taran Oplan
	Its: TREASURER

Melvin L. Matthews 2121 Glen Springs Road Pasadena, CA 91107-1015

Phone: 626-794-4167 Mobile: 626-622-9137

E-mail: mclmatthews@outlook.com



Mel is the general manager of the Kinneloa Irrigation District, a water company serving the Kinneloa Ranch area east of Altadena and portions of the City of Pasadena. He has served in this position for ten years. Before becoming general manager, he was elected to the Board of Directors of the Kinneloa Irrigation District in 1997 and served as chairman of the board or treasurer for seven years.

Mel is also concurrently serving as a director and vice-president on the board of the Foothill Municipal Water District. FWMD is a member of the Metropolitan Water District of Southern California and provides supplemental imported water to eight local water agencies. He also serves on the finance committee which oversees the financial matters of the district including the preparation of the budget.

Previously, Mel was in the cable television business for 32 years as founder and president of KTS Corporation and later with Charter Communications serving as the director of government and community relations after selling his cable systems to Charter in 1993.

Mel has extensive experience working on various projects and issues with the County of Los Angeles and cities as well as participating in community groups, homeowners' associations and service clubs. Mel has extensive education and experience in finance and has served as treasurer for many of these organizations.

Mel is active with the California Special Districts Association and the Association of California Water Agencies and has gained first-hand knowledge and experience of the issues and challenges facing special districts and public water agencies in providing services to the citizens of the County of Los Angeles and State of California.

Mel is a graduate of the University of California at Berkeley with a BS in Chemical Engineering. He has also earned a MBA in Operations Management from the Anderson Graduate School of Business at UCLA. He was born in Pasadena and still lives there with his wife, Donna. They have five children and ten grandchildren.



Rowland Water District Communication Strategies Update May 13, 2014

- Consumer Confidence Report
 - Layout in design
 - General Manager letter draft being prepared
 - Additional articles in development
 - Water quality data to be added
 - To be distributed June 2014
- Drought Messaging
 - Monitoring coverage
 - Specific article being drafted for CCR
- Emergency Media Response Protocol
 - SOPs drafted for inclusion in District emergency planning documents
 - Considers process, procedures, customer privacy and use of outside resources in crisis communications and response
- Press Releases (In Process)
 - New Water Source (distributed 3/25)
 - Bellflower Support
 - Shared Services
 - New Lobby Improvements
- On-going updates
 - Website (sliders and text updated as needed)
 - On-Hold Messages
 - Sponsorship consideration
- Administrative

Presentation Training and Writing Workshop – TBA



Memorandum

To:

Board of Directors

From:

Brittnie Van De Car

Public Affairs Representative

Date:

May 13, 2014

Re:

Public Affairs & Education Update

Classroom Presentations (October):

- May 8th- Jellick Elementary School
 - 3rd Grade
 - Water Cycle Bracelet
 - 3 classes total
 - 66 students reached
- May 13th- Blandford Elementary School
 - 1st Grade
 - States of Water and Water Conservation BINGO!
 - 5 classes total
 - 110 students reached
- May 15th- Northam Elementary School
 - 2nd Grade
 - States of Water and Water Conservation BINGO!
 - 4 classes total
 - 90 students will be reached

266 TOTAL STUDENTS

- Finalizing on Poster Contest
 - Judging
 - Letters to teachers and students
- Family Resource Fair on May 3, 2014
- Created a Journey of Water for the students to read and understand where the water comes from
- Keeping up-to-date with the WaterSense partnership program:
 - Printing appropriate promotional material and placing it at the Customer Service Counter for distribution to customers
 - Attending bi-monthly webinars on upcoming promotional items and programs put on by the Environmental Protection Agency (EPA) WaterSense program
- Created a Survey Monkey to send out to the teachers that have participated in the classroom presentations.
 - The Teacher Evaluations are anonymous and provide valuable feedback (see attached)
 - The feedback is used to develop and enhance future presentations
- Updating the Lobby Player on a daily/weekly basis

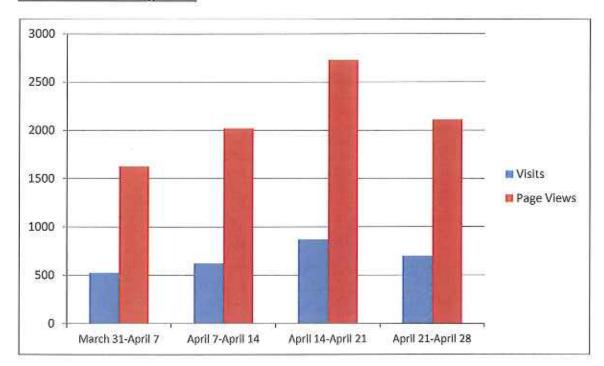


- Checking the Google Analytics weekly (see attached data charts)
 - The "Website Visits and Pageviews" allows us to determine the number of new vs. returning visitors and the source of viewing
 - The "Pageviews" allows us to evaluate which pages on the website are viewed most frequently
- Adding all new customer emails to Constant Contact to be utilized as a customer newsletter database
 - o Creating content, ideas and layout for monthly/bi-monthly newsletters
- Finalizing Welcome Kit content and design
- Checking weekly on the District's FaceBook and Twitter pages.
 - Posting necessary information on the pages.
- · Maintain and view District website on a daily basis
 - Update pages
 - Make relevant changes
 - Updating the Drought Monitor page weekly
 - Upload the Board packet, minutes and agendas when necessary
- Attended the WEWAC monthly meeting on Wednesday, April 23, 2014
- Scheduling classroom visits for teachers at Blandford Elementary, Telesis Academy and Jellick Elementary who were awarded a WEWAC EduGrant.
 - Will be taking pictures and assisting with their final reports

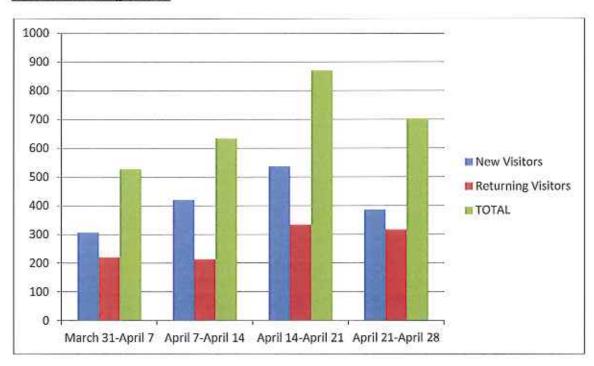
Brittnie L. Van De Car

Public Affairs Representative

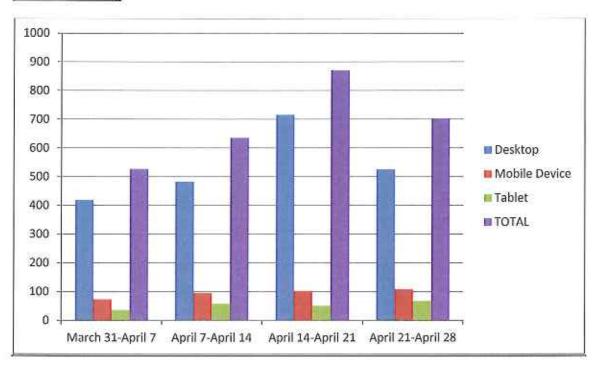
Website Visits and Pageviews



New vs. Returning Visitors



Source of Viewing



Direct Traffic

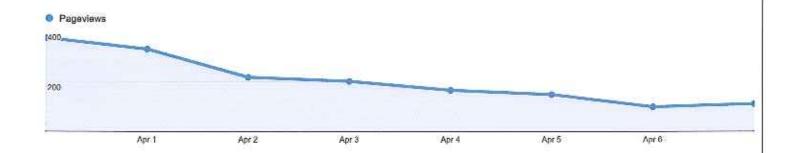
See Attached.

Pages

Mar 31, 2014 - Apr 7, 2014







	Page	Pageviews	Unique Pageviews	Avg, Time on Page	Entrances	Bounce Rate	% Exit	Page Value
		1,636 % of Total: 100,00% (1,636)	1,211 % of Total: 100.00% (1,211)	00:01:29 Site Avg 00:01:29 (0:00%)	530 % of Total: 100,00% (530)	34.91% Site Avg: 34,91% (0.00%)	32.40% Site Avg: 32.40% (0.00%)	\$0.00 % of Tota 0.00% (\$0.00
	· Home Page	545 (33.31%)	349 (28.82%)	00:00:55	323 (60.94%)	20.12%	28.81%	\$0.00 (0.00%
	2. /bill-pay-options/	248 (15.16%)	177 (14.62%)	00:00:45	46 (8.68%)	17.39%	12.90%	\$0.00 (0.00%
	3. /manage-and-pay-your-bill-online/	182 (11.12%)	162 (13.38%)	00:04:36	25 (4.72%)	76.00%	57.14%	\$0.00 (0.00%
	4. /start-stop-service/	83 (5.07%)	60 (4.95%)	00:00:28	14 (2.64%)	21.43%	10.84%	\$0.00 (0.00%
	5. /contact-info/	63 (3.85%)	47 (3.88%)	00:01:49	12 (2.26%)	75.00%	47.62%	\$0.00 (0.00%
	6. /start-service/	45 (2.75%)	33 (2.73%)	00:03:18	2 (0.38%)	50.00%	22.22%	\$0.00 (0.00%
i	7. /careers/	44 (2.69%)	35 (2.89%)	00:00:30	15 (2.83%)	86.67%	63.64%	\$0.00 (0.00%
	8. /tenant-owner-agreement/	38 (2.32%)	21 (1.73%)	00:03;29	2 (0.38%)	100.00%	26.32%	\$0.00 (0.00%
	9. /faq/	35 (2.14%)	30 (2.48%)	00:02:01	13 (2.45%)	69.23%	37,14%	\$0.00 (0.00%
	10. /confirmation/	26 (1.59%)	25 (2.06%)	00:02:51	3 (0.57%)	66.67%	65.38%	\$0.00 (0.00%

Apr 7, 2014 - Apr 14, 2014

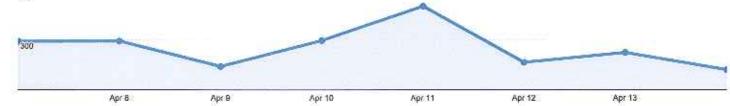
Pages



Explorer

Pageviews

600



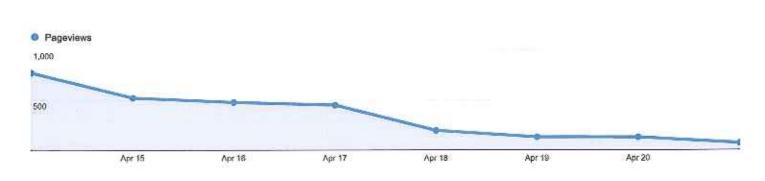
Page	Pageviews	Unique Pageviews	Avg. Time on Page	Entrances	Bounce Rate	% Exit	Page Value
	2,026 % of Total: 100.00% (2,026)	1,450 % of Tolat: 100.00% (1,450)	00:01:25 Site Avg: 00:01:25 (0.00%)	635 % of Total: 100.00% (635)	27.72% Site Avg: 27.72% (0.00%)	31.34% Site Avg: 31.34% (0.00%)	\$0.00 % of Tota 0.00% (\$0.00
1. Home Page	686 (33.86%)	470 (32.41%)	00:00:44	431 (67.87%)	16.71%	24.49%	\$0.00 (0.00)
2. /careers/	305 (15.05%)	164 (11.31%)	00:02:24	23 (3.62%)	86.96%	44.92%	\$0.00 (0.005
3. /bill-pay-options/	254 (12.54%)	176 (12.14%)	00:00:30	53 (8.35%)	7.55%	7.48%	\$0.00 (0.00%
4. /manage-and-pay-your-hill-online/	217 (10.71%)	176 (12.14%)	00:04:17	30 (4.72%)	43.33%	53.00%	\$0.00 (0.003
5. /start-stop-service/	65 (3.21%)	41 (2.83%)	00:00:21	8 (1.26%)	25.00%	7.69%	\$0.00 (0.009
6. /contact-info/	47 (2.32%)	42 (2.90%)	00:03:25	11 (1.73%)	81.82%	65.96%	\$0.00 (0.003
7. /start-service/	40 (1.97%)	27 (1.86%)	00:05:10	4 (0.63%)	25.00%	22.50%	\$0.00 (0.003
8. /faq/	29 (1.43%)	27 (1.86%)	00:01:20	8 (1.26%)	62.50%	34.48%	\$0.00 (0.007
9. /confirmation/	25 (1.23%)	23 (1.59%)	00:02:39	0 (0:00%)	0.00%	56.00%	\$0.00 (0.002
10. /category/agendaminutes/	24 (1.18%)	16 (1.10%)	00:00:17	3 (0.47%)	0.00%	4.17%	\$0.00 (0.009

Apr 14, 2014 - Apr 21, 2014

Pages

All Sessions





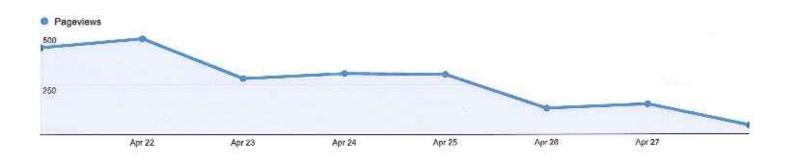
	Page	Pageviews	Unique Pageviews	Avg. Time on Page	Entrances	Bounce Rate	% Exit	Page Value
		2,729 % of Total: 100.00% (2,729)	1,952 % of Total: 100.00% (1,952)	00:01:31 Sile Avg: 00:01:31 (0.00%)	870 % of Total: 100.00% (870)	25,63% Site Avg: 25,63% (0.00%)	31.88% Site Avg: 31.88% (0.00%)	\$0.00 % of Total: 0.00% (\$0.00)
	1. Home Page	963 (35.29%)	679 (34.78%)	00:00:53	649 (74.60%)	15.87%	20.25%	\$0.00 (0.00%)
	2. /careers/	596 (21.84%)	341 (17.47%)	00:02:41	44 (5.06%)	65.91%	51,51%	\$0.00 (0.00%)
	3. /oill-pay-options/	243 (8.90%)	166 (8.50%)	00:00:39	35 (4.02%)	14.29%	10.29%	\$0.00 (0.00%)
	/manage-and-pay-your- bill-online/	166 (6.08%)	146 (7.48%)	00:05:28	20 (2.30%)	60.00%	54.22%	\$0.00 (0.00%)
Ī	5. /start-stop-service/	76 (2.78%)	57 (2.92%)	00:00:19	14 (1.61%)	21.43%	14.47%	\$0.00 (0.00%)
	6. /contact-info/	57 (2.09%)	50 (2.56%)	00:02:18	10 (1.15%)	90.00%	59.65%	\$0.00 (0.00%)
	7. /start-service/	45 (1.65%)	26 (1.33%)	00:04:20	1 (0.11%)	100.00%	17,78%	\$0.00 (0.00%)
	8. /about-us/	39 (1.43%)	35 (1.79%)	00:00:39	ß (0.69%)	16.67%	15.38%	\$0.00 (0.00%)
	9. /forms-documents/	31 (1.14%)	21 (1.08%)	00:01:00	3 (0.34%)	33.33%	9.68%	\$0.00 (0.00%)
	10. /construction-projects/	30 (1.10%)	18 (0.92%)	00:02:23	4 (0.46%)	75.00%	40.00%	\$0.00 (0.00%)

Apr 21, 2014 - Apr 28, 2014

Pages

All Sessions 100.00%

Explorer



Page		Pageviews	Unique Pageviews	Avg. Time on Page	Entrances	Bounce Rate	% Exit	Page Value
		2,115 % of Total: 100.00% (2,115)	1,574 % of Total: 100.00% (1,574)	00:01:31 Site Avg: 00:01;31 (0.00%)	703 % of Total: 100.00% (703)	29.73% Site Avg: 29.73% (0.00%)	33.24% Site Avg: 33.24% (0.00%)	\$0.00 % of Total: 0.00% (\$0.00
1. Hon	ne Page	743 (35.13%)	525 (33.35%)	00:00:48	488 (69.42%)	20.08%	27.32%	\$0.00 (0.00%
2. /careers/	*	288 (13,62%)	173 (10.99%)	00:02:18	39 (5.55%)	66.67%	51.39%	\$0.00 (0.00%
3. /bill-pay-o	ptions/	234 (11.06%)	179 (11.37%)	00:00:49	40 (5.69%)	5.00%	8.55%	\$0.00 (0.00%
4. /manage- bill-online	and-pay-your-	187 (8,84%)	164 (10.42%)	00:04:48	25 (3.58%)	68.00%	50.80%	\$0.00 (0.00%
5. /start-stop	-service/	72 (3.40%)	48 (3.05%)	00:00:52	9 (1.28%)	11.11%	15.28%	\$0.00 (0.00%
6. /contact-ir	nfo/	66 (3.12%)	55 (3.49%)	00:03:30	10 (1.42%)	50.00%	57.58%	\$0.00 (0.00%
7. /start-serv	ice/	36 (1.70%)	25 (1.59%)	00:04:08	2 (0.28%)	50.00%	22.22%	\$0.00 (0.00%
8. /about-us	t ·	28 (1.32%)	23 (1.46%)	00:00:26	8 (1.14%)	12.50%	21.43%	\$0.00 (0.00%
9. Atenant-ov	vner-agreeme	27 (1.28%)	24 (1,52%)	00:05:12	10 (1.42%)	90.00%	59.26%	\$0.00 (0.00%
10. /forms-do	cuments/	22 (1.04%)	17 (1.08%)	00:01:01	0 (0.00%)	0.00%	4.55%	\$0.00 (0.00%



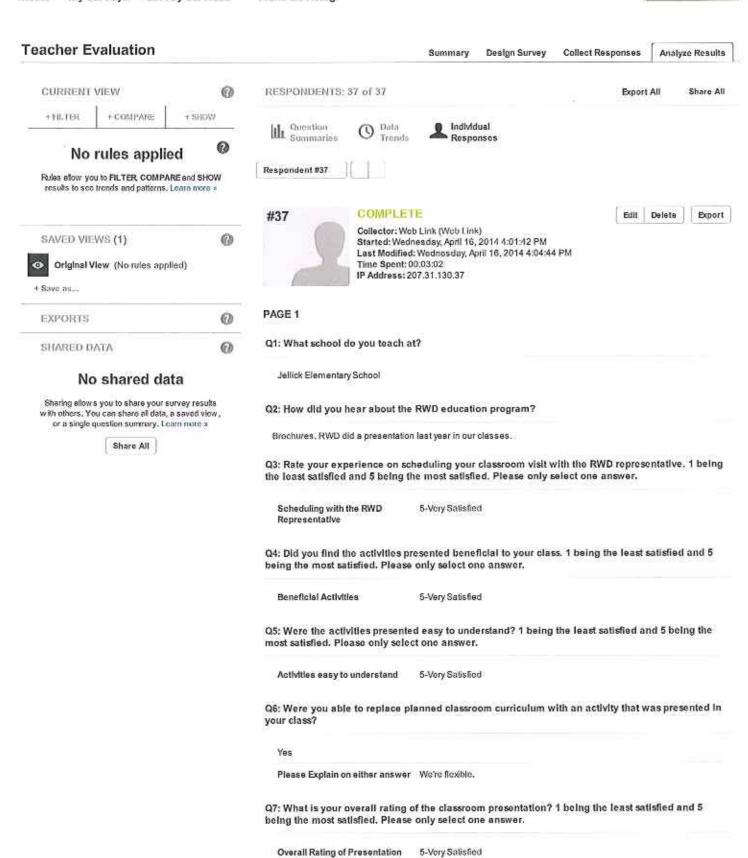
Homo

My Surveys Survey Services

Plans & Pricing



+ Create Survey



Q8: Of the activities your class participated in, please rate on a scale of 1-5.

(no label)

Water BINGOI

Water Cycle Activity

5

States of Water Activity

Tap Water Challenge Activity

Water Conservation Jeopardy

Water Matching Game

Water Supply & Conservation Presentation

Careers in Water Presentation

Q9: Please Identify activities presented in your classroom that were particularly beneficial for your class and please identify areas for improvement.

Water cycle activity. Everything was fine.

Q10: Do you have any additional comments about the presentation and your classrooms experience?

Great job!

Community: Developers • Facebook • Twitter • Linkedin • Our Blog • Google+ • YouTube

About Us: Management Team • Board of Directors • Partners • Newsroom • Contact Us • Jobs • Sitemap • Help

Policies: Terms of Use · Privacy Policy · Anti-Spam Policy · Security Statement · Email Opt-In




Language: English • Español • Português • Deutsch • Nederlands • Français • Русский • Italiano • Dansk • Svenska • 日本語 • 한국어 • 中文(繁語) • Türkçe • Norsk • Suemi

Copyright@ 1999-2014 SurveyMonkey

THREE VALLEYS MUNICIPAL WATER DISTRICT

Thursday, June 5, 2014 7:30am - 9:00am RSVP to: (909) 621-5568



Ronald Wildermuth, Public and Governmental Affairs Manager West Basin Municipal Water District

"Direct Potable Reuse: Beyond the Yuck Factor"

Ron will be discussing WateReuse Research Foundation's effort to address the barriers to direct potable reuse (DPR). This research will pave the way for purifying wastewater and using it as a future, new and sustainable drinking water supply.





Ken Deck, General Manager Rowland Water Dist. P.O. Box 8460 Rowland Helghts, CA 91748 RSVP to: (909) 621-5568 or

cdechaine@tvmwd.com by June 2nd

9174880460 8004

THREE VALLEYS MUNICIPAL WATER DISTRICT

LEADERSHIP BREAKFAST

Thursday, June 5, 2014

Ronald Wildermuth, West Basin Municipal Water District

"Direct Potable Reuse: Beyond the Yuck Factor"

Join us on Thursday, June 5th



Sheraton Fairplex Hotel, 601 W. McKinley Ave., Pomona

THREE VALLEYS MUNICIPAL WATER DISTRICT 1021 E. Miramar Avenue Claremont, CA 91711-2052



Cost is \$15 and it covers the breakfast buffet

"Direct Potable Reuse: Beyond the Yuck Factor"

Mr. Wildermuth has been the Public and Governmental Affairs Manager at West Basin Municipal Water District since 2008. He is committed to water reliability, water quality, sound resource and financial management, customer service and environmental stewardship.

He served as the Communications Director for Orange County Water District, a worldwide leader in groundwater management and water reuse from 1997 to 2008.

THURSDAY, June 5th 7:30am - 9:00am

Sheraton Fairplex Suites, 601 W. McKinley Ave.

Pomona, CA RSVP to: (909) 621-5568 As the Director of Corporate Relations for Parsons Corporation, one of the top international engineering and construction firms in the world, it ranked as the #1 design firm by Engineering News-Record magazine during his tenure from 1992-1997.

Mr. Wildermuth served as Public Relations Advisor to General H. Norman Schwarzkopf before, during and after the Gulf War, and supervisor of the entire Gulf War in-theater public relations effort (1989-1992). He is now a retired Navy Captain.

Mr. Wildermuth holds a Bachelor of Arts in International Relations and Society from St. Ambrose College; a Masters of Science in Public Relations from American University; another Masters of

Science in Naval Science from the Naval War College and is an Honors Graduate from the University of Oklahoma's Mass Communications Program.

Two time Public Relations Society of America (PRSA) Silver Anvil winner.

Photo courtesy of West Basin Municipal Water District

Join us for this interesting discussion! THREE VALLEYS MUNICIPAL WATER DISTRICT'S LEADERSHIP BREAKFAST

Cost is \$15 and it covers the breakfast buffet RSVP to: (909) 621-5568



Photo courtesy of West Basin Municipal Water District

Rose Perea

From:

Ken Deck

Sent:

Tuesday, April 29, 2014 11:03 AM

To:

Rose Perea

Subject:

Fwd: News From Urban Water Institute

Rosc, would you please add this to the agenda under conferences?

Thank you,

Ken

Sent from my iPhone

Begin forwarded message:


From: Julie Ackman <julic@urbanwater.com>
Date: April 29, 2014 at 9:32:24 AM PDT

To: <kdeck@rowlandwater.com>

Subject: News From Urban Water Institute

Reply-To: <julie@urbanwater.com>





The Urban Water Institute, Inc. is a Sierra snowpack nonprofit 501(c) (3) dedicated to providing information about Urban Water Resource and Clean Water Act issues to Professionals and Elected Officials. See about the organization and its Program schedule.

The "Urban Water Alert" is issued monthly. Brief articles submitted to julie@urbanwater.com and expressed by authors in submitted articles are their own.

Editor: Wayne A. Clark

Links to Member Sites: 949.679.9676 for information.

Quick Links

Our Website Events

Join Our Mailing Listi

11

Dinner Plates

It's been a long, cold and wet winter in parts of the United States. But in many parts of the world, from California to Southeast Asia, the land is parched from growing and persistent droughts. And that spells higher prices for many foods Americans put on the table during every meal.

Your food, your wallet and the California drought

American consumers are already feeling the pinch of rising food prices, and they will likely experience more-courtesy of California's devastating drought.

Storms give boost to dismal

A string of storms is giving a much-needed www.urbanwater.com for information boost to a dismal Sierra snowpack just before the traditional peak of the snow season.

by members and others may be Latest state drought plan are subject to editing. Opinions eases standards for Delta

State officials unveiled a longer-term plan to deal with the drought Wednesday, one which relaxes some water-quality standards sponsor and endangered species protections in the Delta to allow for more water to be sent south to parched cities and farms.

San Joaquin Valley sinking as groundwater stores are depleted

Flat as a tabletop, the furrowed, brown farm fields east of this San Joaquin Valley town are some of the most productive on Earth.

Merced Irrigation District farmers approve plan to increase water rates by \$80 per acre-foot

A two-month debate on irrigation water rates ended Friday with Merced County farmers showing major support for a dramatic fee hike.

Water surge aims to restore Colorado River delta

An unprecedented delivery of water from the Colorado River earmarked for environmental purposes is being sent to Mexico as part of a binational effort to restore some of the last remaining wetlands in this parched but biologically important region.

Bungling Drought Relief

Federal and state regulators have at last heeded pleas by California farmers to increase water exports from the Sacramento-San Joaquin Valley River Delta. Alas, the regulatory relief is too little, too late.

Bill would protect California homeowners association members who reduce water use for landscaping

A bill moving through the Legislature protects people in homeowner associations from retribution if they take steps to reduce water use for landscaping.

California looking to recycled water to ease drought concerns

Transforming sewage into clean water will be the wave of the future for many Californians, experts say.

Sites Reservoir: A long time in coming, a long way to go

p> The idea has been around for decades, and picked up speed the last dozen years. This month, another step forward was taken for plans to build Sites Reservoir near Maxwell. Congressmen John Garamendi, D-Fairfield, and Doug LaMalfa, R-Richvale, have introduced

Drought -- and neighbors -press Las Vegas to conserve water

Lake Mead, the reservoir that supplies 90% of Las Vegas' water, is ebbing as though a plug had been pulled from a bathtub drain. Deep beneath Lake Mead, a 23-foot-tall tunnel-boring machine grinds through stubborn bedrock in a billion-dollar effort to make sure water continues flowing to this thirsty resort city.

Feds seek comment on plan to dam three Delta waterways

The <u>U.S. Army Corps of Engineers</u> is seeking public comment on an emergency proposal by California water officials to temporarily dam three channels in the <u>Sacramento-San Joaquin Delta</u> in response to the drought.

AB 1331 Clears Senate Committee; New Bond Bill Emerges

Legislation that would place an \$8 billion

water bond on the November ballot cleared the Senate Natural Resources and Water Committee AB 1331 by Assembly Member Anthony Rendon (D-Lakewood) was approved with amendments on a 7-2 vote. The proposed bond would authorize \$1 billion in funding for safe drinking water projects, \$1.5 billion for protecting rivers, streams and watersheds, \$2 billion for regional drought preparedness and water reliability projects, \$1 billion for Delta sustainability and \$2.5 billion for water storage. Read more

Forward email

SafeUnsubscribe'



This email was sent to <u>kdeck@rowlandwater.com</u> by julie@urbanwater.com | <u>Update Profile/Email Address</u> | Instant removal with SafeUnsubscribe™ | Privacy Policy. Urban Water Institute | 18800 Von Karman Avenue | Suite 100 | Irvine | CA | 92612

Intentionally Left Blank

Intentionally Left Blank



Action Line

BOARD MEMBERS

CARLOS GOYTIA DIVISION I

DAVID D. DE JESUS DIVISION II

BRIAN BOWCOCK DIVISION III

BOB G. KUHN DIVISION IV

JOSEPH T. RUZICKA

JOHN W. "FRED" LANTZ DIVISION VI

DAN HORAN DIVISION VII

THREE VALLEYS

1021 E. Miramar Avenue

Claremont, CA 91711

Phone: 909-621-5568

Fax: 909-625-5470

www.threevalleys.com

Board Meetings are scheduled the first and third Wednesday of each month at 8:00 a.m. For additional Information: (909) 621-5568

The following is a summary of the Three Valleys Municipal Water District Regular Board Meeting of Wednesday, April 16, 2014

Approved: Motion No. 14-04-4983 approving consent calendar items A-J as follows: (A) Approve and file Board of Director Meeting Minutes – March 2014 for meetings held on March 5, 2014 and March 19, 2014; (B) Approve and file March 2014 financial reports—Change in Cash, Consolidated Listing of Investment Portfolio, YTD District Budget Monthly Status Report and Warrant Summary Disbursements; (C) Approve Resolution No. 14-04-729, In support of a water supply alert; (D) Approve support letter — Bay Delta Conservation Plan; (E) Approve New Policy: Campaign Disclosures; (F) Fiscal year ending 2013-14 project encumbrances; (G) Investment update as of March 31, 2014; (H) Approve Resolution No. 14-04-730 for Negotiated Tax Exchange, County Sanitation District Annexation No. 21-742; (I) Approve Resolution No. 14-04-731 for Negotiated Tax Exchange, County Sanitation District Annexation No. 21-743; (J) Approve Event-Activity Calendar(s): April - June, 2014. Motion No. 14-04-4983 passed with a 7-0 vote.

Approved: Motion No. 14-04-4984 to approve monthly payment request forms for March 2014 as submitted. Motion No. 14-04-4984 passed with a 7-0 vote.

Approved: Motion No. 14-04-4985 approving draft letter to Representative Judy Chu requesting extension of comment period for National Recreation Area legislation. Motion No. 14-04-4985 passed with a 7-0 vote.

Approved: Motion No. 14-04-4986 approving FY 14-15 TVMWD Budget Draft 2.1. Motion No. 14-04-4986 passed with a 7-0 vote.

Approved: Motion No. 14-04-4987 approving Resolution No. 14-04-732 — Water Rates and Charges for CY 2015. With passage of this resolution, TVMWD's rates for CY 2015 will be \$24/AF less than water purchased from the MWD Weymouth Plant. Motion No. 14-04-4987 passed with a 7-0 vote.

This summary may not include all agenda items and should not be construed as minutes of the meeting.

TVMWD is a water resources management agency that covers approximately 133 square miles and is governed by an elected board of seven officials. The present population is about 525,000. Since its formation, the Three Valleys Municipal Water District has installed some 37,000 feet of pipeline and delivered more than 175 billion gallons of water.



Action Line April 16, 2014 ~ Page 2 ~

Approved: Motion No. 14-04-4988 approving Resolution No. 14-04-733 — Initiate procedures to fix, adjust, levy and collect a water standby charge. A public meeting will be scheduled for June 4, 2014 at 8:00 a.m. to hear any protests, and a public hearing will be held on June 18, 2014 at 8:00 a.m. to hear any testimony for or against the standby charge for FY 2014-15 and to adopt the standby charge. Motion No. 14-04-4988 passed with a 7-0 vote.

Approved: Motion No. 14-04-4989 to add an item to the agenda for consideration to support Director De Jesus as a candidate for MWD Chairman. There were no public comments in opposition to this addition to the agenda. Motion No. 14-04-4989 passed with a 7-0 vote.

Approved: Motion No. 14-04-4990 for TVMWD Board of Directors to fully support Director David De Jesus as candidate for MWD Chairman with a vote on this issue by MWD to possibly occur as early as May 13, 2014. Motion No. 14-04-4990 passed with a 7-0 vote.

Important Upcoming Dates:

Wednesday, May 7, 2014

TVMWD Regular Board of Directors Meeting, CANCELLED

Wednesday, May 21, 2014

TVMWD Regular Board of Directors Meeting, 8:00 a.m.
TVMWD District Office—1021 East Miramar Avenue, Claremont, CA 91711

Wednesday, June 4, 2014

TVMWD Regular Board of Directors Meeting, 8:00 a.m.
TVMWD District Office—1021 East Miramar Avenue, Claremont, CA 91711

Thursday, June 5, 2014

TVMWD Leadership Breakfast, 7:30 a.m.

Sheraton Fairplex Hotel—601 W. McKinley Avenue, Pomona, CA 91768 "Direct Potable Reuse: Beyond the Yuck Factor" - Ronald Wildermuth, West Basin MWD RSVP to: 909-621-5568 or cdechaine@tvmwd.com (RSVP deadline: June 2, 2014)

Puente Basin Water Agency Statement of Revenues and Expenses Fiscal Year 2013 - 2014

	Budget 2013-2014	9/30/2013 Actual	12/31/2013 Actual	3/31/2014 Actual	6/30/2014 Actual	Total Expense To Date
Operating Revenues:						
Assessments - members	115,000	17,263	44,843	39,257	0	101,364
Other - TVMWD		6,789	13,422	10,125		30,336
Total Revenues	115,000	24,052	58,265	49,382	0	131,699
Operating Expenses:						
Legal fees	75,000	1,196	9,061	5,198	0	15,458
Accounting fees	5,000	0	3,060	0	0	3.060
Engineering fees	25,000	350	3,100	0	0	3,45
Professional Services	0	20,367	40.265	43,488	0	104,120
Administrative expense	10,000	2,139	2,778	697	0	5,61
Total Expenses	115,000	24,052	58,265	49,382	0	131,69
Net Income (Loss)	0	0	(0)	0	0	(

1	emaining Budget vailable
	(13,636)
	30,336
	16,699
	59,545
	1,940
	21,550
	(104,120)
	4,385
	(16,699
	0

9/30/2013 Actual	12/31/2013 Actual	3/31/2014 Actual	6/30/2014 Actual	Year to Date
			-3-11	
464,730	1,400,890	1,110,962	0	2,976,581
1,604,238	4,976,878	3,936,929	0	10,518,045
2,068,968	6,377,768	5,045,126	0	13,491,861
		2,765		2,765
2,068,968	6,377,768	5,047,891	0	13,494,626
	Actual 464,730 1,604,238 2,068,968	Actual Actual 464,730 1,400,890 1,604,238 4,976,878 2,068,968 6,377,768	Actual Actual Actual 464,730 1,400,890 1,110,962 1,604,238 4,976,878 3,936,929 2,068,968 6,377,768 5,045,126 2,765	Actual Actual Actual Actual 464,730 1,400,890 1,110,962 0 1,604,238 4,976,878 3,936,929 0 2,068,968 6,377,768 5,045,126 0 2,765 0 0

Capital Project: Pomona Basin Regional Groundwater Project	Contract Agreement	9/30/2013 Actual	12/31/2013 Actual	3/31/2014 Actual	6/30/2014 Actual	Year to Date
Revenues:	_					
Assessments - Members	275,000	0	0	11,559	0	11,559
Other - TVMWD	0	0	0	0	0	0
Project Expenses:						
RMC Invoices	275,000	3,528	22,511	30,236	0	56,275
Total Project	275,000	3,528	22,511	30,236	0	56,275

Life	to Date
	286,559
	186,603
	468,998
	468,998

Capital Project: Cal Domestic	Contract Agreement	9/30/2013 Actual	12/31/2013 Actual	3/31/2014 Actual	6/30/2014 Actual	Year to Date
Revenues: Capital Contributions	0	0	26,353	40.470		
Project Expenses:			20,353	43,170	0	69,523
Invoices	0	0	26,353	43,170	0	69,523
Total Project	0	0	26,353	43,170	0	69,523

Life	to Date
	421,767
	421,767
	421,767

Capital Project: La Habra	Contract Agreement	9/30/2013 Actual	12/31/2013 Actual	3/31/2014 Actual	6/30/2014 Actual	Year to Date
Revenues: Capital Contributions	0	198,929	0	0	0	198,929
Project Expenses:			1	-		
Invoices	0	198,929	0	0	0	198,929
Total Project	0	198,929	0	0	0	198,929

Life	to Date
	495,393
	495,393
	495,393

	Puente Basin Water Agency Statement of Cash Flows Fiscal Year 2013 - 2014							
Beginnin	g Balance							
		July 1, 2013	1 1	106,452.1				
Deposits								
Doposito	Ť° l	Rowland	3,049,708.45					
		WVWD	*************					
		TVMWD Total Deposits	91,892.98	13,724,432.0				
		Total Deposits		10,124,106.0				
Date	Check#	Disbursements						
07/16/13	802	The Furman Group	(10,075.00)					
07/16/13	803	Lagerlof, Senecal, Gosney & Kruse	(3,934.05)					
07/16/13	804	Civiltec Engineering	(1,385.00)					
07/16/13	805	InForm Decisions	(159.90)					
07/16/13	806	Depart, Of Water Resources The Furman Group	(764.15) (10,237.00)					
07/16/13 09/11/13	807 808	TVMWD - Water	(2,088,967.97)					
09/11/13	809	RMC Water and Environment	(82,051.37)					
10/01/13	810	Bank of America	(114.17)					
10/01/13	811	Lagerlof, Senecal, Gosney & Kruse	(2,667.50)					
10/01/13	812	The Furman Group	(20,367.00)					
10/01/13	813	ACWAJPIA	(2,139.00)					
10/10/13	814	TVMWD - Water	(2,234,848.87)					
11/04/13	815	WVWD - Admin	(2,194.98)					
11/04/13	816	Civiltec Engineering	(350.00)					
11/04/13	817	Lagerlof, Senecal, Gosney & Kruse	(1,622.50)					
11/04/13	818	The Furman Group	(10,075.00)					
11/04/13	819	RMC Water and Environment	(22,511.23)					
11/14/13	820	TVMWD - Water	(2,202,672.27) (21,936.25)					
11/25/13	821 822	C.Wells Pipeline Bank of America	(121.30)					
11/25/13	823	Lagerlof, Senecal, Gosney & Kruse	(2,351.25)					
11/25/13	824	The Furman Group	(10,060.00)					
11/25/13	825	Civillec Engineering	(350.00)					
12/16/13	826	TVMWD - Water	(1,940,246.37)					
12/16/13	827	ACWA Membership	(2,460.00)					
12/16/13	828	Civiltec Engineering	(2,750.00)					
12/16/13	829	The Furman Group	(10,065.00)					
2/16/13	830	Western Water Works	(4,416.68)					
01/14/14	831	TVMWD - Water	(2,009,290.87)					
02/04/14	832	Lagerlof, Senecal, Gosney & Kruse	(2,502.50)					
02/04/14	833	The Furman Group	(10,065.00)					
2/04/14	834	Mayer Hoffman	(3,060.00)					
2/04/14	835	RMC Water and Environment	(17,182.50)					
02/11/14	836	TVMWD - Water	(1,258,244.67)					
03/13/14	837 838	Bank of America Lagerlof, Senecal, Gosney & Kruse	(197.11) (2.585.00)					
03/13/14	839	The Furman Group	(10,000.00)					
03/13/14	840	Western Water Works	(18,169.34)					
3/13/14	841	Hill Brothers Chemical Co	(958.80)					
03/13/14	842	Univar USA Inc	(1,053.14)					
3/13/14	843	TVMWD - Water	(1,777,590.01)	// H H H H H H H H H H H				
		Total Disbursements	1	(13,782,792.75				
Ending B	alance	THE APPROX CAPACITY OF A SECUL		p_1025 V 5 W				
		March 31, 2014		48,091.38				