ROWLAND WATER DISTRICT

3021 South Fullerton Road Rowland Heights, CA 91748 (562) 697-1726

RWD BOARD VISION









Our Mission:

"Bound by our core values -- Accountability, Communication and Teamwork -- we are committed to providing the highest level of service to our customers -DEDICATED-RELIABLE-OUTSTANDING-PROFESSIONAL SERVICE"

> **Board of Directors Regular Meeting** July 14, 2015 6:00 p.m.



AGENDA

Regular Meeting of the Board of Directors July 14, 2015 6:00 PM

CALL TO ORDER

PLEDGE OF ALLEGIANCE

ROLL CALL OF DIRECTORS

Szu Pei Lu-Yang, President Robert W. Lewis, Vice President Anthony J. Lima John Bellah Teresa P. Rios

ADDITION(S) TO THE AGENDA

PUBLIC COMMENT ON NON-AGENDA ITEMS

Any member of the public wishing to address the Board of Directors regarding items not on the Agenda within the subject matter jurisdiction of the Board should do so at this time. With respect to items on the agenda, the Board will receive public comments at the time the item is opened for discussion, prior to any vote or other Board action. A three-minute time limit on remarks is requested.

Any person may make a request for a disability-related modification or accommodation needed for that person to be able to participate in the public meeting by telephoning Rose Perea, Secretary to the Board at (562) 697-1726, or writing to Rowland Water District, at P.O. Box 8460, Rowland Heights, CA 91748. Requests must specify the nature of the disability and the type of accommodation requested. A telephone number or other contact information should be included, so that District staff may discuss appropriate arrangements. Anyone requesting a disability-related accommodation should make the request with adequate time prior to the meeting in order for the District to provide the requested accommodation.

Any member of the public wishing to participate in the meeting, who requires a translator to understand or communicate in English, should arrange to bring a translator with them to the meeting.

Materials related to an item on this Agenda submitted after distribution of the Agenda packet are available for public review at the District office, located at 3021 S. Fullerton Road, Rowland Heights, CA 91748.

Tab 1 CONSENT CALENDAR

All items under the Consent Calendar are considered to be routine matters, status reports, or documents covering previous Board instruction. The items listed on the Consent Calendar will be enacted by one motion, unless separate discussion is requested.

1.1 Approval of the Minutes of Regular Board Meeting held on June 9, 2015

Recommendation: The Board of Directors approve the Minutes as presented.

1.2 Approval of the Minutes of Special Board Meeting held on June 23, 2015

Recommendation: The Board of Directors approve the Minutes as presented.

1.3 Demands on General Fund Account for May 2015

Recommendation: The Board of Directors approve the demands on the general fund account as presented.

1.4 Investment Report for May 2015

Recommendation: The Board of Directors approve the Investment Report as presented.

1.5 Water Purchases for May 2015

For information purposes only.

Next Special Board Meeting:

July 28, 2015, 5:00 p.m.

Next Regular Board Meeting:

August 11, 2015, 6:00 p.m.

Tab 2 ACTION ITEMS

This portion of the Agenda is for items where staff presentations and Board discussions are needed prior to formal Board action.

2.1 Review and Approve Directors' Meeting Reimbursements for June 2015

Recommendation: The Board of Directors approve the Meeting Reimbursements as presented.

2.2 Receive and File Pomona-Walnut-Rowland Joint Waterline Budget for fiscal year 2015-2016

Recommendation: The Board of Directors receive and file the Budget as presented.

2.3 Drought and Water Quality Update

Intentionally left blank.

2.4 Public Relations (Rose Perea)

- Communications Outreach (CV Strategies)
- Education Update

For information purposes only.

- 2.5 Discussion of Upcoming Conferences, Workshops, or Events (Including Items that May Have Arisen after the Posting of the Agenda)
 - 2015 California Special Districts Association Conference, September 21-24, 2015, Monterey, CA

Tab 3 LEGISLATIVE INFORMATION

3.1 Updates on Legislative Issues *Intentionally left blank.*

Tab 4 REVIEW OF CORRESPONDENCE

Intentionally left blank.

Tab 5 COMMITTEE REPORTS

- 5.1 Three Valleys Municipal Water District (Directors Lu-Yang/Lima)
 - Agenda Regular Board Meeting held June 17, 2015
 - Action Line Regular Board Meeting held June 17, 2015

There are no tabs for the remainder of the meeting.

- 5.2 **Joint Powers Insurance Authority** (Director Lewis/Mr. Coleman)
- 5.3 Association of California Water Agencies (Directors Lewis/Bellah)
- 5.4 Puente Basin Water Agency (Directors Lima/Lewis)
- 5.5 Project Ad-Hoc Committee (Directors Lima/Lu-Yang)
- 5.6 Regional Chamber of Commerce-Government Affairs Committee (Directors Lewis/Bellah)
- 5.7 PWR Joint Water Line Commission (Directors Lima/Rios)
- 5.8 Sheriff's Community Advisory Council (Directors Lu-Yang/Rios)

Tab 6 OTHER REPORTS, INFORMATION ITEMS AND COMMENTS

- **6.1** Finance Report (Mr. Henry)
- **6.2** Personnel Report (Mr. Coleman)
- **6.3** Engineer's Report (Mr. Warren)

Tab 7 ATTORNEY'S REPORT (Mr. Joseph Byrne)

Directors' and General Manager's Comments

Future Agenda Items

Late Business

No action shall be taken on any items not appearing on the posted agenda, except upon a determination by a majority of the Board that an emergency situation exists, or that the need to take action arose after the posting of the agenda.

ADJOURNMENT

President SZU PEI LU-YANG, Presiding



Minutes of the Regular Meeting of the Board of Directors of the Rowland Water District June 9, 2015 - 6:00 p.m. Location: District Office

PLEDGE OF ALLEGIANCE

ROLL CALL OF DIRECTORS

President Szu Pei Lu-Yang Vice President Robert W. Lewis Director Anthony J. Lima Director Teresa P. Rios

ABSENT:

Director John Bellah

OTHERS PRESENT:

Joseph Byrne, Legal Counsel, Best Best & Krieger
Dan Horan, Three Valleys Municipal Water District
Joe Ruzicka, Three Valleys Municipal Water District
Kirk Howie, Three Valleys Municipal Water District
Mr. and Mrs. Harry Peterson, Residents
David and Teri Malkin, Residents
Erin La Combe Gilhuly, CV Strategies
Alberto Resurreccion, Silang Water District, Republic of the Philippines
Teddy De La Cruz, Silang Water District, Republic of the Philippines

ROWLAND WATER DISTRICT STAFF

Tom Coleman, General Manager Rose Perea, Director of Administrative Services Sean Henry, Finance Officer Dave Warren, Director of Operations Brittnie Van De Car, Public Relations Representative

ADDITION(S) TO THE AGENDA

None.

PUBLIC COMMENT ON NON-AGENDA ITEMS

None.

Tab 1 - CONSENT CALENDAR

Upon motion by Director Lewis, seconded by Director Lima, the Consent Calendar was approved by a 4-0 vote; Director Bellah being absent

Ayes: Directors Lu-Yang, Lima, Lewis and Rios

Noes: None Abstain: None Absent: Bellah

The approval of the Consent Calendar included:

1.1

Approval of the Minutes of Regular Board Meeting Held on May 12, 2015

1.2

Approval of the Minutes of Special Board Meeting Held on May 26, 2015

1.3

Demands on General Fund Account for April 2015

1.4

Investment Report for April 2015

1.5

Water Purchases for April 2015

Next Special Board Meeting

Next Regular Board Meeting

June 23, 2015, 5:00 p.m.

July 14, 2015, 6:00 p.m.

Tab 2 - ACTION ITEMS

2.1

Approve Directors' Meeting Reimbursements for May 2015

Upon motion by Director Lima, seconded by Director Lewis, the Directors' Meeting Reimbursement Report was approved by a 4-0 vote; Director Bellah being absent.

Ayes: Directors Lu-Yang, Lima, Lewis and Rios

Noes: None Abstain: None Absent: Bellah

2.2

Introduce Delegation from the Republic of the Philippines

General Manager, Tom Coleman, introduced the delegation from the Republic of the Philippines and noted that there were six (6) water districts represented in the delegation. He advised the Board that they had been given a tour of the facilities and that members of staff and the delegation were able to engage in a question and answer session prior to the meeting.

2.3

Presentation by Brittnie Van De Car, Public Relations Representative, on Edu-Grant Award to Telesis Academy of Science and Math

Brittnie Van De Car presented a Power Point presentation high lighting the various outreach programs completed during the past year and, in particular, provided video on the drone which had been purchased with Grant funds by the Telesis Academy. The drone is able to detect areas where over-watering has taken place as it hovers over these areas which can be a valuable tool during the current drought restrictions.

Receive and File Water Storage and Export Agreement Between Main San Gabriel Basin Watermaster and Puente Basin Water Agency

General Manager, Tom Coleman, advised the Board that the Puente Basin Water Agency had approved the Agreement at its June 4, 2015, meeting.

After discussion, a motion was made by Director Lima, seconded by Director Rios, to receive and file the Agreement as presented. The motion was approved by a 4-0 vote; Director Bellah being absent.

Ayes:

Directors Lu-Yang, Lima, Lewis and Rios

Noes: Abstain: None

Abstain: None Absent: Bellah

2.5

Review and Approve Rowland Water District Budget - Fiscal Year 2015-2016

Mr. Coleman advised the Board that no changes were made to the Budget following the Budget Workshop.

After discussion a motion was made by Director Lima, seconded by Director Rios, to approve the Rowland Water District Budget for Fiscal Year 2015-2016 as presented. The motion was approved by a 4-0 vote; Director Bellah being absent.

Ayes:

Directors Lu-Yang, Lima, Lewis and Rios

Noes:

None

Abstain:

None

Absent: Bellah

2.6

Review and Approve 2015-2016 Salary Schedule

Mr. Coleman explained that the Board had already adopted a 1.5% cost of living adjustment for all positions as a part of the budget approval, but that CalPERS requires its contracting agencies to certify their salary schedule at least once a year for purposes of enabling CalPERS to ensure that compensation is not "spiked" in the last year prior to retirement.

After discussion a motion was made by Director Lima, seconded by Director Rios, to approve the 2015-2016 salary schedule as presented. The motion was approved by a 4-0 vote; Director Bellah being absent.

Ayes:

Directors Lu-Yang, Lima, Lewis and Rios

Noes: Abstain:

None None

Absent:

Bellah

Approve the Surplus of Ricoh 3500 Copier

Mr. Coleman advised the Board that the copier had been donated to the Rowland Unified School District and that he was requesting that the Board approve the surplus of the Ricoh 3500 Copier.

After discussion a motion was made by Director Lewis, seconded by Director Lima, to approve the surplus of the copier. The motion was approved by a 4-0 vote; Director Bellah being absent.

Ayes: Directors Lu-Yang, Lima, Lewis and Rios

Noes: None Abstain: None Absent: Bellah

2.8

Review and Approve Minimum Paid Sick Leave Policy

Mr. Coleman advised that effective July 1, 2015, any employee not otherwise provided paid leave sufficient to cover at least twenty-four (24) hours of absence on an annual basis (which would affect part-time employees) will be granted 24 hours on July 1, 2015 for use during the remainder of the calendar year. Every year thereafter, on January 1, each covered employee shall receive an annual grant of 24 hours Minimum Paid Sick Leave.

The proposed Minimum Paid Sick Leave Policy places the District in compliance with the requirements of the Healthy Workplaces, Healthy Families Act of 2014 at Labor Code Section 246(e)(2).

After discussion a motion was made by Director Lima, seconded by Director Rios, to approve the Policy as presented. The motion was approved by a 4-0 vote; Director Bellah being absent.

Ayes: Directors Lu-Yang, Lima, Lewis and Rios

Noes: None Abstain: None Absent: Bellah

2.9

Public Relations (Rose Perea)

Mrs. Perea advised that staff was preparing for the Home & Garden Expo to be held on June 27, 2015. Along with the conservation materials they usually provide at community events, they are planning to have more rebate information as well as rebate items on display so that customers can actually see what the items look like.

Communications Outreach (CV Strategies)

Erin La Combe Gilhuly, CV Strategies, reported that the Consumer Confidence Report (CCR) had been completed and had been sent to the printer for printing and that the postcards to be mailed to all customers had also been delivered for printing. She also advised that a "draft" Strategic Plan is in the process of being completed for review at the Strategic Planning Workshop.

Education Update

For information purposes.

Discussion of Upcoming Conferences, Workshops, or Events (Including Items that May Have Arisen after the Posting of the Agenda)

- 2015 Home & Garden Expo, June 27, 2015, 10:00 a.m. to 9:00 p.m., Four Seasons Plaza, City of Industry, CA
- Approve the payment of a meeting stipend to President Lu-Yang for her speaking engagement at the 2015 Home & Garden Expo, June 27, 2015, 10:00 a.m. to 9:00 p.m., City of Industry, CA

After discussion, and upon motion made by Director Lima, seconded by Director Lewis, the Board approved the payment of a meeting stipend to President Lu-Yang for her speaking engagement at the Home & Garden Expo event by a 4-0 vote; Director Bellah being absent.

Ayes: Directors Lu-Yang, Lima, Lewis and Rios

Noes: None Abstain: None Absent: Bellah

■ Three Valleys MWD 65th Anniversary Celebration, July 15, 2015, 8:00-11:00 a.m., 1021 Miramar Avenue, Claremont, CA

Directors Lu-Yang, Lewis, Rios and Lima requested that staff RSVP to the invitation on their behalf.

 2015 California Special Districts Association Conference, September 21-24, 2015, Monterey, CA

The Board requested that this event be included on the July Agenda.

Tab 3 LEGISLATIVE INFORMATION

3.1

Updates on Legislative Issues

None.

Tab 4 REVIEW OF CORRESPONDENCE

None.

Tab 5 COMMITTEE REPORTS

5.1

Three Valleys Municipal Water District

Director Lima reported on his attendance at the May 20, 2015 Board meeting and advised that various financial reports were discussed and approved and that the General Manager's evaluation had been conducted in closed session. Approval of the General Manager's Agreement was deferred until the June 3, 2015 meeting.

5.2

Joint Powers Insurance Authority

Nothing to report.

Association of California Water Agencies

Nothing to report.

5.4

Puente Basin Water Agency

Director Lima reported on the meeting held on June 4, 2015, and advised that the Cal Domestic Water Company and Pomona Basin Regional Groundwater Projects had been discussed as well as an update given on Federal Funding and the Proposition 84 Grant.

5.5

Project Ad-Hoc Committee

Nothing to report.

5.6

Regional Chamber of Commerce

Director Lewis reported on his attendance at the Government Affairs Committee meeting held on June 8, 2015.

5.7

PWR Joint Water Line Commission

Nothing to report. Next meeting, June 18, 2015. At 3:30 p.m.

5.8

Sheriff's Community Advisory Council

Nothing to report.

Tab 6 OTHER REPORTS, INFORMATION ITEMS AND COMMENTS

6.1

Finance Report

Nothing to report.

6.2

Personnel Report

Mr. Coleman advised that the two new employees hired by the District would be starting on June 16, 2015.

6.3

Engineer's Report

Director of Operations, Dave Warren, reported that construction on the Cal Domestic Pressure Reducing Station had been halted until further determination of the pipeline alignment could be established.

Tab 7 ATTORNEY'S REPORT

Nothing to report.

Directors' and General Manager's Comments None.	
Future Agenda Items None.	
Late Business None.	
A motion was made by Director Lima, seconded adjourn the meeting. The meeting was adjourned	
	Attest:
SZU PEI LU-YANG	TOM COLEMAN
Board President	Board Secretary



Minutes of the Special Meeting of the Board of Directors of the Rowland Water District

June 23, 2015 – 5:00 p.m. Location: District Office

PLEDGE OF ALLEGIANCE

ROLL CALL OF DIRECTORS

President Szu Pei Lu-Yang Vice President John Bellah Director Anthony J. Lima Director Robert W. Lewis Director Teresa P. Rios

ABSENT:

None.

OTHERS PRESENT:

Erin La Combe-Gilhuly, CV Strategies

ROWLAND WATER DISTRICT STAFF:

Tom Coleman, General Manager

PUBLIC COMMENT ON NON-AGENDA ITEMS

COMMENTS:

None.

Tab 1 ACTION ITEMS

1.1 CLOSED SESSION

President Lu-Yang adjourned the meeting to closed session at 5:10 p.m. and announced that the purpose of the closed session, and the provision of the Brown Act authorizing the closed session were listed in the agenda.

a. Public Employee Performance Evaluation Pursuant to Government Code Section 54957. Performance Review for General Manager.

The closed session was adjourned and the Board resumed the meeting in open session at 7:37 p.m. President Lu-Yang reported in open session that no reportable action was taken.

Directors' and General Manager's Comments
None.

Future Agenda Items None.

Late Business
None

Next Regular Board Meeting

July14, 2015, 6:00 p.m.

A motion was made by Director Lima, seconded by Director Rios, and unanimously carried to adjourn the meeting. The meeting was adjourned at 7:43 p.m.

	Attest:		
SZU PEI LU-YANG		OM COLEMAN	•
Board President	В	Board Secretary	

1 3

ROWLAND WATER DISTRICT

Check Register - GL DETAILW/DESCRIPTION Check Issue Dates: 5/1/2015 - 5/31/2015

Page: 1 Jun 01, 2015 07:57AM

Report Criteria:

Report type: GL detail

Rep	oort type: GL	uetan					
GL Period	Check Issue Date	Check Number	Vendor Number	Payee	Description	Check Amount	
19666							
05/15	05/07/2015	19666	1000	ACWA/JPIA	EMPLOYEE HEALTH BENEFITS	36,618.38	
05/15	05/07/2015	19666	1000	ACWA/JPIA	EMPLOYEE VISION BENEFITS	593.04	
05/15	05/07/2015	19666	1000	ACWA/JPIA	EMPLOYEE ASSISTANCE PROGRAM	63.25	
05/15	05/07/2015	19666	1000	ACWA/JPIA	DIRECTORS HEALTH BENEFITS	6,945.26	
05/15	05/07/2015	19666	1000	ACWA/JPIA	RETIREES HEALTH BENEFITS	10,474.44	
T	otal 19666:					54,694.37	
9667							
05/15	05/07/2015	19667	62250	AMERICAN BACKFLOW PREVENTION	MEMBERSHIP RENEWAL-DAVE WARREN	65.00	
							
Т	otal 19667:					65.00	
9668							
05/15	05/07/2015	19668	1165	ANTIMITE TERMITE & PEST	MONTHLY PEST CONTROL SERVICE	105.00	
T	otal 19668:					105.00	
9669				1711710 0FD) (0FD (140DFD) (140)	TDAOU OFFINIOR	049.40	
05/15	05/07/2015	19669	3850	ATHENS SERVICES (MODERN SVC)	TRASH SERVICE	218.19	
т.	otal 19669:					218.19	
	otal 19009.						
9670							
05/15	05/07/2015	19670	162	BASIN VALVE CO-SIGNAL HILL	ACCURACY CHECK-MINOR CALIBRATION	209.61	
					•		
T	otal 19670:					209.61	
9671				DD 0 0DE0141 1444 0TE 0ED)/(0E0	DIODOCAL CRAMACTE	E20 E0	
05/15	05/07/2015	19671	62432	BDC SPECIAL WASTE SERVICES	DISPOSAL SP WASTE	530.50	
т.	otal 19671:					530.50	
,	U(a) 190/1.						
9672							
05/15	05/07/2015	19672	62597	BEST BEST & KRIEGER	LEGAL FEES-GENERAL COUNSEL	2,121.49	
05/15	05/07/2015	19672	62597	BEST BEST & KRIEGER	LEGAL FEES-WATER LAW	338.50	
	05/07/2015	19672	62597	BEST BEST & KRIEGER	LEGAL FEES-LABOR AND EMPLOYEMENT	2,146.00	
					•		
T	otal 19672:				_	4,605.99	
9673	05/07/0045	40070	00400	OVETRATECIES	COMMUNICATION SERVICES	5,513.81	
05/15	05/07/2015	19673	62439	CVSTRATEGIES	COMMUNICATION SERVICES	5,515.61	
To	otal 19673:					5,513.81	
					-	<u> </u>	
9674							
05/15	05/07/2015	19674	330	FUEL PRO INC	ANNUAL EMPLOYEE TRAINING-EQUIPMENT	145.00	
To	otal 19674:					145.00	
0675							
9675 05/45	05/07/2015	10675	2600	HARPER & ASSOCIATES ENG.	Provide engineering services for the prep and tech spe	1,100.00	
05/15 05/15	05/07/2015	19675 19675		HARPER & ASSOCIATES ENG.	Engineering services for the prep and teen spec Engineering services prep and tech specs and inspetio	1,250.00	
UDITO	05/07/2015	190/0	∠080	HAN EN & ACCOUNTIES LING.	Engineering concince prop and took opeco and hispotto	.,	

ROWLA	ND WATER	DISTRICT		_	ETAILW/DESCRIPTION 5/1/2015 - 5/31/2015	Jun 01, 2015	Page: 2 07:57AM
GL Period	Check Issue Date	Check Number	Vendor Number	Payee	Description	Check Amount	
Т	otal 19675:					2,350.00	
19676 05/15	05/07/2015	19676	2724	HOME DEPOT CREDIT SERVICES	MATERIAL & SUPPLIES	309.61	
	otal 19676:					309.61	
19677							
05/15	05/07/2015	19677	244	INFOSEND INC	BILLING SERVICE	1,623.93	
T	otal 19677:					1,623.93	
19678						0.17.00	
05/15	05/07/2015	19678 19678		MANAGED MOBILE INC MANAGED MOBILE INC	FREIGHTLINER TRUCK 27 WALTON TRAILER	617.02 165.68	
05/15 05/15	05/07/2015 05/07/2015	19678		MANAGED MOBILE INC	WALTON TRAILER	604.71	
Te	otal 19678:					1,387.41	
19679							
05/15	05/07/2015	19679		MCMASTER-CARR SUPPLY CO	MATERIAL FOR WHITTIER BOOSTER STATION PR	122.30	
05/15	05/07/2015	19679	257	MCMASTER CARR SUPPLY CO	CREDIT MEMO TOOLS & SUPPLIES	136.12- 184.02	
05/15 05/15	05/07/2015 05/07/2015	19679 19679	257 257	MCMASTER-CARR SUPPLY CO MCMASTER-CARR SUPPLY CO	CREDIT MEMO	45.95-	
To	otal 19679:					124.25	
19680 05/15	05/07/2015	19680	62525	MORROW-MEADOWS CORPORATION	SCADA MAINTENANCE	900.00	
To	otal 19680:					900.00	
1 9681 05/15	05/07/2015	19681	4500	PETTY CASH	MISC EXPENSES	148.23	
To	otal 19681:					148.23	
19682							
05/15	05/07/2015	19682		QUINN COMPANY	MAINTENANCE AGREEMENT (3 GEN-SETS)	703.78	
05/15 05/15	05/07/2015 05/07/2015	19682 19682	5740 5740	QUINN COMPANY QUINN COMPANY	MAINTENANCE AGREEMENT (3 GEN-SETS) MAINTENANCE AGREEMENT (3 GEN-SETS)	563.91 643.29	
To	otal 19682:					1,910.98	
19683 05/15	05/07/2015	19683	62447	REEB GOVERNMENT RELATIONS LLC	LOBBYIST	1,500.00	
	otal 19683:					1,500.00	
						······································	
19684 05/15	05/07/2015	19684	62562	RMC WATER AND ENVIRONMENT	Engineering-RWD Tomich Booster Pump Station Upgr	8,918.50	
05/15	05/07/2015	19684	62562	RMC WATER AND ENVIRONMENT	RECYCLED WATER ON CALL SERVICES	755.00	
05/15	05/07/2015	19684	62562	RMC WATER AND ENVIRONMENT	POTABLE WATER ON CALL SERVICES	1,465.50	
05/15	05/07/2015	19684	62562	RMC WATER AND ENVIRONMENT	Design and Construction for the Chestnut Bypass & Ha	41,273.57	

ROWLA	AND WATER I	DISTRICT		Check Register - GL D Check Issue Dates:	Page: Jun 01, 2015 07:57A	
GL Period	Check Issue Date	Check Number	Vendor Number	Payee	Description	Check Amount
Т	otal 19684:					52,412.57
19685 05/15	05/07/2015	19685	5625	SAN GABRIEL VALLEY WATER ASSN	QUARTERLY LUNCHEON MEETING-T COLEMAN, R	75.00
Т	otal 19685:					75.00
19686 05/15	05/07/2015	19686	62396	SOUTH COAST AQMD	HOT SPOTS PROGRAM FEE	120.84
Т	otal 19686:					120.84
19687 05/15	05/07/2015	19687	2185	SWRCB ACCOUNTING OFFICE	LARGE WATER SYSTEM FEES	7,699.20
Т	otal 19687:					7,699.20
19688 05/15	05/07/2015	19688	2180	SWRCB-DWOCP	D2 RENEWAL-RAYMOND ALGORRI	60.00
Т	otal 19688:					60.00
19689 05/15	05/07/2015	19689	5900	THE GAS COMPANY	GAS UTILITY BILL	59.48
T	otal 19689:					59.48
19690 05/15	05/07/2015	19690	7100	U S POSTAL SERVICE	STANDARD MAIL/PERMIT 5030	220.00
T	otal 19690:					220.00
19691 05/15 05/15	05/07/2015 05/07/2015	19691 19691		UNION BANK NA UNION BANK NA	CUSTODY FEES CUSTODY FEES	2,065.00 1,996.00
T	otal 19691:					4,061.00
19692 05/15	05/07/2015	19692	62355	USA BLUE BOOK	PREMIUM 2 GREASE/CHEVRON RANDO OIL	230.52
Te	otal 19692:					230.52
19693 05/15	05/07/2015	19693	62462	VERIZON	CONFERENCE CALLING	31.20
Te	otal 19693:					31.20
19694						
05/15 05/15 05/15	05/07/2015 05/07/2015 05/07/2015	19694 19694 19694	205	WARREN GRAPHICS WARREN GRAPHICS WARREN GRAPHICS	48 HOUR DOORHANGERS (2000 SHEETS) RWD LABELS (800) ORANGE DOORHANGERS (2000)	489.52 209.68 451.44
75	otal 19694:					1,150.64

ROWLA	ND WATER [DISTRICT		Check Register - GL Check Issue Date	Page: Jun 01, 2015 07:57A		
GL Period	Check Issue Date	Check Number	Vendor Number	Payee	Description	Check Amount	
19695 05/15 05/15	05/07/2015 05/07/2015	19695 19695		XCEPTIONAL NETWORKS, INC XCEPTIONAL NETWORKS, INC	PHONE NETWORK BILLABLE SERVICES QMS SOFTWARE ASSURANCE-RENEWAL-BALANC	737.50 176.41	
т	otal 19695:					913.91	
19696 05/15	05/07/2015	19696	2180	SWRCB-DWOCP	D2 RENEWAL-ANDREW ANTUNEZ	60.00	
Т	otal 19696:					60.00	
19697 05/15	05/07/2015	19697	62613	SWRCB	NPDES PERMITS	2,062.00	
Т	otal 19697:					2,062.00	
19699 05/15	05/12/2015	19699	3375	ANTHONY LIMA	MILEAGE REIMBURSEMENT	52.44	
Т	otal 19699:					52.44	
19700 05/15	05/13/2015	19700	62524	BRITTNIE VAN DE CAR	MILEAGE REIMBURSEMENT	77.05	
T	otal 19700:					77.05	
19701 05/15	05/13/2015	19701	6966	CINTAS CORPORATION LOC 693	UNIFORM RENTAL	2,904.10	
Т	otal 19701:					2,904.10	
19702 05/15	05/13/2015	19702	62309	CITY OF INDUSTRY CITY HALL	RECYCLED WATER SYSTEM	9,924.55	
T	otal 19702:					9,924.55	
19703 05/15	05/13/2015	19703	29	DANIEL WARREN	TOTAL EXPENSES-WORK BOOTS	126.69	
T	otal 19703:					126.69	
19704 05/15	05/13/2015	19704	16	DAVE WARREN	TOTAL EXPENSES-GAS	174.95	
T	otal 19704:					174.95	
19705 05/15	05/13/2015	19705	2253	DUKE'S LANDSCAPING INC	GARDENING SERVICE	2,100.00	
T	otal 19705:					2,100.00	
19706 05/15	05/13/2015	19706	1754	ED BUTTS FORD	MAINTENANCE TRUCK 9, 20	903.09	
Т	otal 19706:					903.09	

ROWL	WLAND WATER DISTRICT			_	ETAILW/DESCRIPTION 5/1/2015 - 5/31/2015	Page: Jun 01, 2015 07:57AN	
GL Period	Check Issue Date	Check Number	Vendor Number	Payee	Description	Check Amount	
19707 05/15	05/13/2015	19707	2300	FEDERAL EXPRESS	POSTAGE	66.08	
Т	otal 19707:					66.08	
19708 05/15 05/15	05/13/2015 05/13/2015	19708 19708		INFOSEND INC	BILLING SERVICE BILLING SERVICE	24.92 2,107.83	
т	otal 19708:					2,132.75	
19709 05/15 05/15	05/13/2015 05/13/2015 Total 19709:	19709 19709		JANITORIAL SYSTEMS JANITORIAL SYSTEMS	MONTHLY JANITORIAL SERVICES WINDOW CLEANING INSIDE & OUT	600.00 300.00 900.00	
	otal 19709.						
19710 05/15	05/13/2015	19710	62227	KIWANIS CLUB OF HACIENDA HEIGH	SPONSORSHIP-2015 RIBFEST DINNER	250.00	
Т	otal 19710:					250.00	
19711 05/15 05/15	05/13/2015 05/13/2015	19711 19711		LOS ANGELES COUNTY CLERK LOS ANGELES COUNTY CLERK	NOTICE OF EXEMPTION FILING FEE NOTICE OF EXEMPTION FILING FEE	37.50 37.50	
Т	otal 19711:					75.00	
19712 05/15 05/15	05/13/2015 05/13/2015	19712 19712		MARCOS ASPEITIA IV MARCOS ASPEITIA IV	TOTAL EXPENSES-WORK BOOTS NON REIMBURSEABLE EXPENSE-WORK BOOTS	217.99 8.73-	
T	otal 19712:					209.26	
19713 05/15	05/13/2015	19713	62377	OREILLY AUTOMOTIVE STORES INC	AUTO SUPPLIES	27.23	
T	otaí 19713:					27.23	
19714 05/15	05/13/2015	19714	62243	POLLARDWATER.COM EAST	MATERIAL FOR RES	457.68	
Te	otal 19714:					457.68	
19715 05/15	05/13/2015	19715	5000	PUENTE BASIN WATER AGENCY	ASSESSMENT FOR ATTORNEY FEES	3,000.00	
Т	otal 19715:					3,000.00	
19716 05/15	05/13/2015	19716	5740	QUINN COMPANY	REPLACE IGNITION SWITCH-CAT	627.34	
To	otal 19716:					627.34	
19717 05/15	05/13/2015	19717	62460	RYAN WHITE	TOTAL EXPENSES-WORK BOOTS	140.62	

ROWLA	ND WATER I	DISTRICT		•	DETAILW/DESCRIPTION s: 5/1/2015 - 5/31/2015	Page: Jun 01, 2015 07:57
GL Period	Check Issue Date	Check Number	Vendor Number	Payee	Description	Check Amount
Te	otal 19717:					140.62
9718						
05/15	05/13/2015	19718	62502	S & J SUPPLY COMPANY, INC	TOOLS & SUPPLIES	109.39
05/15	05/13/2015	19718		S & J SUPPLY COMPANY, INC	SUPPLIES FOR RES	267.93
05/15	05/13/2015	19718		S & J SUPPLY COMPANY, INC	SUPPLIES FOR VALVES	560.54
05/15	05/13/2015	19718		S & J SUPPLY COMPANY, INC	SUPPLIES FOR VALVES	517.76
Te	otal 19718:					1,455.62
9719						
05/15	05/13/2015	19719	180	SEAN HENRY	MILEAGE REIMBURSEMENT	45.43
To	otal 19719:					45.43
9720						
05/15	05/13/2015	19720	62166	SO CAL GAS CO	GAS UTILITY BILL-2505 ARTIGAS	52.25
To	otal 19720:					52.25
9721						
05/15 05/15	05/13/2015 05/13/2015	19721 19721		SO CALIFORNIA EDISON SO CALIFORNIA EDISON	OFFICE & PUMPING POWER OFFICE & PUMPING POWER	16,585.21 1,842.80
	otal 19721:	,,,,				18,428.01
9722 05/15	05/13/2015	19722	62395	TRANSWORLD SYSTEMS INC	COLLECTION FEES	38.11
To	otal 19722:					38.11
9723						
05/15	05/13/2015	19723	205	WARREN GRAPHICS	1000 WINDOW ENVELOPES	210.60
To	otal 19723:					210.60
9724						
05/15	05/19/2015	19724		PWR JT WATER LINE COMMISSION	268.4 AC FT-MARCH 2015 WATER	241,291.60 11,348.45
05/15 05/15	05/19/2015 05/19/2015	19724 19724		PWR JT WATER LINE COMMISSION PWR JT WATER LINE COMMISSION	MWD CAPACITY RESERVATION CHARGE TVMWD CONNECTED CAPACITY CHARGE	1,137.31
05/15 05/15	05/19/2015	19724		PWR JT WATER LINE COMMISSION	TVMWD WATER USE CHARGE	2,332.56
05/15	05/19/2015	19724		PWR JT WATER LINE COMMISSION	BUDGET ASSESSMENT-1ST QUARTER	11,096.00
To	otal 19724:					267,205.92
9725	0E/04/0045	40705	750	A & D ELECTRIC	INDUSTRY BOOSTER STATION	841.45
05/15	05/21/2015	19725	750	A & B ELECTRIC	INDUSTRI BOOSTER STATION	
To	otal 19725:					841.45
9726 05/15	05/21/2015	19726	4600	AIRGAS USA LLC	TANK RENTAL	63.65
Ta	otal 19726:					63.65
10	J.G. 101 EU.					

ROWLA	AND WATER I	DISTRICT		-	ETAILW/DESCRIPTION 5/1/2015 - 5/31/2015	Page: 7 Jun 01, 2015 07:57AM
GL Period	Check Issue Date	Check Number	Vendor Number	Payee	Description	Check Amount
19727 05/15	05/21/2015	19727	400	AT&T MOBILITY	MOBILE PHONES, IPADS	1,838.65
Т	otal 19727:					1,838.65
19728 05/15	05/21/2015	19728	62432	BDC SPECIAL WASTE SERVICES	LANDFILL	600.00
Т	otal 19728:					600.00
19729 05/15 05/15 05/15 05/15 05/15 05/15	05/21/2015 05/21/2015 05/21/2015 05/21/2015 05/21/2015 05/21/2015	19729 19729 19729 19729 19729 19729	1476 1476 1476 1476	BUSINESS CARD (VISA)	EMPLOYEE REC, RETIRMENT, CONFERENCES &	3,563.25 3,944.00 306.50 14.99 100.03 161.50
Т	otal 19729:					8,090.27
19730 05/15	05/21/2015	19730	62071	CALIFORNIA LIVING INC	INTERIOR PLANT MAINTENANCE	430.00
Т	otal 19730:					430.00
19731 05/15	05/21/2015	19731	403	CASELLE INC	CONTRACT SUPPORT CHARGES	1,176.00
19732 05/15	otal 19731: 05/21/2015	19732	1900	CLINICAL LAB OF S B	WATER SAMPLES	1,176.00
T	otal 19732:					1,157.50
19733 05/15	05/21/2015	19733	1270	CORELOGIC SOLUTIONS LLC	PROPERTY DATA INFO	109.00
Te	otal 19733:					109.00
19734 05/15 05/15 05/15	05/21/2015 05/21/2015 05/21/2015	19734 19734 19734	5600	G M SAGER CONSTRUCTION G M SAGER CONSTRUCTION G M SAGER CONSTRUCTION	ASPHALT ASPHALT ASPHALT	7,105.10 785.80 4,398.80
To	otal 19734:					12,289.70
19735 05/15 05/15	05/21/2015 05/21/2015	19735 19735		HIGHROAD INFORMATION TECHNOL HIGHROAD INFORMATION TECHNOL	MANAGED SERVICES DATA CENTER	4,416.67 2,557.00
To	otal 19735:					6,973.67
19736 05/15	05/21/2015	19736	62435	INDUSTRY PUBLIC UTILITY COMMISS	PUMPING POWER-PUMPSTATION 2A	3,820.79

ROWLA	ND WATER I	DISTRICT		Check Register - GL DETAILW/DESCRIPTION Check Issue Dates: 5/1/2015 - 5/31/2015					
GL Period	Check Issue Date	Check Number	Vendor Number	Payee	Description	Check Amount			
T	otal 19736:					3,820.79			
9737									
05/15	05/21/2015	19737	244	INFOSEND INC	BILLING SERVICE	8.46			
05/15	05/21/2015	19737	244	INFOSEND INC	PROGRAMMING-CALCULATION REVISION	150.00			
T	otal 19737:					158.46			
9738									
5/15	05/21/2015	19738		LA HABRA HEIGHTS COUNTY WATER	WATER PURCHASE	15,372.39			
)5/15	05/21/2015	19738	62610	LA HABRA HEIGHTS COUNTY WATER	WHEELING CHARGE-LHH	1,397.00			
T	otal 19738:					16,769.39			
739									
05/15	05/21/2015	19739		LINCOLN FINANCIAL GROUP	LIFE INSURANCE	255.96			
05/15	05/21/2015 05/21/2015	19739 19739		LINCOLN FINANCIAL GROUP LINCOLN FINANCIAL GROUP	SHORT/LONG TERM DISABILITY DIRECTORS LIFE & AD&D BENEFITS	782.69 34.40			
05/15	05/21/2015	19739	02000	ENACOFIA LIAVIACIVE CICCOL	BINESTONS EII E WADAS SEINENTS				
T	otal 19739:					1,073.05			
9 740 05/15	05/21/2015	19740	62476	NETWORKFLEET INC	MONTHLY SERVICE	399.20			
T	otal 19740:					399.20			
744									
9 741 05/15	05/21/2015	19741	62181	ONE TOUCH OFFICE TECHNOLOGY	RICOH COLOR COPIER MPC6003	15,733.06			
T	otal 19741:					15,733.06			
9742									
05/15	05/21/2015	19742	62125	PREMIER ACCESS	EMPLOYEES' DENTAL BENEFITS	2,904.50			
)5/15	05/21/2015	19742	62125	PREMIER ACCESS	DIRECTORS DENTAL BENEFITS	552.73			
5/15	05/21/2015	19742	62125	PREMIER ACCESS	RETIREES' DENTAL BENEFITS	690.25			
T	otal 19742:					4,147.48			
9743									
05/15	05/21/2015	19743	5000	PUENTE BASIN WATER AGENCY	ASSESSMENT FOR SIX BASINS GROUNDWATER P	174.95			
05/15	05/21/2015	19743		PUENTE BASIN WATER AGENCY	ASSESSEMENT FOR CONSULTING FEES	90.00			
05/15	05/21/2015	19743		PUENTE BASIN WATER AGENCY	ASSESSEMENT FOR CONSULTING FEES ASSESSMENT FOR SIX BASINS GROUNDWATER P	300.00 370.68			
)5/15	05/21/2015	19743		PUENTE BASIN WATER AGENCY PUENTE BASIN WATER AGENCY	ASSESSMENT FOR SIX BASINS GROUNDWATER P	24,287.92			
05/15 05/15	05/21/2015 05/21/2015	19743 19743		PUENTE BASIN WATER AGENCY	ASSESSMENT FOR SIX BASINS GROUNDWATER P	1,261.57			
)5/15)5/15	05/21/2015	19743		PUENTE BASIN WATER AGENCY	ASSESSMENT FOR SIX BASINS GROUNDWATER P	3,768.13			
)5/15	05/21/2015	19743		PUENTE BASIN WATER AGENCY	ASSESSMENT FOR CONSULTING FEES FOR SIX B	13,549.75			
05/15	05/21/2015	19743		PUENTE BASIN WATER AGENCY	ASSESSEMENT FOR CONSULTING FEES-REGION	9,836.46			
05/15	05/21/2015	19743		PUENTE BASIN WATER AGENCY	ASSESSMENT FOR BANK ANALYSIS FEES	84.95			
05/15	05/21/2015	19743	5000	PUENTE BASIN WATER AGENCY	ASSESSMENT FOR PROFESSIONAL FEES	3,366.67			
Te	otal 19743:					57,091.08			
9744 05/15	05/21/2015	19744	5005	PUENTE BASIN WATERMASTER	2015-16 OPERATING BUDGET	13,656.03			

ROWLA	ND WATER I	DISTRICT		Check Register - GL DE Check Issue Dates:		Page: Jun 01, 2015 07:57Al
GL Period	Check Issue Date	Check Number	Vendor Number	Payee	Description	Check Amount
To	otal 19744:					13,656.03
19745 05/15	05/21/2015	19745	62502	S & J SUPPLY COMPANY, INC	TOOLS & SUPPLIES	55.60
To	otal 19745:					55.60
19746 05/15	05/21/2015	19746	6075	STAPLES CREDIT PLAN	OFFICE SUPPLIES	279.85
Te	otal 19746:					279.85
19747 05/15	05/21/2015	19747	6600	THREE VALLEYS MUN WATER DIST	LEADERSHIP BREAKFAST-RESERVATIONS 7	140.00
To	otal 19747:					140.00
19748 05/15	05/21/2015	19748	6950	UNDERGROUND SERVICE ALERT	SERVICE ALERT	274.50
To	otal 19748:					274.50
19749 05/15	05/21/2015	19749	323	UPS	POSTAGE	14.04
To	otal 19749:					14.04
19750 05/15	05/21/2015	19750	62355	USA BLUE BOOK	CHEVRON RANDO HD OIL	414.32
To	otal 19750:					414.32
19751 05/15	05/21/2015	19751	62353	VERIZON BUSINESS	PHONE SYSTEM-VOIP/VOICE LINE	866.98
To	otal 19751:					866.98
19752 05/15	05/21/2015	19752	321	WIENHOFF DRUG TESTING INC	RANDOM DRUG TESTING	130.00
To	otal 19752:					130.00
19753 05/15	05/21/2015	19753	62568	XCEPTIONAL NETWORKS, INC	MANAGED SERVICE	300.00
To	otal 19753:					300.00
19754 05/15	05/28/2015	19754	1050	ACWA JOINT POWERS INSURANCE A	PROPERTY INSURANCE RENEWAL	40,721.00
Т	otal 19754:					40,721.00
19755 05/15	05/28/2015	19755	62615	BIG B'S BARBECUE	BBQ-MARK'S RETIREMENT LUNCHEON	1,050.30

Page: 1 5 07:57AM	Jun 01, 2015	DETAILW/DESCRIPTION s: 5/1/2015 - 5/31/2015	· •		DISTRICT	ND WATER D	ROWLA
	Check Amount	Description	Payee	Vendor Number	Check Number	Check Issue Date	GL Period
	1,050.30					otal 19755:	To
							51515
	508,024.90	PM 22 CONNECTION	PUENTE BASIN WATER AGENCY	62558	51515	05/15/2015	05/15
	1,409.90	TVMWD CONNECTION CAPACITY	PUENTE BASIN WATER AGENCY	62558	51515	05/15/2015	05/15
	1,665.02	TVMWD EQUIVALENT SMALL METER	PUENTE BASIN WATER AGENCY	62558	51515	05/15/2015	05/15
	1,360.71	TVMWD WATER USE CHARGE	PUENTE BASIN WATER AGENCY	62558	51515	05/15/2015	05/15
	9,993.79	MWD CAPACITY CHARGE	PUENTE BASIN WATER AGENCY	62558	51515	05/15/2015	05/15
	36,850.01	ADJUSTMENT FOR LA HABRA PRODUCTION (JAN	PUENTE BASIN WATER AGENCY	62558	51515	05/15/2015	05/15
	559,304.33					otal 51515:	To
							52215
	4,424.41	CONFERENCE, MEETINGS & MISC EXPENSES	AMERICAN EXPRESS	1070	52215	05/22/2015	05/15
	180.75	CONFERENCE, MEETINGS & MISC EXPENSES	AMERICAN EXPRESS	1070	52215	05/22/2015	05/15
	114.60	CONFERENCE, MEETINGS & MISC EXPENSES	AMERICAN EXPRESS	1070	52215	05/22/2015	05/15
	732.04	CONFERENCE, MEETINGS & MISC EXPENSES	AMERICAN EXPRESS	1070	52215	05/22/2015	05/15
	5,451.80					otal 52215:	To
	1,212,504.16					rand Totals:	G

Summary by General Ledger Account Number

GL Account		Debit	Credit	Proof	
	11184-0	15,733.06	.00	15,733.06	
	11505-0	52,739.37	136.12-	52,603.25	
	222100	190.80	1,212,694.96-	1,212,504.16	
	51210-0	15,372.39	.00	15,372.39	
	51310-0	786,166.51	.00	786,166.51	
	51410-1	3,693.27	.00	3,693.27	
	51410-2	2,547.21	.00	2,547.21	
	51410-3	1,665.02	.00	1,665.02	
	51410-5	21,342.24	.00	21,342.24	
	51510-0	9,924.55	.00	9,924.55	
	51610-0	1,397.00	.00	1,397.00	
	51810-0	24,752.03	.00	24,752.03	
	51910-0	3,751.62	.00	3,751.62	
	52210-0	2,555.82	.00	2,555.82	
	52310-0	20,406.00	.00	20,406.00	
	54210-0	600.00	.00	600.00	
	54211-0	12,034.40	.00	12,034.40	
	54213-0	725.61	.00	725.61	
	54214-0	1,864.10	.00	1,864.10	
	54216-0	900.00	.00	900.00	
	54218-0	841.45	.00	841.45	
	54219-0	53,339.46	.00	53,339.46	
	56210-0	1,918.03	.00	1,918.03	
	56211-0	4,061.00	.00	4,061.00	
	56214-0	279.85	.00	279.85	
	56215-0	65.00	.00	65.00	
	56216-0	1,761.39	.00	1,761.39	
	56217-0	174.92	.00	174.92	

Check Register - GL DETAILW/DESCRIPTION Check Issue Dates: 5/1/2015 - 5/31/2015

Page: 11 Jun 01, 2015 07:57AM

Proof	Credit	Debit	GL Account
6,105.99	.00	6,105.99	56218-0
3,000.00	.00	3,000.00	56218-1
4,909.55	.00	4,909.55	56219-0
6,973.67	.00	6,973.67	56220-0
6,070.31	.00	6,070.31	56221-0
8,368.41	.00	8,368.41	56223-0
40,721.00	.00	40,721.00	56310-0
13,526.85	.00	13,526.85	56312-0
491.10	.00	491.10	56320-0
36,618.38	.00	36,618.38	56411-0
2,904.50	.00	2,904.50	56413-0
593.04	.00	593.04	56415-0
255.96	.00	255.96	56416-0
11,164.69	.00	11,164.69	56417-0
782.69	.00	782.69	56418-0
63.25	.00	63.25	56419-0
7,532.39	.00	7,532.39	56421-0
2,182.84	.00	2,182.84	56510-0
1,461.38	.00	1,461.38	56710-0
6,008.50	8.73-	6,017.23	56812-0
612.67	45.95-	658.62	57312-0
1,157.50	.00	1,157.50	57315-0
2,220.50	.00	2,220.50	57316-0
120.00	.00	120.00	57320-0
8,183.81	.00	8,183.81	57321-0
.00	1,212,885.76-	1,212,885.76	Grand Totals:

Report Criteria:

Report type: GL detail

Rowland Water	District	J	Page: un 01, 2015 08:03AN			
Report Criteria: Detail Repo						
Check Number	Date		Payee			
19662	05/20/2015	JAZZ INC				
	Sequence	Source	Description	GL Account	Amount	Check Amount
	1	796702-13	Void - DEPOSIT REFUND-1355 DARIUS COURT	22810-0	215.32-	215.32-
			Grand Totals:			215.32-

Rowland Water District Memorandum

To: Thomas Coleman, General Manager

From: Sean S. Henry, Finance Officer

CC:

Date: June 1, 2015

Subject: Investment Update – May 2015

Economic Review: The next meeting of the Federal Reserve is scheduled for June 16th. The last meeting was held on March 28th. The Fed Funds rate remains at a target range of 0 to ½ percent. At the meeting, the Federal Reserve stated "economic growth slowed during the winter months, in part reflecting transitory factors. The pace of job gains moderated, and the unemployment rate remained steady. A range of labor market indicators suggests that underutilization of labor resources was little changed. Growth in household spending declined; households' real incomes rose strongly, partly reflecting earlier declines in energy prices, and consumer sentiment remains high. Business fixed investment softened, the recovery in the housing sector remained slow, and exports declined." The latest reading of the Consumer Price Index (CPI) for Los Angeles, Riverside and Orange Counties was 0.5 for the month of April. The previous reading was 0.5 in March.

LAIF Update: LAIF ended the month of April with a yield of 0.28%. This represents no change from the month of March. A comparison with last year shows a .05 basis point increase from April 2014 when the yield stood at 0.23%.

RWD Investments: Rowland Water District's bond portfolio carries an average yield of 1.22%. This represents a .01 basis point increase from the month of April and a 0.94 basis point premium to LAIF. The District had no bond purchases or maturities in the month of May. The District CD Placement program carries an effective yield of 0.74% and an average maturity of 457 days.

Rowland Water District 3021 South Fullerton Road Rowland Heights, CA 91748 Tel (562) 697-1726

ROWLAND WATER DISTRICT SUMMARY OF CASH AND INVESTMENTS FOR MONTH ENDED MAY 31, 2015

CASH

Citizens Business Bank 619,719.17 Comerica Bank MMIA 16,383.42 **636,102.59 TOTAL CASH**

COMERICA SECURITIES CD PLACEMENT	NA	1mth - 2 Years	NA	NA	NA	0.74%	457	2,179,000.00	12.07%
LOCAL AGENCY INVESTMENT FUND (LAIF)	NA	NA	NA	NA	NA	0.28%	NA	2,718,546.18	15.06%

								- ,,	10.0070
BNY MELLON INVESTMENTS		1	Durchase	_					
(UNION BANK CUSTODIAN)	Term	Quantity	Purchase	Current Price	Maturity Date	Effective	Next Call	Current Value	% of
Fedl Natl Mtg Assn	5 Year	250,000,00	Price	1		Yield	TO A STATE OF THE		Portfolio
US Treasury Note	5 Year	250,000.00	102.061	100.363	07/28/15	2.38%	NA	250,907.50	1.39%
US Treasury Note	5 Year	250,000.00	100.266	101.648	03/31/16	2.25%	NA	254,120.00	1.41%
US Treasury Note	5 Year		101.219	101.313	07/31/16	1.50%	NA	253,282.50	1.40%
Fedl Natl Mtg Assn	5 Year	250,000.00	101.231	100.758	10/31/16	1.00%	NA	251,895.00	1.40%
US Treasury Note	5 Year	250,000.00	100.639	101.250	11/15/16	1.38%	NA	253,125.00	1.40%
Fed Natl Mtg Assn		250,000.00	99.942	100.602	11/30/16	0.88%	NA	251,505.00	1.39%
Fed Nati Mtg Assn	5 Year	200,000.00	101.194	100.981	01/30/17	1.25%	NA	201,962.00	1.12%
US Treasury Note	5 Year	250,000.00	100.083	100.214	08/28/17	0.88%	NA	250,535.00	1.39%
	5 Year	250,000.00	99.559	99.750	09/30/17	0.63%	NA	249,375.00	1.38%
Fed Natl Mtg Assn Fed Home Loan Mtg Corp	5 Year	250,000.00	100.019	99.983	12/20/17	0.88%	NA	249,957.50	1.38%
US Treasury Note	5 Year	200,000.00	99.289	99.643	01/12/18	0.75%	NA	199,286.00	1.10%
	5 Year	200,000.00	99.742	99.648	02/28/18	0.75%	NA	199,296.00	1.10%
US Treasury Note	4 Year	250,000.00	99.539	101.203	06/30/18	1.38%	NA	253,007.50	1.40%
Fed Natl Mtg Assn	5 Year	500,000.00	100.300	99.512	05/21/18	0.88%	NA	497,560.00	2.76%
US Treasury Note	5 Year	250,000.00	99.727	101.008	09/30/18	1.38%	NA	252,520,00	1.40%
US Treasury Note	5 Year	250,000.00	99.868	100.914	11/30/18	1.38%	NA	252,285,00	1.40%
US Treasury Note	5 Year	250,000.00	99.137	101.258	12/31/18	1.50%	NA	253,145,00	1.40%
US Treasury Note	5 Year	250,000.00	100.172	101.195	01/31/19	1.50%	NA	252,987,50	1.40%
US Treasury Note	5 Year	250,000.00	99.140	101.133	02/28/19	1.50%	NA	252,832,50	1.40%
US Treasury Note	5 Year	250,000.00	99.617	101.523	03/31/19	1.63%	NA	253,807.50	1.40%
US Treasury Note	5 Year	250,000.00	98.719	100.164	04/30/19	1.26%	NA	250,410.00	1.40%
US Treasury Note	5 Year	100,000.00	98.532	99.531	10/31/19	1.27%	NA	99,531.00	1.41%
US Treasury Note	5 Year	250,000.00	99.359	99.805	01/31/20	1.38%	NA	249,512.50	1.39%
US Treasury Note	5 Year	250,000.00	99.047	98.438	03/31/20	1.14%	NA	246,095.00	0.55%
US Treasury Note	5 Year	250,000.00	99.016	99.555	04/30/20	1.38%	NA	248,887.50	1.38%
Cash Reserve Account						0.01%		66,554.61	0.37%
Total BNY Mellon Investments								6,294,382.11	34.86%
MERRILL LYNCH INVESTMENTS		T .	Purchase	T		Effective			
(UNION BANK CUSTODIAN)	Term	Quantity	Price	Current Price	Maturity Date		Next Call	Current Value	% of
Fedi Nati Mtg Assn	5 Year	480,000,00	100,625	101.014	09/28/16	Yield 1.25%			Portfolio
Fedi Nati Mtg Assn	5 Year	500,000.00	100.898	101.250	11/15/16		NA	484,867.20	2.69%
Fedl Home Loan Mtg Corp	5 Year	465,000.00	100.427	100,660	03/08/17	1.38%	NA	506,250.00	2.80%
Fedl Home Loan Mtg Corp	5 Year	250,000.00	102.124	101.083	05/12/17	1.00%	NA	468,069.00	2.59%
Fedl Home Loan Mtg Corp	5 Year	250,000.00	100.793	100.644		1.25%	NA	252,707.50	1.40%
Fedl Natl Mtg Assn	5 Year	485.000.00	100.793		06/29/17	1.00%	NA	251,610.00	1.39%
Fedl Natl Mtg Assn	5 Year	495,000.00	100.650	100.214 99.983	08/28/17	0.88%	NA	486,037.90	2.69%
Fedl Home Loan Mtg Corp	5 Year	495,000.00			12/20/17	0.88%	NA	494,915.85	2.74%
Fedl Natl Mtg Assn	5 Year		100.066	99.643	01/12/18	0.75%	NA	493,232.85	2.73%
Fedl Home Loan Mtg Corp	5 Year	495,000.00	100.448	99.907	02/08/18	0.88%	NA	494,539.65	2.74%
Fedl Natl Mtg Assn	5 Year	495,000.00	100.392	99.803	03/07/18	0.88%	NA	494,024.85	2.74%
Fedi Nati Mtg Assn	4 Year	500,000.00	100.530	99.512	05/21/18	0.88%	NA	497,560.00	2.76%
Fedl Natl Mtg Assn	5 Year	250,000.00	98.671	100.319	09/27/18	1.27%	NA	250,797.50	1.39%
Fedl Home Loan Mtg Corp		245,000.00	100.061	101.478	11/27/18	1.63%	NA	248,621.10	1.38%
Fedi Home Loan Mtg Corp	5 Year	275,000.00	99.581	99.390	08/01/19	1.25%	NA	273,322.50	1.51%
Fedi Forme Loan Mitg Corp Fedi Farm Credit Bank	5 Year	275,000.00	99.344	99.133	10/02/19	1.25%	NA	272,615.75	1.51%
	5 Year	240,000.00	98.229	99.127	10/22/19	1.29%	NA	237,904.80	1.32%
ML Bank Deposit (Cash Account)						0.01%		18,556.29	0.10%
Total Merrill Lynch Investments								6,225,632.74	34.48%
TOTAL INVESTMENTS								17,417,561.03	100%
TOTAL CASH AND INVESTMENTS								18,053,663.62	10078
Weighted Average Yield of Total Investment Po	ortfolio:		0.94%					10,000,000.02	
				_					

Market values determined by last business day of month values.

All listed investments comply with the District's Statement of Investment Policy as established in Resolution 2-2007.

The District's available cash and investment portfolio provides sufficient cash flow and liquidity to meet all normal obligations for at least a six-month period of time.

NOTE: All interest values shown above are based on annual rates of return.



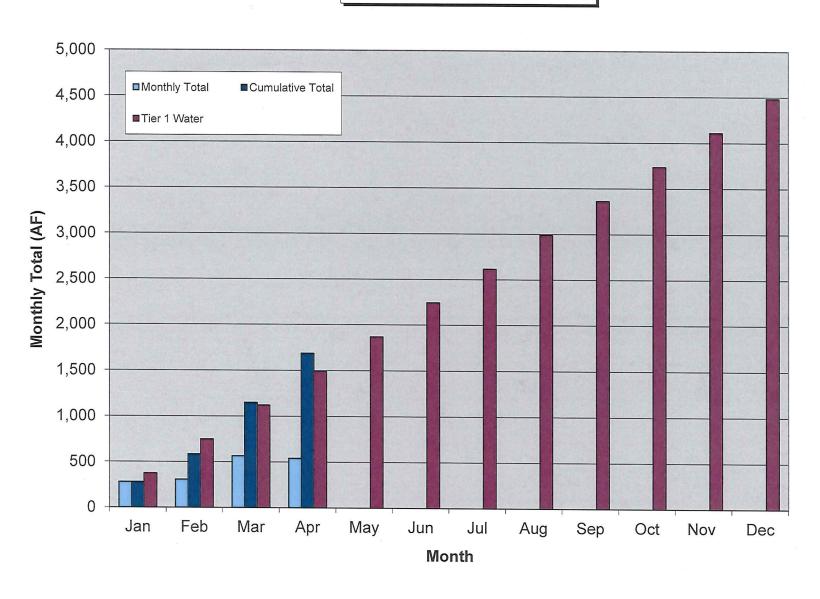
COMPARATIVE PURCHASED WATER REPORT FOR THE MONTH OF APRIL 2015

		2015			2014	
SOURCE / DESCRIPTION	ACRE-FEET	COST	COST/A.F.	ACRE-FEET	COST	COST/A.F.
WATER CHARGES:						
POTABLE WATER PUENTE BASIN WATER AGENCY / TVMWD POMONA-WALNUT-ROWLAND JWLC LA HABRA HEIGHTS WATER REPLENISHMENT DISTRICT (WRD)	538.0 308.0 27.9 53.1 927.0	492,071.03 276,892.00 15,372.39 14,228.12 798,563.54	914.63 899.00 550.19 267.95	233.2 600.6 72.3 906.1	230,590.00 525,525.00 21,724.92 777,839.9	988.81 875.00 300.32
RECLAIMED WATER	42.9	9,924.55	231.34	47.9	11,077.56	231.26
TOTAL WATER CHARGES FIXED CHARGES:	969.9	808,488.09		954.0	788,917.48	
PUENTE BASIN WATER AGENCY / TVMWD CAPACITY RESERVATION CONNECTED CAPACITY WATER USE CHARGE EQUIV. SMALL METER SUBTOTAL		9,993.79 1,409.90 1,360.71 1,665.02 14,429.42			6,490.47 1,322.62 992.23 1,642.66 10,447.98	
PWR JWLC CAPACITY RESERVATION CONNECTED CAPACITY WATER USE CHARGE DEPRECIATION REPLACEMENT BUDGET ASSESSMENT SUBTOTAL		11,348.45 1,137.31 2,332.56			8,473.97 1,066.91 2,544.60	
LHH / OCWD WHEELING CHARGE SUBTOTAL	27.94	698.50 698.50	25.00	72.34	1,808.50	25.00
TOTAL FIXED CHARGES		30,644.74			22,533.46	
TOTAL PURCHASED WATER CHARGES		839,132.83			811,450.94	
AVERAGE WATER CHARGE:		\$ 865.14			\$ 850.54	

Rowland Imported Water Purchases PM-22 Tier 1 (in Acre-Feet) Calendar Year 2015 Year to Date Invoiced as of 1/1/15

		ACTUAL			ESTIM	ATED	
	Monthly Total	Cumulative Total	Balance in Tier 1 (4,482 AF)		Cumulative Total	Acre Foot Difference	Percentag Difference
Jan	278.1	278.1	4,203.9		373.5	-95.4	-25.54%
Feb	305.8	583.9	3,898.1		747	-163.1	-21.83%
Mar	565.1	1,149.0	3,333.0		1120.5	28.5	2.54%
Apr	538	1,687.0	2,795.0	BAG	1494	193	12.92%
May		r .		KINE	1867.5	-1867.5	-100.00%
Jun					2241	-2241	-100.00%
Jul			*	BY.	2614.5	-2614.5	-100.00%
Aug					2988	-2988	-100.00%
Sep				PRA	3361.5	-3361.5	-100.00%
Oct				Ma.	3735	-3735	-100.00%
Nov					4108.5	-4108.5	-100.00%
Dec					4482	-4482	-100.00%

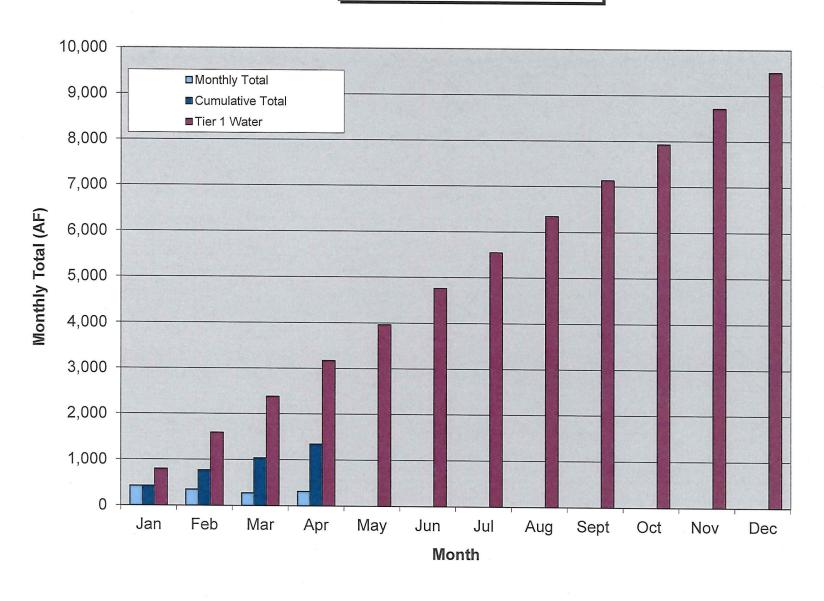
CY 2015 PM-22 Water Purchases



Rowland JWL Purchases Tier-1 (in Acre-Feet) Calendar Year 2015 Year to Date Invoiced as of 1/1/15

		ACTUAL			ESTIM	ATED		
	Monthly Total	Cumulative Total	Balance in Tier 1 (9,508 AF)		Cumulative Total	Acre Foot Difference		Percentage Difference
Jan	424.1	424.1	9,083.9	No.	792	-368	234	-46.47%
Feb	342.0	766.1	8,741.9		1,585	-819		-51.66%
Mar	268.4	1,034.5	8,473.5		2,377	-1,343		-56.48%
Apr	308.1	1,342.6	8,165.4		3,169	-1,827	Hotel Control	-57.64%
May				316	3,962	-3,962		-100.00%
Jun					4,754	-4,754		-100.00%
Jul					5,546	-5,546		-100.00%
Aug					6,339	-6,339		-100.00%
Sept					7,131	-7,131		-100.00%
Oct				FONS	7,923	-7,923	439	-100.00%
Nov			8		8,716	-8,716		-100.00%
Dec				N. O.	9,508	-9,508		-100.00%

CY 2015 Rowland JWL Purchases



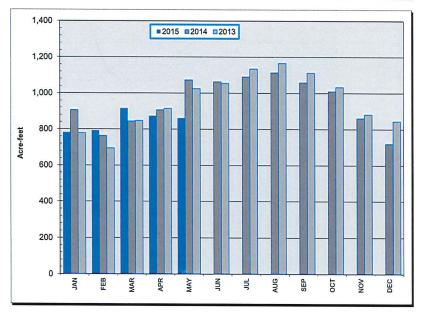


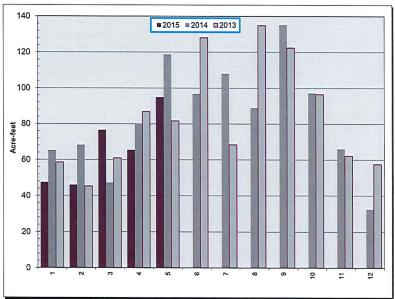
Water Purchases for CY 2015 (Acre-feet)



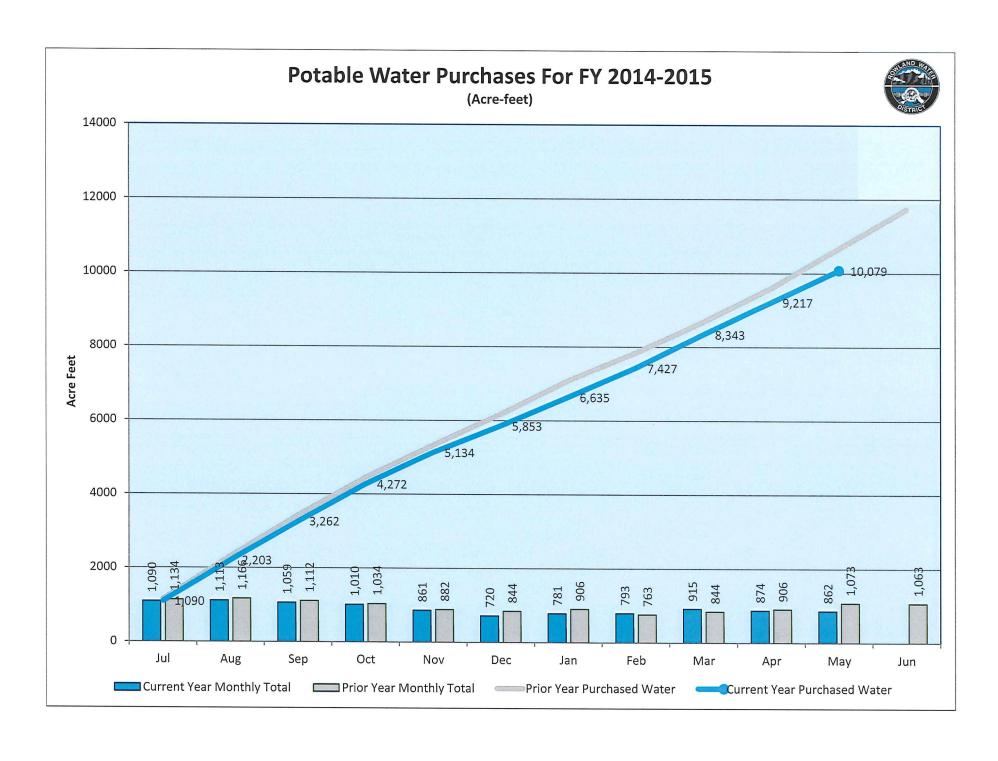
	PLUE	PC	TABLE SYSTI	EM	
	LHH	PM-22	J۷		TOTAL
			PM-15	Miramar	101712
JAN	81.7	275.5	355.9	68.2	781.3
FEB	106.2	344.5	308.8	33.2	792.7
MAR	82.0	565.1	213.1	55.3	915.5
APR	27.9	538.0	293.5	14.5	873.9
MAY	93.1	290.8	358.7	119.2	861.8
JUN					0.0
JUL					0.0
AUG					0.0
SEP					0.0
ОСТ					0.0
NOV					0.0
DEC					0.0
TOTAL	390.9	2,013.9	1,530.0	290.4	4,225.2

		RECYCLE	D SYSTEM		PA (188 # #)
Well 1	Wet Well	WVWD	Industry	Potable Make-up	TOTAL
0.0	8.2	0.0	47.4	0.0	55.6
2.1	11.3	1.0	42.9	0.0	57.3
14.7	4.0	1.0	60.8	0.0	80.5
20.5	2.3	2.0	42.9	0.0	67.7
17.4	5.3	3.0	74.4	0.0	100.1
					0.0
					0.0
					0.0
					0.0
					0.0
					0.0
					0.0
54.7	31.1	7.0	268.4	0.0	361.2





Prepared By Eric Hall





JUNE 2015-DIRECTOR REIMBURSMENTS

Director	Date of Meeting/Event	Meeting/Event Attended	Reimbursement	No Charge	Additional Comments (Submit expense report if claiming mileage and/or meal reimbursement)
Anthony J. Lima					
	6/3/2015	Three Valleys Board Meeting	\$110.00		Mileage
	6/4/2015	PBWA Meeting at Walnut	\$110.00		Mileage
	6/8/2015	Project Ad-Hoc Committee Meeting	\$110.00		
	6/9/2015	RWD Board Meeting	\$110.00		
	6/11/2015	Three Valleys Leadership Breakfast	-	Х	
	6/16/2015	Project Ad-Hoc Committee Meeting			
	6/17/2015	Three Valleys Board Meeting	\$110.00		Mileage
	6/18/2015	PWR Meeting at Walnut	\$110.00		Mileage
	6/23/2015	RWD Special Board Meeting	\$110.00		
		TOTAL PAYMENT	\$770.00		
John Bellah			Sup. 1 15 to		
	6/11/2015	Three Valleys Leadership Breakfast		Х	
	6/23/2015	RWD Special Board Meeting	\$88.00		
		3	-		
		TOTAL PAYMENT	\$88.00		
Robert W. Lewis					
	6/4/2015	PBWA Meeting at Walnut	\$110.00		
	6/8/2015	SGV Chamber Gov. Affairs Committee	\$110.00		
	6/9/2015	RWD Board Meeting	\$110.00		
	6/11/2015	Three Valleys Leadership Breakfast		Х	
	6/23/2015	RWD Special Board Meeting	\$110.00		
	6/27/2015	Home and Garden Expo		Х	
		TOTAL PAYMENT	\$440.00		

Szu-Pei Lu	16 1152 200				
ž.	May				
	5/3/2015	Kiwanis Sponsored Barbeque		Х	
	5/12/2015	RWD Board Meeting	\$110.00		
	5/26/2015	RWD Special Board Meeting	\$110.00		
	June				
	6/8/2015	Project Ad-Hoc Committee Meeting	\$110.00		
	6/9/2015	RWD Board Meeting	\$110.00		
	6/11/2015	Three Valleys Leadership Breakfast		Х	Mileage
	6/16/2015	Project Ad-Hoc Committee Meeting	\$110.00		
	6/23/2015	RWD Special Board Meeting	\$110.00		
	6/27/2015	Home and Garden Expo	\$110.00		
		2			
		TOTAL PAYMENT	\$770.00		
Teresa Rios					Shirten Sala
	6/9/2015	RWD Board Meeting	\$110.00		
	6/18/2015	PWR Meeting	\$110.00		
	6/23/2015	RWD Special Board Meeting	\$110.00		
		TOTAL PAYMENT	\$330.00		

APPROVED FOR PAYMENT:

Tom Caleman

P-W-R JOINT WATER LINE FISCAL YEAR 2015-2016 APPROVED FINAL BUDGET

(approved 6/18/15)



POMONA - WALNUT - ROWLAND JOINT WATER LINE FY 2015-16 BUDGET - SUMMARY

REVENUES Water Sales to Member Agencies \$ 15,815,148 Water Sales Assessments (MWD, TVMWD) 703,127 Member Agency Assessments (Pomona, WVWD, RWD) 105,394 Member Agency Reserve Transfer Assessment (Pomona, WVWD, RWD) 43,323 Interest & Other Income 3,000 **TOTAL REVENUES** \$ 16,669,992 **OPERATING EXPENDITURES** Contract Personnel 64,200 Operating 41,194 Water Purchases & TVMWD Assessments 16,518,275 **TOTAL OPERATING EXPENDITURES** \$ 16,623,669 **GROSS INCOME** \$ 46,323 **CAPITAL EXPENDITURES NET INCOME*** 46,323

^{*}Of the \$46,323 Net Income amount, \$43,623 is allocated to the Depreciation and Replacement Reserve Fund.

POMONA - WALNUT - ROWLAND JOINT WATER LINE FY 2015 - 2016 FINAL BUDGET

"	2013-14	2014-15	9 Month	12 Month	2015-2016	
Line Item REVENUES	Budgeted	Budgeted	Actuals	Projected	Proposed	Line Item Justification
Water Sales to Member Agencies	\$ 19,451,622	\$ 19,924,531	\$ 13,709,039	\$ 18,832,890	\$ 15,815,148	Water Sales is the proposed amount of water sold to member agencies. \$15,815,148 (see page 5 for details).
						TOTAL \$15,815,148
Member Agency Assessments	660,192	714,650	570,876	714,649	808,521	Funds received from member agencies for MWD, TVMWD Assessments, PWR Personnel and Operating Costs and Surcharge. Members are assessed based on the following percentages and fixed amount:
·						Pomona Walnut Rowland MWD Assessments*
						Capacity Charge 37.88% 37.88% 24.24% \$ 546,724 \$ 546,724
						Pomona Walnut Rowland TVMWD Assessments**
						Conn. Capacity 52.00% 28.00% 20.00% \$ 68,639 Import Water Use 20.93% 50.34% 28.73% 87,765
						\$ 156,403
						Pomona Walnut Rowland PWR Assessments Personnel 33.33% 33.33% \$ 64,200
						Personnel 33.33% 33.33% \$ 64,200 Operating 33.33% 33.33% 41,194 \$ 105,394
						TOTAL \$ 808,521
Member Agency Reserve Transfer Assessment	43,323	43,323	32,493	43,323	43,323	
						Pomona Walnut Rowland Reserve for Depreciation and Replacement
						Depreciation (1) \$5,699 \$ 7,734 \$5,556 18,989 Replacement (2) \$4,592 \$12,102 \$7,64024,334
						Per agency cost to fund 25% pipeline replacement TOTAL \$ 43,323
						(1) Audit Schedule (2) Engineer's Report

POMONA - WALNUT - ROWLAND JOINT WATER LINE FY 2015 - 2016 FINAL BUDGET

	2013-	14	2014-15	9 Month	12 Month	2	2015-2016	
Line Item	Budge	ted	Budgeted	Actuals	Projected		Proposed	Line Item Justification
Interest & Other Income	\$	3,000	\$ 3,000	\$ 1,892	\$ 2,523	\$	3,000	Interest income from reserves and miscellaneous income
TOTAL REVENUES	\$ 20,15	8,137	\$ 20,685,504	\$ 14,314,300	\$ 19,593,385	\$	16,669,992	

^{*}MWD Capacity Charge Assessment based on each agency peak usage (CFS) for previous 3 years.

Connected Capacity based on each agency Connected Capacity through JWL.

Import Water Use allocation based on PWR Historical Water Use for fiscal years 2011-2012, 20121-13 & 2013-14.

EXPENDITURES PERSONNEL Administrative/Operating Contract Services	\$ 64,200	\$ 64,200	\$	48,150	\$ 64,200	\$	64,200	Administrative \$ 8,10 Operations 41,15 Secretarial 4,75 Treasurer 10,20	
								TOTAL \$ 64,20	
TOTAL PERSONNEL	\$ 64,200	\$ 64,200	\$	48,150	\$ 64,200	\$	64,200		
OPERATING Insurance	\$ 2,200	\$ 2,200	\$	2,183	\$ 2,183	\$	2,200	Based on anticipated cost for insurance from JPIA.	
Dues	1,500	1,500	:	1,614	1,614		2,000	ACWA Dues	
Audit & Bookkeeping Fees	4,500	4,500		4,600	4,600		4,700	Audit and Bookkeeping	
Other Admin. Costs/Supplies	4,414	4,414		3,450	4,600			Other Operating & Administrative Costs (\$1,500 water quality, \$1,440 accounting software maintenance, and \$200 for the Agenda Manager software and annual maintenance).	
Legal Fees	3,000	3,000		3,164	3,164	;	20,000	JPA Representation	
Equipment & Line Maintenance	13,754	13,754		7,461	9,948			Purchase of Tools, materials and supplies, Vehicle Miles, USA Mark-ups, also includ quarterly meter testing and engineering related services. (\$2,200 USA's, \$350 mileage, \$3,603.60 meter testing & \$3,000 Engineering).	
TOTAL OPERATING	\$ 29,368	\$ 29,368	\$	22,472	\$ 26,109	\$	41,194		

^{**}TVMWD Assessment based on TVMWD Fixed Charges Summary.

POMONA - WALNUT - ROWLAND JOINT WATER LINE FY 2015 - 2016 FINAL BUDGET

	2013-14		2014-15	T	9 Month	12 Month	2015-2016	
Line Item	Budgeted		Budgeted		Actuals	Projected	Proposed	Line Item Justification
Water Purchases	\$ 19,451,62	2 3	\$ 19,924,531	\$	13,709,039	\$ 18,832,890	\$ 15,815,148	Projected water purchases for FY 2015- 2016 = 17,429 a/f
								Proposed Water Sales to Member Agencies TOTAL \$ 15,815,148 \$ 15,815,148
TOTAL WATER PURCHASES	\$ 19,451,62	2 3	\$ 19,924,531	\$	13,709,039	\$ 18,832,890	\$ 15,815,148	
<u>ASSESSMENTS</u>						 		
MWD Assessments	\$ 311,23	8 8	\$ 463,334	\$	369,700	\$ 463,334	\$ 546,724	MWD Annual "Fixed Charge" Assessment (Capacity Charge)
TVMWD Assessments	255,38	6	157,747		131,003	157,747	156,403	TVMWD Annual "Fixed Charge" Assessment (Connected Capacity & Import Water Use)
TOTAL ASSESSMENTS	\$ 566,62	4 5	\$ 621,082	\$	500,703	\$ 621,082	\$ 703,127	
TOTAL EXPENDITURE BUDGET	\$ 20,111,81	4 5	\$ 20,639,181	\$	14,280,364	\$ 19,544,281	\$ 16,623,669	Total Personnel, Operating and Water Purchases Expenditures.
TOTAL REVENUE BUDGET	\$ 20,158,13	7 5	\$ 20,685,504	\$	14,314,300	\$ 19,593,385	\$ 16,669,992	
NET INCOME	\$ 46,32	:3 5	\$ 46,323	\$	33,936	\$ 49,104	\$ 46,323	This figure represents the estimated Favorable (Unfavorable) balance at year end.
RESERVE TRANSFER	\$ 43,32	:3 8	\$ 43,323	\$	32,492	\$ 43,323	\$ 43,323	Total Transfer for Depreciation and Replacement Reserve
BALANCE	\$ 3,00	0 8	\$ 3,000	\$	1,444	\$ 5,781	\$.,	This figure represents the estimated balance to be added to or subtracted from Retained Earnings for the year minus the Reserve Transfer. (See Page 1 for 2014-15 recap)

POMONA - WALNUT - ROWLAND JOINT WATER LINE FY 2015 - 2016 Schedule Water Use and Charges

	Acre-Foot	Cost Pe	r Acre-Foot	Cost Per	Average	7	OTAL
VATER SOURCES	Purchases	Acre-Fo	ot Purchases	Acre-Foot	Cost/Acre-Foot		COST
	J	uly 2015 -	December 20	15			
	TIE	RI	TIF	ER II			
Miramar PM-21 Connection	1,601	\$ 899.	00 -	\$ 1,055.00	\$1,439,329		
Weymouth PM-15 Connection	8,139	\$ 899.	00 -	\$ 1,055.00	\$7,316,709	\$8	3,756,03
Sub-Total Acre-Feet	9,740		_		9,740		
			2016- June 2016	ô			
		RI		ER II			
Miramar PM-21 Connection	2,560	\$ 918.		\$ 1,052.00	\$2,350,335		
Weymouth PM-15 Connection	5,129	\$ 918.)0 -	\$ 1,052.00	\$4,708,775	\$7	7,059,11
Sub-Total Acre-Feet	7,690				7,690		
							5,815,14
MDDITIONAL WATER CHARGES MWD Assessments TVMWD Assessments						\$	546,72
MWD Assessments TVMWD Assessments						\$	156,40
MWD Assessments TVMWD Assessments PWR Assessments						\$	156,40 105,39
MWD Assessments TVMWD Assessments						\$	156,40 105,39
MWD Assessments TVMWD Assessments PWR Assessments					\$ 956.26		546,72 156,40 105,39 43,32

Tier I Alloc	Tier I Allocation Based on Average Water Use													
Average	Pomona	Walnut	Rowland	La Verne	Total									
	22.697	45.545	31.744	0.014										
Average	6,798.646	13,642.565	9,508.488	4.301	29,954.000									

(Based on TVMWD Tier I allocation of 29,954 acre-feet.)

Walnut Valley Water District TVMWD Fixed Charges Summary FY 2015-2016 Budget

TVMWD Fixed Charge Requirement					19/10					Agency	17/02	
		Import		Connected	578	Equivalent		P-W-R	Т	otal Direct		Grand
	V	Vater Use		Capacity		Small Meter		Total		ssessment		Total
JWL Percentage	\$	87,765	\$	68,639	\$	-	\$	156,403		CCCCITICITE	\$	156,403
											,	, , , , , , , , , , , , , , , , , , , ,
City of Pomona 20.93% 52.00% Direct Assessment - Import Wtr Use	\$	18,370	\$	35,692			\$	18,370 35,692	\$	-	\$ \$	18,370 35,692
Direct Assessment - Conn Cap			\$	5,673	100				\$	5,673	\$	5,673
Direct Assessment - Small Meter	_	10.070	Φ.	11.005	\$	40,191			\$	40,191	\$	40,191
	\$	18,370	\$	41,365	\$	40,191	\$	54,062	\$	45,863	\$	99,926
RWD 28.73% 20.00%	\$	25,215	\$	13,728			\$	25,215 13,728			\$	25,215 13,728
Direct Assessment - Import Wtr Use	\$	16,917					*	10,720	\$	16,917	\$	16,917
Direct Assessment - Conn Cap			\$	17,018					\$	17,018	\$	17,018
Direct Assessment - Small Meter					\$	20,972			\$	20,972	\$	20,972
	\$	42,132	\$	30,746	\$	20,972	\$	38,943	\$	54,907	\$	93,850
WVWD 50.34%	\$	44,179					\$	44,179			_	11.170
28.00%	*	44,173	\$	19,219			\$	19,219			\$ \$	44,179 19,219
Direct Assessment - Import Wtr Use	\$	38,888						,	\$	38,888	\$	38,888
Direct Assessment - Conn Cap			\$	44,814					\$	44,814	\$	44,814
Direct Assessment - Small Meter	_				\$	39,791			\$	39,791	\$	39,791
	\$	83,067	\$	64,032	\$	39,791	\$	63,398	\$	123,492	\$	186,890
Total Assessment City of Pomona, RWD & WVWD	\$	143,569	\$	136,143	\$	100,954	\$	156,403	\$	224,263	\$	380,666 61.51%
All other Agencies Assessment	\$	62,735.88	\$	70,162.28	\$	105,350.90					\$	238,249 38.49%
TVMWD TOTAL ASSESSMENT	\$	206,305	\$	206,305	\$	206,305					\$	618,915

Import Water Use Charge is based on average import water deliveries in the 2011-12, 2012-13 and 2013-14 fiscal years.

Walnut Valley Water District MWD Pass-Through Charge Assessment FY 2015-2016 Budget

			MWD				Agency	of the last	
		C	apacity Chg		P-W-R	Т	otal Direct		Grand
		R	Requirement		Total	As	ssessment		Total
JWL	Percentage	\$	546,724	\$	546,724			\$	546,724
Oit of D	07.000/								
City of Pomona	37.88%	\$	207,099	\$	207,099			\$	207,099
Direct Assessment M	MD Can Cha	φ.		\$	-			\$	_
Direct Assessment - M	WD Cap Cng	\$	207.000	r.	207.000	\$	-	\$	-
		\$	207,099	\$	207,099	\$	-	\$	207,099
RWD	24.24%	\$	132,526	\$	132,526			\$	132,526
	21.2170	*	102,020	\$	132,320			\$ \$	132,320
Direct Assessment - M	WD Cap Chg	\$	127,182	"		\$	127,182	\$	127,182
	. 0	\$	259,708	\$	132,526	\$	127,182	\$	259,708
				•	,	Ť	,	Ť	200,100
WVWD	37.88%	\$	207,099	\$	207,099			\$	207,099
				\$	-			\$	-
Direct Assessment - M	WD Cap Chg	\$	480,003			\$	480,003	\$	480,003
		\$	687,102	\$	207,099	\$	480,003	\$	687,102
Total Assessment									
Total Assessment City of Pomona, RWD	8 /V///V/D	φ.	4.450.000	Φ.	540 704				
City of Politolia, RVVD		\$	1,153,909	\$	546,724	\$	607,185	\$	1,153,909
									72.54%
All other Agencies Ass	essments	\$	436,740.74					\$	436,741
general y igeneral y		*	400,740.74					Ψ	27.46%
									21.4070
MWD TOTA	AL ASSESSMENT	\$	1,590,650					\$	1,590,650

MWD Capacity Charge is based on each agency peak usage (CFS) for previous 3 years.

Walnut Valley Water District PWR JWL Historic Water Use 2015-16 Budget 3 Year Average Water Use 2011-12 through 2013-14

		Total Import Water Use								
Fiscal Year	Pomona	Walnut	Rowland	La Verne	Total					
2011-12	3,143.7	12,071.7	6,875.0	0.0	22,090.4					
2012-13	5,159.5	11,571.2	6,409.4	0.0	23,140.1					
2013-14	5,941.8	10,615.9	6,268.7	0.0	22,826.4					

3 Year avg	4,748.3	11,419.6	6,517.7	0.0	22,685.6

Percentage of					
3 year average	20.931%	50.338%	28.731%	0.000%	100.000%

Based on PWR Water Use Report

Intentionally Left Blank



Rowland Water District Communication Strategies Update July 14, 2015

• Consumer Confidence Report

- Completed 6/10
- Postcards delivered to all customers
- 500 copies printed for lobby distribution
- Downloadable version online
- Press release distributed 7/1

Home and Garden Expo

- Collaboration with Walnut Valley Water District
- Well-attended event
- Presentation and collateral in both English and Chinese

• Drought Update / State Water Restrictions

- Updating website, press releases, conservation handouts, drought language regularly
- All presentation materials online and easy to navigate
- Targeted outreach in multiple languages
- Focused communications to business community
 - o Direct outreach
 - o Small group meetings for one-on-one business interaction

Updated Strategic Plan

- Project Committee Review 6/8
- Revisions underway
- Plan adoption anticipated early FY 2015/2016
- Press release to be drafted

Additional Releases in Process

- Northrup Grumman Superfund
- Strategic Planning Process
- Additional Conservation Action
- Business Community Outreach

RWD – Board Update July 1, 2015 Page | 2



• On-going updates

- Website (sliders and text updated as needed)
- On-Hold Messages (spring water use, new conservation measures and restrictions, education opportunities)

• Press Releases

Date	News Story	In Process	Completed	Distributed
7/24	Conservation Mandates	Frocess	******	******
7/31	Bellflower Somerset	*****	******	
9/9	Stage 2 – Mandatory	<u> </u>	******	*****
","	Restrictions			
9/15	Kiosk/Lobby Improvements		******	******
9/23	District Refinancing		******	******
10/1	Buckboard Days		******	******
10/1	Grant Application	******		
10/21	New Legal Counsel		******	******
12/15	Management Transition		******	******
12/15	Northrop Grumman	******		
•	Superfund			
12/29	Board Officers/Committee		******	******
	Assignments			
1/10/15	Edu-Grants - Brittnie	******		
1/14/15	Audit Review & Completion		******	******
1/27/15	Strategic Planning Process	******		
2/3/15	Capital Improvement Projects	******		
3/9/15	Ethics Training		******	******
3/24/15	New Water Restrictions		******	******
3/26/15	Women Leaders Conference		******	******
4/2/15	Statement on Governor's		******	******
• •	Announcement			
4/15/15	Announcement of 4/28 Meeting		******	******
5/9/15	Further Drought Updates	******	******	******
7/1/15	CCR Available	******	******	******
7/10/15	Business User Outreach	******		
7/13/15	Strategic Plan – Version 2	*****	******	



Memorandum

To:

Board of Directors

From:

Brittnie Van De Car

Public Affairs Representative

Date:

July 14, 2015

Re:

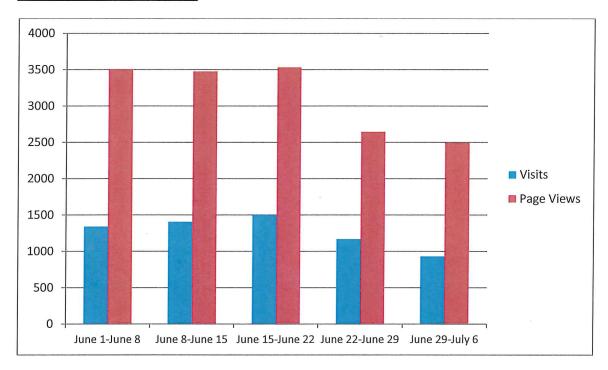
Public Affairs & Education Update

- Updating educational curriculum for the 2015-2016 school year
- Updating inventory for community outreach events
- Created a Survey Monkey to send out to the teachers that have participated in the classroom presentations.
 - o The Teacher Evaluations are anonymous and provide valuable feedback
 - o The feedback is used to develop and enhance future presentations
- Keeping up-to-date with the WaterSense partnership program:
 - Printing appropriate promotional material and placing it at the Customer Service Counter for distribution to customers
 - Attending bi-monthly webinars on upcoming promotional items and programs put on by the Environmental Protection Agency (EPA) WaterSense program
- Updating the Lobby Player on a daily/weekly basis
- Checking the Google Analytics weekly (see attached data charts)
 - The "Website Visits and Pageviews" allows us to determine the number of new vs.
 returning visitors and the source of viewing
 - The "Pageviews" allows us to evaluate which pages on the website are viewed most frequently
- Adding all new customer emails to Constant Contact to be utilized as a customer newsletter database
 - Creating content, ideas and layout for quarterly e-newsletter
- Checking the District's FaceBook and Twitter page weekly
 - Posting necessary information on the pages
- Maintain and view District website on a daily basis
 - Update pages
 - Make relevant changes
 - Updating the Drought Monitor page weekly
 - Upload the Board packet, minutes and agendas when necessary

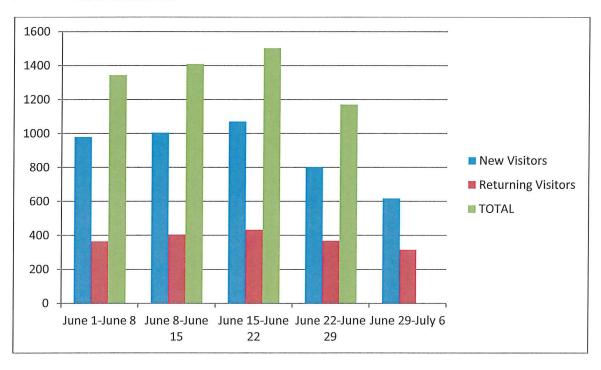
Brittnie L. Van De Car

Public Affairs Representative

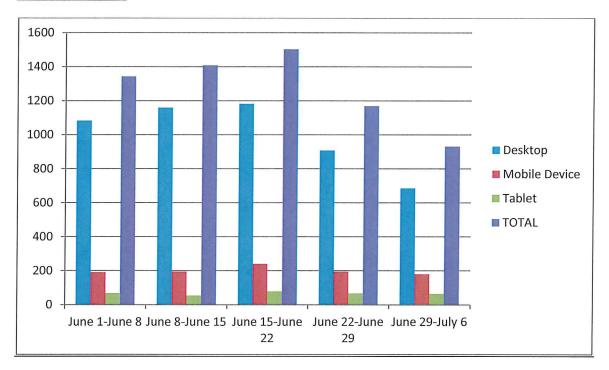
Website Visits and Pageviews



New vs. Returning Visitors



Source of Viewing

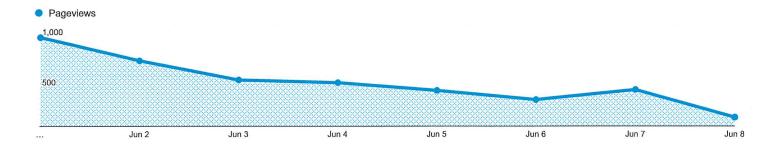


^{*}See further pages for Conservation/Drought page insights.

Jun 1, 2015 - Jun 8, 2015



Explorer



Р	age	Pageviews	Unique Pageviews	Avg. Time on Page	Entrances	Bounce Rate	% Exit	Page Value
		3,505 % of Total: 100.00% (3,505)	2,690 % of Total: 100.00% (2,690)	00:01:20 Avg for View: 00:01:20 (0.00%)	1,341 % of Total: 100.00% (1,341)	55.47% Avg for View: 55.47% (0.00%)	38.26% Avg for View: 38.26% (0.00%)	\$0.00 % of Total: 0.00% (\$0.00)
1.	1	1,348 (38.46%)	1,005 (37.36%)	00:00:54	935 (69.72%)	56.99%	49.85%	\$0.00 (0.00%)
2.	/bill-pay-options/	352 (10.04%)	254 (9.44%)	00:00:39	79 (5.89%)	12.66%	7.95%	\$0.00 (0.00%)
3.	/manage-and-pay-your-bill-online/	276 (7.87%)	244 (9.07%)	00:03:51	35 (2.61%)	71.43%	56.88%	\$0.00 (0.00%)
4.	/conservation/	109 (3.11%)	82 (3.05%)	00:01:27	54 (4.03%)	48.15%	38.53%	\$0.00 (0.00%)
5.	/drought-update/	99 (2.82%)	74 (2.75%)	00:02:42	5 (0.37%)	80.00%	43.43%	\$0.00 (0.00%)
6.	/conservation-education/	90 (2.57%)	69 (2.57%)	00:01:06	8 (0.60%)	62.50%	21.11%	\$0.00 (0.00%)
7.	/rowland-water-district-responds-to-governor -browns-statewide-water-reduction-regulatio ns/	90 (2.57%)	76 (2.83%)	00:00:58	2 (0.15%)	100.00%	16.67%	\$0.00 (0.00%)
8.	/contact-info/	84 (2.40%)	58 (2.16%)	00:01:41	17 (1.27%)	70.59%	47.62%	\$0.00 (0.00%)
9.	/start-stop-service/	82 (2.34%)	59 (2.19%)	00:00:18	18 (1.34%)	22.22%	10.98%	\$0.00 (0.00%)
0.	/faq/	66 (1.88%)	60 (2.23%)	00:04:00	35 (2.61%)	77.14%	59.09%	\$0.00 (0.00%



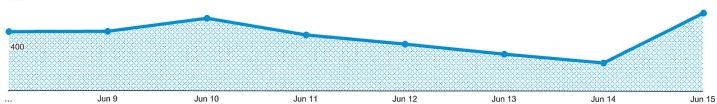
Jun 8, 2015 - Jun 15, 2015



Explorer

Pageviews

800



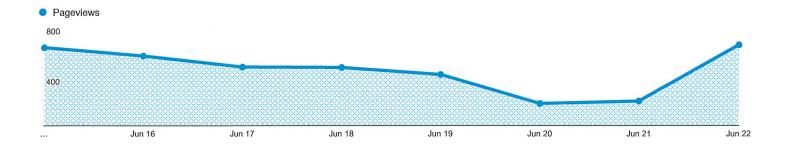
Unique Avg. Time on Page Page Pageviews Entrances **Bounce Rate** % Exit Page Value **Pageviews** 3,475 2,648 00:01:16 1,405 55.43% 40.43% \$0.00 % of Total: % of Total: Avg for View: % of Total: Avg for View: Avg for View: % of Total: 100.00% (3,475) 100.00% (2,648) 00:01:16 (0.00%) 100.00% (1,405) 55.43% (0.00%) 40.43% (0.00%) 0.00% (\$0.00) 1. / 00:00:47 57.70% \$0.00 (0.00%) 1,519 (43.71%) 1,107 (41.81%) 1,048 (74.59%) 48.32% /bill-pay-options/ 369 (10.62%) 280 (10.57%) 00:00:32 69 (4.91%) 14.49% 9.49% \$0.00 (0.00%) /manage-and-pay-you 00:04:09 3. 65.91% 303 (8.72%) 264 (9.97%) 44 (3.13%) 63.70% \$0.00 (0.00%) r-bill-online/ /conservation/ 105 (3.02%) 00:00:59 66 (2.49%) 38 (2.70%) 42.11% 37.14% \$0.00 (0.00%) /contact-info/ 104 (2.99%) 78 (2.95%) 00:01:57 26 (1.85%) 69.23% 53.85% \$0.00 (0.00%) /start-stop-service/ 85 (2.45%) 67 (2.53%) 00:00:47 24 (1.71%) 16.67% 15.29% \$0.00 (0.00%) /conservation-educati 7. 66 (1.90%) 48 (1.81%) 00:01:14 5 (0.36%) 40.00% 10.61% \$0.00 (0.00%) on/ /start-service/ 00:04:40 50.00% \$0.00 (0.00%) 62 (1.78%) 37 (1.40%) 2 (0.14%) 22.58% 9. /careers/ 55 (1.58%) 42 (1.59%) 00:01:06 15 (1.07%) 66.67% 65.45% \$0.00 (0.00%) /faq/ 00:03:02 79.17% \$0.00 (0.00%) 10. 45 (1.29%) 41 (1.55%) 24 (1.71%) 55.56%



Jun 15, 2015 - Jun 22, 2015



Explorer

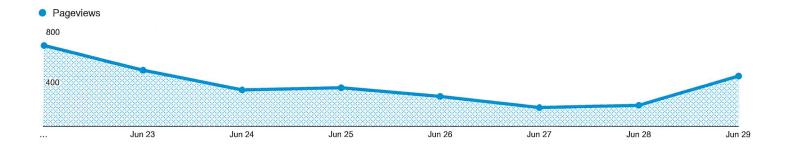


P	age	Pageviews	Unique Pageviews	Avg. Time on Page	Entrances	Bounce Rate	% Exit	Page Value
		3,532 % of Total: 100.00% (3,532)	2,791 % of Total: 100.00% (2,791)	00:01:26 Avg for View: 00:01:26 (0.00%)	1,499 % of Total: 100.00% (1,499)	57.75% Avg for View: 57.75% (0.00%)	42.44% Avg for View: 42.44% (0.00%)	\$0.00 % of Total: 0.00% (\$0.00)
1.	1	1,401 (39.67%)	1,120 (40.13%)	00:00:46	1,052 (70.18%)	59.56%	55.03%	\$0.00 (0.00%
2.	/bill-pay-options/	412 (11.66%)	298 (10.68%)	00:00:39	86 (5.74%)	17.44%	10.19%	\$0.00 (0.00%
3.	/manage-and-pay-you r-bill-online/	343 (9.71%)	299 (10.71%)	00:04:22	61 (4.07%)	68.85%	56.85%	\$0.00 (0.00%
4.	/start-stop-service/	99 (2.80%)	80 (2.87%)	00:00:55	27 (1.80%)	7.41%	12.12%	\$0.00 (0.00%
5.	/conservation/	93 (2.63%)	66 (2.36%)	00:02:10	43 (2.87%)	44.19%	41.94%	\$0.00 (0.00%
6.	/start-service/	88 (2.49%)	56 (2.01%)	00:04:06	11 (0.73%)	45.45%	17.05%	\$0.00 (0.00%
7.	/contact-info/	83 (2.35%)	60 (2.15%)	00:01:37	16 (1.07%)	81.25%	49.40%	\$0.00 (0.00%
8.	/conservation-educati	74 (2.10%)	50 (1.79%)	00:01:21	4 (0.27%)	100.00%	24.32%	\$0.00 (0.00%
9.	/careers/	62 (1.76%)	48 (1.72%)	00:00:29	18 (1.20%)	66.67%	67.74%	\$0.00 (0.00%
0.	/watering-schedule/	48 (1.36%)	35 (1.25%)	00:01:21	5 (0.33%)	80.00%	31.25%	\$0.00 (0.00%

Jun 22, 2015 - Jun 29, 2015



Explorer

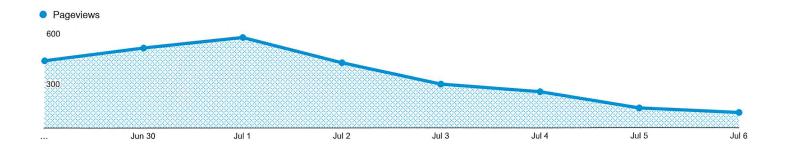


P	age	Pageviews	Unique Pageviews	Avg. Time on Page	Entrances	Bounce Rate	% Exit	Page Value
		2,646 % of Total: 100.00% (2,646)	2,117 % of Total: 100.00% (2,117)	00:01:26 Avg for View: 00:01:26 (0.00%)	1,164 % of Total: 100.00% (1,164)	55.81% Avg for View: 55.81% (0.00%)	43.99% Avg for View: 43.99% (0.00%)	\$0.00 % of Total 0.00% (\$0.00
1.	1	976 (36.89%)	772 (36.47%)	00:00:32	730 (62.71%)	52.72%	49.18%	\$0.00 (0.00%
2.	/manage-and-pay-you r-bill-online/	273 (10.32%)	237 (11.20%)	00:06:13	61 (5.24%)	68.85%	60.81%	\$0.00 (0.00%
3.	/bill-pay-options/	263 (9.94%)	207 (9.78%)	00:00:26	53 (4.55%)	16.98%	8.75%	\$0.00 (0.00%
4.	/conservation/	88 (3.33%)	66 (3.12%)	00:02:03	46 (3.95%)	52.17%	53.41%	\$0.00 (0.00%
5.	/start-stop-service/	87 (3.29%)	68 (3.21%)	00:00:53	12 (1.03%)	41.67%	19.54%	\$0.00 (0.00%
6.	/contact-info/	79 (2.99%)	67 (3.16%)	00:01:25	28 (2.41%)	78.57%	64.56%	\$0.00 (0.00%
7.	/careers/	67 (2.53%)	46 (2.17%)	00:01:12	21 (1.80%)	61.90%	55.22%	\$0.00 (0.00%
8.	/conservation-educati	61 (2.31%)	43 (2.03%)	00:00:57	3 (0.26%)	33.33%	24.59%	\$0.00 (0.00%
9.	/start-service/	61 (2.31%)	42 (1.98%)	00:05:21	11 (0.95%)	45.45%	31.15%	\$0.00 (0.00%
10.	/confirmation/	47 (1.78%)	41 (1.94%)	00:03:51	10 (0.86%)	80.00%	65.96%	\$0.00 (0.00%

Jun 29, 2015 - Jul 6, 2015



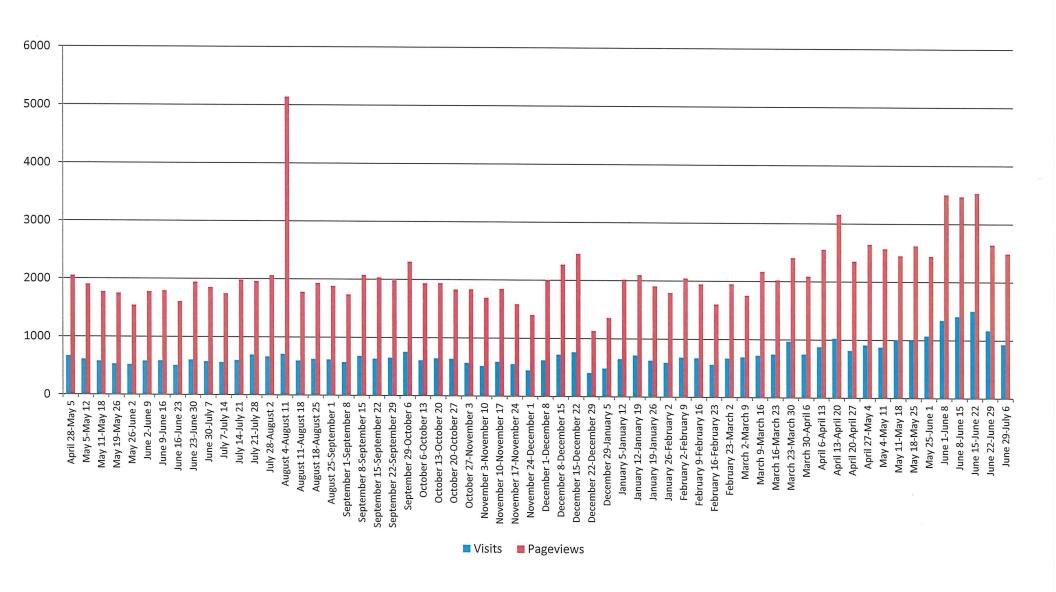
Explorer



Page	Pageviews	Unique Pageviews	Avg. Time on Page	Entrances	Bounce Rate	% Exit	Page Value
	2,496 % of Total: 100.00% (2,496)	1,956 % of Total: 100.00% (1,956)	00:01:41 Avg for View: 00:01:41 (0.00%)	925 % of Total: 100.00% (925)	42.17% Avg for View: 42.17% (0.00%)	37.06% Avg for View: 37.06% (0.00%)	\$0.00 % of Total 0.00% (\$0.00
1. /	864 (34.62%)	662 (33.84%)	00:00:58	564 (60.97%)	34.85%	39.24%	\$0.00 (0.00%
2. /bill-pay-options/	301 (12.06%)	214 (10.94%)	00:00:33	52 (5.62%)	11.54%	10.30%	\$0.00 (0.00%
3. /manage-and-pay-you r-bill-online/	262 (10.50%)	220 (11.25%)	00:05:00	48 (5.19%)	68.75%	57.63%	\$0.00 (0.00%
4. /start-stop-service/	93 (3.73%)	69 (3.53%)	00:00:40	17 (1.84%)	23.53%	11.83%	\$0.00 (0.00%
5. /conservation/	77 (3.08%)	51 (2.61%)	00:02:18	41 (4.43%)	41.46%	37.66%	\$0.00 (0.00%
6. /contact-info/	66 (2.64%)	56 (2.86%)	00:02:24	19 (2.05%)	68.42%	65.15%	\$0.00 (0.00%
7. /start-service/	60 (2.40%)	40 (2.04%)	00:05:39	3 (0.32%)	100.00%	18.33%	\$0.00 (0.00%
8. /tenant-owner-agreem ent/	52 (2.08%)	39 (1.99%)	00:05:43	18 (1.95%)	61.11%	48.08%	\$0.00 (0.00%
9. /confirmation/	48 (1.92%)	43 (2.20%)	00:06:56	5 (0.54%)	100.00%	70.83%	\$0.00 (0.00%
0. /careers/	42 (1.68%)	31 (1.58%)	00:01:00	13 (1.41%)	53.85%	57.14%	\$0.00 (0.00%

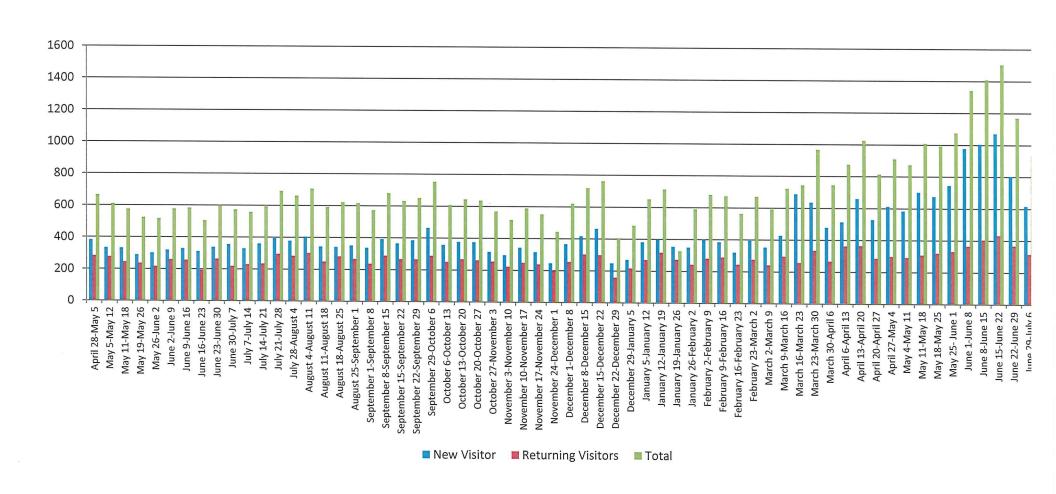
2014-2015 Website Yearly Overview

Website Visits and Pageviews



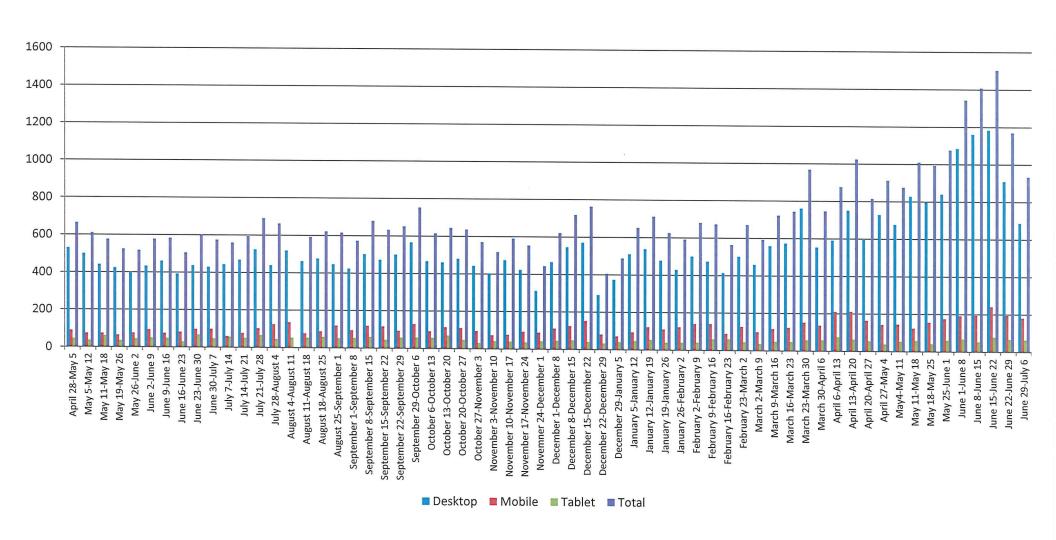
2014-2015 Website Yearly Overview

New vs. Returning Visitors



2014-2015 Website Yearly Overview

Source of Viewing







California Special Districts Association

Districts Stronger Together

Ingredients: 100% California Special Districts Association Annual Conference, keynote speakers, breakout sessions, networking, large exhibit hall, receptions, beautiful location, many learning opportunities, no preservatives

ATTENDEE REGISTRATION

The Leadership Conference for Special Districts

2015 Conference SCHEDULE AT A GLANCE

MONDAY, SEPTEMBER 21, 2015	
Registration	8:00 a.m 5:00 p.m.
So You Want to Be A General Manager?*	8:00 a.m 3:45 p.m.
SDLF: Special District Administrator (SDA) Exam	9:00 - 11:00 a.m.
Building Confidence in Public Speaking*	9:00 a.m 3:00 p.m.
Special District Leadership Academy Module 1: Governance Foundations*	9:00 a.m 3:00 p.m.
Communication Strategies for Board Members and General Managers*	12:00 - 3:00 p.m.
CSDA Annual GolfTournament*	10:00 a.m 3:00 p.m.
Elk Horn Slough Safari ™ and Moss Landing Harbor District Tours*	10:00 a.m 3:00 p.m.
Pure Water Monterey Tour*	12:00 - 3:00 p.m.
District NetWorks Meetings	4:00 - 5:00 p.m.
President's Reception with the Exhibitors	5:30 - 7:30 p.m.
TUESDAY, SEPTEMBER 22, 2015	
Registration	7:30 a.m 5:00 p.m.
- xhibitor Showcase Open	7:30 a.m 6:00 p.m.
Continental Breakfast with the Exhibitors	7:30 - 8:45 a.m.
Opening Keynote Presentation: Peter Sheahan - FLIP! Creative Strategies for Turning Challenges into Opportunity and Change into Advantage	9:00 - 10:45 a.m.
Breakout Session Options	11:00 a.m 12:00 p.m.
unch with the Exhibitors	12:00 - 1:45 p.m.
Breakout Session Options	2:00 - 3:15 p.m.
Breakout Session Options	3:30 - 4:30 p.m.
1ix and Mingle in the Exhibit Hall + Grand Prize Drawing	4:30 - 6:00 p.m.
xhibit Hall Closes	6:00 p.m.
VEDNESDAY, SEPTEMBER 23, 2015	
Registration	All day
DRMA sponsored full plated breakfast	8:15 - 9:00 a.m.
DRMA General Session, Safety Awards and Keynote Presentation: Michael Bazzell - Hiding from the Internet	9:00 - 10:45 a.m.
SDA Finance Corporation Board Meeting	11:00 a.m 12:15 p.m.
reakout Session Options	11:00 a.m 12:15 p.m.
SDA Annual Awards Luncheon	12:30 - 2:00 p.m.
reakout Session Options	2:15 - 3:30 p.m.
reakout Session Options	3:45 - 4:45 p.m.
DLF Taste of the City Event: BBQ, Blues and Brews	
HURSDAY, SEPTEMBER 24, 2015	6:00 - 8:00 p.m.
	6:00 - 8:00 p.m.
egistration	6:00 - 8:00 p.m. 8:00 a.m 12:00 p.m.
reakout Session Options	

3-1

Intentionally Left Blank

Intentionally Left Blank

AGENDA ANNUAL FINANCING CORPORATION MEETING

THREE VALLEYS MUNICIPAL WATER DISTRICT 1021 EAST MIRAMAR AVENUE, CLAREMONT, CALIFORNIA

Wednesday, June 17, 2015 at 8:00 A.M.

As a matter of proper business decorum, the board of directors respectfully requests that all cell phones be turned off or placed on vibrate. Also, to prevent any potential distraction to the proceeding, we request that side conversations be taken outside the meeting room.

1.	Call to Order	Kuhn
2.	Pledge of Allegiance	Kuhn
3.	Roll Call	
	Bob Kuhn, President, Division IV	
	David De Jesus, Vice President, Division II	
	☐ Brian Bowcock, Secretary, Division III	Executive
	☐ Joe Ruzicka, Treasurer, Division V	Assistant
	☐ Dan Horan, Director, Division VII	
	Carlos Goytia, Director, Division I	
	Fred Lantz, Director, Division VI	e e
4.	Additions To Agenda (Government Code Section 54954.2(b)(2)	Kuhn
	Upon a determination by a two-thirds vote of the members of the board present at the meeting, or, if less than two-thirds of the members are present, a unanimous vote of those members present, that there is a need to take immediate action, and that the need for action came to the attention of the district subsequent to the agenda being posted. The board shall call for public comment prior to voting to add any item to the agenda after posting.	
5.	Reorder Agenda	Kuhn
8		

6.	Public Comment (Government Code Section 54954.3)						
	Opportunity for members of the public to directly address public interest that is within the subject matter jurisdiction of public may also address the board on items being consider district requests that all public speakers complete a speaker c executive assistant.						
	Please limit remarks to five minutes or les	S.					
7.	Receive, approve and file minutes – June 18, 2014 [enc]	Motion # 15-06-51	Tab 1				
	The board will receive, approve and file the minutes from the 2014 annual financing corporation meeting held on June 18, 2014.	Moved Second					
	Staff recommendation: Approve as submitted	·					
8.	Election of TVMWD Financing Corporation Officers FY 2015-16 [enc]	Motion # 15-06-52 Moved	Tab 2				
	In accordance with Section 4.2 of the bylaws of the TVMWD Financing Corporation, during its annual meeting the board will elect the officers for the corporation to serve for the next fiscal year commencing July 1, 2015 through June 30, 2016. Section 4.2 of the bylaws cites that the officers of the corporation shall be the then existing officers of the district.	Second					
	Staff recommendation: Approve as submitted						
9.	Future Agenda Items	Kuhn					
10.	Adjournment		Kuhn				
	The TVMWD Financing Corporation will be adjourned to its scheduled for Wednesday, June 15, 2016 at 8:00 a.m.						

American Disabilities Act Compliance Statement

Government Code Section 54954.2(a)



Any request for disability-related modifications or accommodations (including auxiliary aids or services) that is sought in order to participate in the above agendized public meeting should be directed to the District's Executive Assistant at (909) 621-5568 at least 24 hours prior to meeting.

Agenda items received after posting

Government Code Section 54957.5

Materials related to an item on this agenda submitted after distribution of the agenda packet are available for public review at the District Office located at, 1021 East Miramar Avenue, Claremont, CA. The materials will also be posted on the district's website at www.threevalleys.com.

The Three Valleys MWD board meeting packets and agendas are available for review on the district's website at www.threevalleys.com. The website is updated on Sunday preceding any regularly scheduled board meeting.



Action Line

Regular Board Meeting June 17, 2015

FOR ADDITIONAL INFORMATION: 909-621-5568

BOARD MEMBERS

CARLOS GOYTIA DIVISION I

DAVID D. DE JESUS DIVISION II

BRIAN BOWCOCK DIVISION III

BOB G. KUHN DIVISION IV

JOSEPH T. RUZICKA DIVISION V

JOHN W. "FRED" LANTZ DIVISION VI

DAN HORAN

THREE VALLEYS MWD

1021 E. Miramar Avenue Claremont, CA 91711 909-621-5568 — Phone

909-625-5470 — Fax

www.threevalleys.com

Board Meetings are scheduled the first and third Wednesday of each month at 8:00 a.m. **Presentation:** Mr. Scott Slater provided an update on the Cadiz Valley Water Conservation Recovery and Storage Project.

Hearing: A public hearing to consider any testimony prior to adopting the FY 2015-16 Standby Charge was held.

Approved: *Motion No. 15-06-5051* adopting Resolution No. 15-06-758 to Fix, Adjust, Levy and Collect a Water Standby Charge for FY 2015-16. The FY 2015-16 standby charge is \$23.09 per equivalent dwelling unit. **Motion was approved unanimously by a 7-0 vote.**

Approved: Motion No. 15-06-5052 approving the consent calendar items A-C as follows: (A) Receive, approve, and file May 2015 board minutes for May 13, 2015 Special Board Meeting and May 20, 2015 Regular Board Meeting; (B) Receive, approve, and file May 2015 financial reports: Change in Cash and Cash Equivalents Report, Consolidated Listing of Investment Portfolio, YTD District Budget Monthly Status Report, and Warrant Summary (Disbursements); (C) Approve Modified Board Summer Meeting Schedule. Motion was approved unanimously by a 7-0 vote.

Approved: *Motion No. 15-06-5053* to approve Directors' Expense Reports for May 2015. **Motion was approved unanimously by a 7-0 vote.**

Approved: *Motion No. 15-06-5054* approving the district's Computer Tablet Device policy. **Motion was approved unanimously by a 7-0 vote.**

This summary may not include all agenda items and should not be construed as minutes of the meeting.

TVMWD is a water resources management agency that covers approximately 133 square miles and is governed by an elected Board of seven officials. The present population is about 525,000. Since its formation, the Three Valleys Municipal Water District has installed some 37,000 feet of pipeline and delivered more than 175 billion gallons of water.



Action Line June 17, 2015 ~ Page 2 ~

Approved: *Motion No. 15-06-5055* awarding Professional Services Agreement for Development and Preparation of 2015 Urban Water Management Plan to West Yost & Associates at a cost not-to-exceed \$67,100. **Motion was approved by a 5-2 vote (Aye votes: De Jesus, Goytia, Horan, Kuhn, and Ruzicka; No votes: Bowcock and Lantz).**

Approved: *Motion No. 15-06-5056* approving the district's salary schedule effective July 1, 2015 pursuant to CalPERS regulations. **Motion was approved unanimously by a 7-0 vote.**

Approved: *Motion No. 15-06-5057* approving the district's Gift Acceptance Policy. **Motion was approved unanimously by a 7-0 vote.**

Approved: *Motion No. 15-06-5058* adopting Resolution No. 15-06-759 TVMWD Distribution of Complimentary Tickets Policy. **Motion was approved unanimously by a 7-0 vote.**

NEXT MEETING:

Wednesday, July 1 2015 @ 8:00 am — Regular Board Meeting

Wednesday, July 15, 2015 — Regular Board Meeting — CANCELLED

Wednesday, August 5, 2015 — Regular Board Meeting — CANCELLED